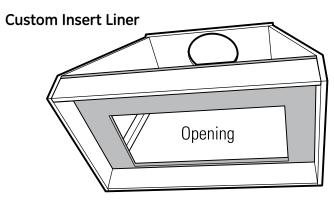
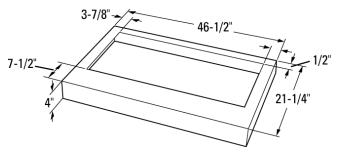
ZVC48LSS GE Monogram® 48" Custom Hood Insert



The custom canopy must be sized to fit the insert sleeve. Construct the canopy with an opening that is: 38-3/4"W x 13-3/16"D

The opening must be constructed of 3/4" thick material to allow the sleeve locking clips to engage.

The Supplied Liner

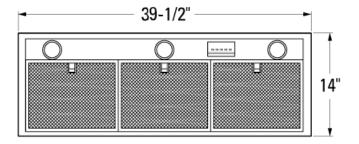


A stainless steel liner is shipped with each hood insert. This non-combustible liner protects the underside of the canopy. **Custom Liner**

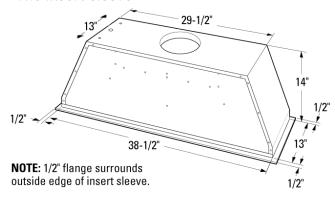
If you are not using the supplied liner, you may construct a custom non-combustible liner. Use the supplied liner as a template. The opening must be 38-3/4"W \times 13-3/16"D. 3/4" thick material must surround the opening to allow the sleeve locking clips to engage. The insert sleeve inside the cabinet should be positioned 1/2" from the rear wall so that the center of the 8" duct is 5-1/2" from the rear wall.

For answers to your Monogram, $^{\circ}$ GE Profile $^{\sim}$ or GE $^{\circ}$ appliance questions, visit our website at ge.com or call GE Answer Center $^{\circ}$ service, 800.626.2000.

Dimensions and Specifications (in inches) Outside Dimensions

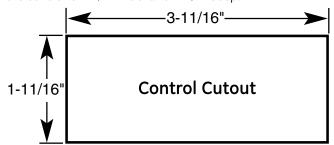


The Insert Sleeve



Remote Location for the Control

The control may be removed from the hood and installed into a wall or countertop. A 30-ft length of wire is supplied to accommodate most installations. A blanking plate covers the opening when the controls are removed. The overall size of the control is 4-1/4" wide and 2-1/4" deep.



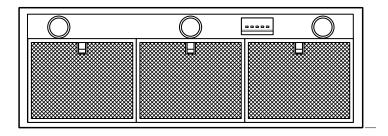
We recommend that the cutout in granite or other hard surfaces be made before the countertop is installed.



ZVC48LSS GE Monogram® 48" Custom Hood Insert

Features and Benefits

- Patented Installation Process Makes the insert ideally suited to a wide variety of custom hood applications; with easy and secure connection to the ventilation duct
- Dual-Blower Ventilation with 1200 CFM and 4
 Fan Speeds Provides the power necessary
 to capture the smoke and fumes produced by
 high-performance cooking equipment
- Control with ADA Compliant Remote-Mount Option - Can be removed and relocated to a more convenient location, such as a wall or countertop
- Blower, Liner and Filters Included No additional components or accessory kits required
- Three Halogen Lights Provide four levels of illumination over the cooking surface
- Three Stainless Steel Mesh Filters Trap airborne grease particles and can be easily removed for safe cleaning in your dishwasher
- Model ZVC48LSS 48" Wide Stainless Steel Hood Insert



Free Manuals Download Website

http://myh66.com

http://usermanuals.us

http://www.somanuals.com

http://www.4manuals.cc

http://www.manual-lib.com

http://www.404manual.com

http://www.luxmanual.com

http://aubethermostatmanual.com

Golf course search by state

http://golfingnear.com

Email search by domain

http://emailbydomain.com

Auto manuals search

http://auto.somanuals.com

TV manuals search

http://tv.somanuals.com