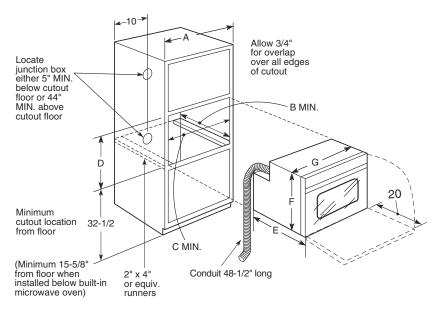


GE Appliances

JKP25SH – GE[®] 27" Built-In Single Oven

27" Built-In Single Oven Dimensions (in inches)



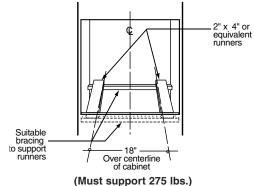
Note: These ovens are *not* approved for stackable or side-by-side installations.

Note: These ovens can be installed side-by-side with no less than 30" distance between center-to-center of each oven.

Note: Cabinets installed adjacent to wall ovens must have an adhesion spec of at least a 194°F temperature rating.

Note: For 27" built-in single ovens, if marks, blemishes or the cutout opening is visible above the installed oven, it may be necessary to add wood shims under the runners and front trim until the marks or openings are covered.

Electric wall ovens are not approved for installation with a plug and receptacle. They must be hard wired in accordance with installation instructions.



KW Rating		
240V	3.4	
208V	2.6	
Breaker Size		
240V	20 Amps	
208V	20 Amps	

Cabinet		27"
A – Cabinet Width Required		27" min.
B – Minimum Cabinet Depth		23-5/8"
C – Opening Width		25" min 25-1/4 max.
D – Opening Height		27-5/8" min 28-1/8 max.
Oven		
E – Overall Depth		23-5/8"
	w/o trim	28-1/4"
F – Overall Height	with trim	29"
G – Overall Width		26-5/8"

Installation Information: Before installing, consult installation instructions packed with product for current dimensional data.



For answers to your Monogram,[®] GE Profile[™] or GE[®] appliance questions, visit our website at GEAppliances.com or call GE Answer Center[®] service, 800.626.2000.

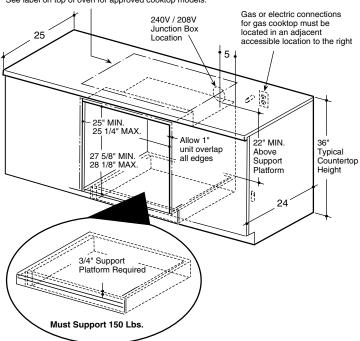


GE Appliances

JKP25SH – GE[®] 27" Built-In Single Oven

Undercounter Installation Dimensions (in inches)

Gas or electric cooktops may be installed over this oven. See cooktop installation instructions for cutout size. See label on top of oven for approved cooktop models.

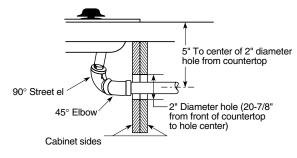


Note: Oven is rated for use only under 30" standard or sealed burner gas and selected 30" CleanDesign and Calrod $^{\textcircled{R}}$ electric cooktops.

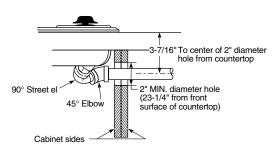
Installation Information: Before installing, consult installation instructions packed with product for current dimensional data.

Electric wall ovens are not approved for installation with a plug and receptacle. They must be hard wired in accordance with installation instructions.

Sealed Burner Gas Cooktop Installation Dimensions (in inches)



Standard Burner Gas Cooktop Installation Dimensions (in inches)



Note: Cabinets installed adjacent to wall ovens must have an adhesion spec of at least a 194°F temperature rating.





For answers to your Monogram, $^{\textcircled{\tiny{\$}}}$ GE Profile $^{\textcircled{\tiny{\texttt{TM}}}}$ or $\text{GE}^{\textcircled{\tiny{\$}}}$ appliance questions, visit our website at GEAppliances.com or call



GE Appliances

$JKP25SH-GE^{\textcircled{R}}$ 27" Built-In Single Oven



Features and Benefits

- Self-clean oven Conveniently cleans oven cavity without the need for scrubbing.
- Extra-large oven capacity Provides a large oven interior ideal for cooking more items at once.
- Electorinc oven controls One-touch electronic pads are easy-to-use and allow for simple oven operation.
- TrueTemp[™] system Delivers even heat distribution and maximum oven control.
- Blg ClearViewTM window An extra large clear window makes monitoring the progress of the food easy.
- Interior oven light Supplies light to make viewing progress of cooking easy and convenient.
- Dual element bake Alternates the upper broiling element and the lower baking elements for even heating and optimal baking results.
- Model JKP25SHSS Stainless steel

Free Manuals Download Website

http://myh66.com

http://usermanuals.us

http://www.somanuals.com

http://www.4manuals.cc

http://www.manual-lib.com

http://www.404manual.com

http://www.luxmanual.com

http://aubethermostatmanual.com

Golf course search by state

http://golfingnear.com

Email search by domain

http://emailbydomain.com

Auto manuals search

http://auto.somanuals.com

TV manuals search

http://tv.somanuals.com