JKP30DP GE® 27" Built-In Single Wall Oven

Dimensions and Installation Information (in inches)

KW Rating		
240V	3.4	
208V	2.6	
Breaker Size		
240V	20 Amps	
208V	20 Amps	

Note: These ovens are not approved for stackable or side-by-side installations.

Note: Cabinets installed adjacent to wall ovens must have an adhesion spec of at least a 194°F temperature rating.

Note: For 27" built-in single ovens, if marks, blemishes or the cutout opening is visible above the installed oven, it may be necessary to add wood shims under the runners and front trim until the marks or openings are covered.

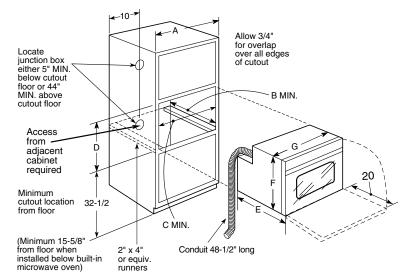
Note: Door handle protrudes 3" from door face. Cabinets and drawers on adjacent 45° and 90° walls should be placed to avoid interference with the handle.

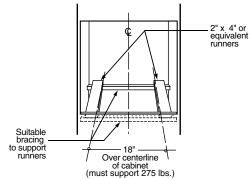
Electric wall ovens are not approved for installation with a plug and receptacle. They must be hard wired in accordance with installation instructions.

Installation Information: Before installing, consult installation instructions packed with product for current dimensional data.

For answers to your Monogram,® GE Profile™ or GE® appliance questions, visit our website at ge.com or call GE Answer Center® service, 800 626 2000.







Cabinet	27"
A – Cabinet width required	27" min.
B – Minimum cabinet depth	23-5/8"
C – Opening width	25" min 25-1/4" max
D – Opening height	27-5/8" min 28-1/8" max.
Oven	
E – Overall depth*	23-5/8"
F - Overall height with trim	29-7/8" - 30-3/4"
Overall height without trim	29"
G – Overall width	26-5/8"
4 Page 14 1 1 1 1 1 1 1 1 1 1	

^{*}Depth including door handle is approximately 26-7/10" min. to 26-8/10" max.



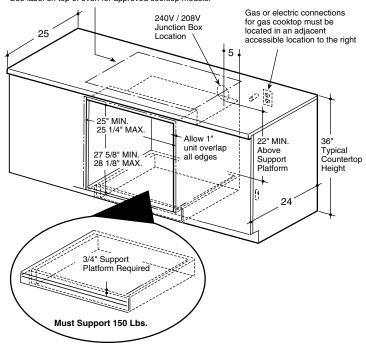
All GE ranges are equipped with an Anti-Tip device. The installation of this device is an important, required step in the installation of the range.



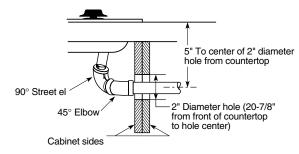
JKP30DP GE® 27" Built-In Single Wall Oven

Undercounter Installation Dimensions

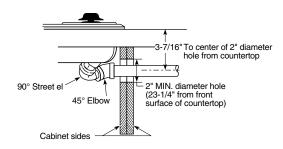
Gas or electric cooktops may be installed over this oven. See cooktop installation instructions for cutout size. See label on top of oven for approved cooktop models.



Sealed Burner Gas Cooktop Installation Dimensions



Standard Burner Gas Cooktop Installation Dimensions



Note: Cabinets installed adjacent to wall ovens must have an adhesion spec of at least a 194°F temperature rating.

Note: Oven is rated for use only under 30" standard or sealed burner gas and selected 30" CleanDesign and Calrod® electric cooktops.

Installation Information: Before installing, consult installation instructions packed with product for current dimensional data.

Electric wall ovens are not approved for installation with a plug and receptacle. They must be hard wired in accordance with installation instructions.

For answers to your Monogram,® GE Profile™ or GE® appliance questions, visit our website at ge.com or call GE Answer Center® service, 800.626.2000.







JKP30DP

GE® 27" Built-In Single Wall Oven

Features and Benefits

- Self-clean Oven Self-clean allows you to spare yourself from the trouble and effort it takes to scrub the oven interior. The oven does all the work!
- Extra-large Oven Capacity Enough room to cook an entire meal at once
- Electronic Oven Controls Electronic pads on the control panel are easy to operate with just a touch
- TrueTemp[™] Oven System Provides even heat distribution and precise oven control
- Hidden Bake Oven Interior Conceals the lower oven bake element to eliminate hard-toreach areas that collect food and spills for easy cleaning
- Interior Oven Light Bright interior light helps you check on the progress of your cooking
- Eight-pass Bake Element Interior heating element loops eight times to distribute heat quickly and evenly for optimal baking results
- Six-Pass Broil Element Provides a more even coverage of the food
- Heavy-duty Oven Racks Tough, durable racks include 50% thicker crossbars for extra strength
- Certified Sabbath Mode Convenient mode keeps the oven warm in accordance within the restrictions of the kosher kitchen
- Model JKP30DPBB Black on black
- Model JKP30DPCC Bisque on bisque
- Model JKP30DPWW White on white

For answers to your Monogram,® GE Profile™ or GE® appliance questions, visit our website at ge.com or call GE Answer Center® service, 800.626.2000.









Free Manuals Download Website

http://myh66.com

http://usermanuals.us

http://www.somanuals.com

http://www.4manuals.cc

http://www.manual-lib.com

http://www.404manual.com

http://www.luxmanual.com

http://aubethermostatmanual.com

Golf course search by state

http://golfingnear.com

Email search by domain

http://emailbydomain.com

Auto manuals search

http://auto.somanuals.com

TV manuals search

http://tv.somanuals.com