JKP35SM GE® 27" Built-In Double Wall Oven

Dimensions and Installation Information (in inches)

KW Rating		
240V	6.8	
208V	5.1	
Breaker Size		
240V	30 Amps	
208V	30 Amps	

Note: Cabinets installed adjacent to wall ovens must have an adhesion spec of at least a 194°F temperature rating. For 27" built-in single ovens, if marks, blemishes or the cutout opening is visible above the installed oven, it may be necessary to add wood shims under the runners and front trim until the marks or openings are covered.

Note: Door handle protrudes 3" from door face. Cabinets and drawers on adjacent 45° and 90° walls should be placed to avoid interference with the handle

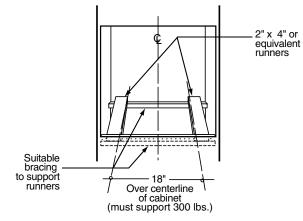
Electric wall ovens are not approved for installation with a plug and receptacle.

They must be hard wired in accordance with installation instructions.

Installation Information: Before installing, consult installation instructions packed with product for current dimensional data.

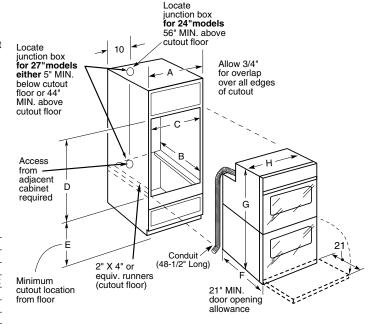
For answers to your Monogram,® GE Profile™ or GE® appliance questions, visit our website at ge.com or call GE Answer Center® service, 800,626,2000.

imagination at work



Cabinet	27"	
A – Cabinet width required	27" min.	
B – Minimum cabinet depth	23-5/8"	
C – Opening width	25" min 25-1/4" max	
D – Opening height	50-1/8" max	
E – Recommended minimum cutout location from floor	13-1/4"	
Oven		
F – Overall depth*	23-5/8"	
G – Overall height with trim	51-7/8" - 52-3/4"	
Overall height without trim	51"	
H – Overall width	26-5/8"	
*Donth including door handle is approximately 26 7/10" min to 26 9/10" may		

^{*}Depth including door handle is approximately 26-7/10" min. to 26-8/10" max.







All GE ranges are equipped with an Anti-Tip device. The installation of this device is an important, required step in the installation of the range.

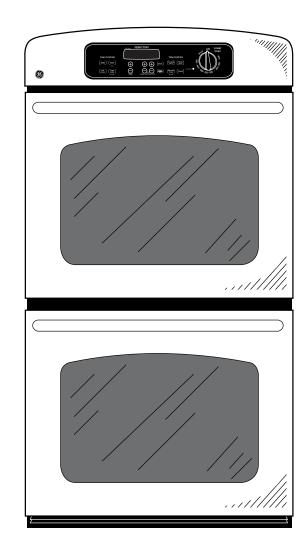


JKP35SM

GF® 27" Built-In Double Wall Oven

Features and Benefits

- Self Clean Oven (upper oven only) Conveniently cleans the upper oven cavity without need of scrubbing
- Extra-Large Oven Capacity Provides a large oven interior ideal for cooking more items at once
- Electronic Oven Controls One-touch electronic pads are easy-to-use and allow for simple oven operation
- TrueTemp™ System Delivers even heat distribution and maximum oven control
- Interior Oven Light Supplies light to make viewing the progress of cooking easy and convenient
- Eight-Pass Bake Element A powerful, continuous heating element loops throughout the oven, delivering evenly cooked foods
- Six-Pass Broil Element Provides a more even coverage of the food on the broiler pan
- Hidden Bake Oven Interior Hides previously exposed bottom element to deliver a clean interior appearance
- Two Oven Racks Feature a durable construction to help accommodate any size or type of cookware
- Heavy-Duty Oven Racks Provides extra support
- Model JKP35SMSS Stainless steel





Free Manuals Download Website

http://myh66.com

http://usermanuals.us

http://www.somanuals.com

http://www.4manuals.cc

http://www.manual-lib.com

http://www.404manual.com

http://www.luxmanual.com

http://aubethermostatmanual.com

Golf course search by state

http://golfingnear.com

Email search by domain

http://emailbydomain.com

Auto manuals search

http://auto.somanuals.com

TV manuals search

http://tv.somanuals.com