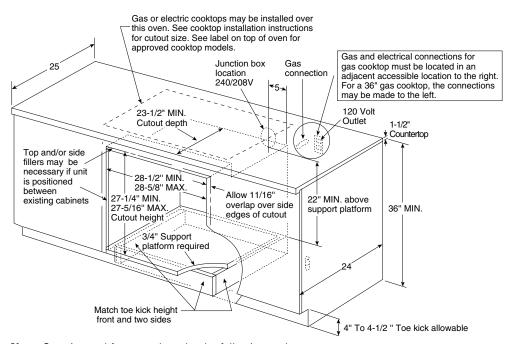


### JTP17SCSS - GE Profile™ 30" Single Wall Oven

#### **Undercounter Installation (in inches)**



**Note:** Oven is rated for use only under the following cooktops:

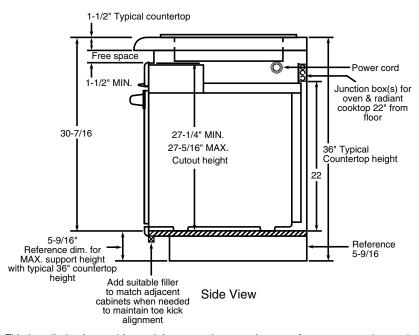
- GE 30" and 36" electric coil and CleanDesign cooktops (Excluding Induction)
- GE 30" and 36" gas standard and sealed burner cooktops

**Note:** Gas or electric cooktops may be installed over this oven. See cooktop installation instructions for cutout size. See label on back of oven for approved cooktop models.

**Installation Information:** Before installing, consult installation instructions [Pub. No. 31-10125] packed with product for current dimensional data and for alternate installation options.

#### **Specification Revised 11/00**

# Optional Custom Installation for 30" CleanDesign (Excluding Induction) or Sealed Burner Gas Cooktop (in inches)



This installation is to achieve minimum gap between bottom of countertop and control panel.

**Note:** For this installation, the bottom trim **will not** be flush with a typical 4" toe kick.

**Note:** Cabinets installed adjacent to wall ovens must have an adhesion spec of at least 194°

For answers to your Monogram,®

GE Profile Performance Series,™

GE Profile™ or GE appliance questions, call

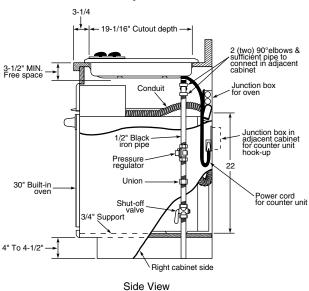
GE Answer Center® service, 800.626.2000.



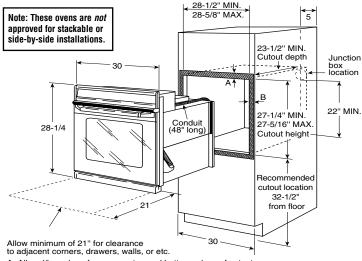


### JTP17SCSS - GE Profile™ 30" Single Wall Oven

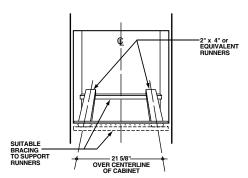
# Optional Undercounter Installation with 36" Gas Cooktop (in inches)



## Single Oven Wall-Mount or Cabinet Installation Dimensions (in inches)



A=Allow 1" overlap of oven over top and bottom edges of cutout. B=Allow 11/16"-3/4" for overlap of oven over side edges of cutout.



Most 30" Wall Cabinets can be used with this unit.

**Specification Revised 11/00** 

KW Rating	
240V	3.6
208V	2.7
Breaker Size	
20 Amps <sup>†</sup>	

†Note: Check local codes for required breaker size

**Note:** Oven is rated for use only under the following cooktops:

- GE 30" and 36" electric coil and CleanDesign cooktops (Excluding Induction)
- GE 30" and 36" gas standard and sealed burner cooktops

**Note:** Gas or electric cooktops may be installed over this oven. See cooktop installation instructions for cutout size. See label on back of oven for approved cooktop models.


**Installation Information:** Before installing, consult installation instructions [Pub. No. 31-10125] packed with product for current dimensional data and for alternate installation options.

For answers to your Monogram,®
GE Profile Performance Series,™
GE Profile™ or GE appliance questions, call
GE Answer Center® service, 800.626.2000.





### JTP17SCSS - GE Profile™ 30" Single Wall Oven



#### **Features and Benefits**

- TrueTemp™ System
- Extra Large Capacity Self-Clean Oven with Delay Clean Option
- SmartSet Flectronic Oven Controls
- Electronic Clock and Kitchen Timer
- Variable Broil / Six-Pass Broil Element
- Extra-Large Broiler Pan with Grid
- 2 Oven Racks / 6 Embossed Rack Positions
- Up-Front Oven Light
- Frameless Glass Oven Door with Big-View Window
- Sure Grip Designer-Style Handle
- 30" Oven Cabinet Width Required
- Undercounter Installation Option
- Model JTP17SCSS Stainless Steel

Free Manuals Download Website

http://myh66.com

http://usermanuals.us

http://www.somanuals.com

http://www.4manuals.cc

http://www.manual-lib.com

http://www.404manual.com

http://www.luxmanual.com

http://aubethermostatmanual.com

Golf course search by state

http://golfingnear.com

Email search by domain

http://emailbydomain.com

Auto manuals search

http://auto.somanuals.com

TV manuals search

http://tv.somanuals.com