PT960SM

GE Profile™ 30" Built-In Double Convection Wall Oven

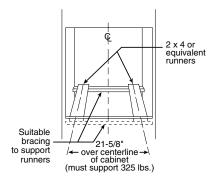
Dimensions and Installation Information

KW Rating		
240V	9.0	
208V	6.8	
Breaker Size		
240V	40 Amps	
208V	40 Amps	

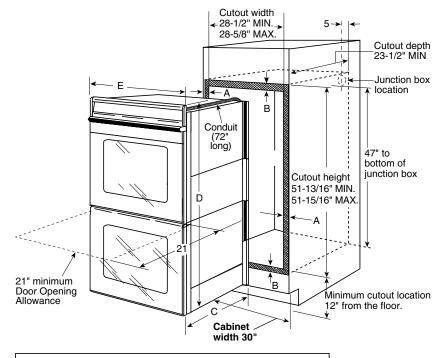
Note: Cabinets installed adjacent to wall ovens must have an adhesion spec of at least a 194°F temperature rating. Electric wall ovens are not approved for installation with a plug and receptacle. They must be hard wired in accordance with installation instructions

Door handle protrudes 3" from door face. Cabinets and drawers on adjacent 45° and 90° walls should be placed to avoid interference with the handle.

Installation Information: Before installing, consult installation instructions packed with product for current dimensional data.



Cabinet	30"
A – Overlap of oven over side of edges of cutout	11/16"-3/4"
B - Overlap of oven at top and bottom of cutout	1"
Oven	
C – Overall depth*	23-1/2"
D – Overall height with trim	53-3/8"
Overall height without trim	52-7/8"
E -Overall width	29-3/4"
*Depth including door handle is approximately 26-6/ 26-9/10" max.	



MOST 30" WALL CABINETS CAN BE USED WITH THIS UNIT. THE OPENING BETWEEN THE INSIDE WALLS MUST BE AT LEAST 28-1/2" WIDE

For answers to your Monogram,® GE Profile™ or GE® appliance questions, visit our website at ge.com or call GE Answer Center® service, 800.626.2000.








PT960SM

GE Profile™ 30" Built-In Double Convection Wall Oven

Features and Benefits

- Glass Touch LCD Controls Combine a smooth, easy-to-clean glass design with large, easy-to-read graphics to facilitate easier usage
- PreciseAir[™] Convection System Delivers even air and heat circulation for superior baking and roasting results
- Flat Back Convection Features a more streamline convection fan that better accommodates baking and roasting pans
- Convection Bake Provides ideal airflow throughout the oven cavity, ensuring better baking results
- Convection Roast Provides even cooking and consistent results, roasting meats faster than a traditional oven
- Hidden Bake Oven Interior Hides previously exposed bottom element to deliver a clean interior appearance
- Self Clean Oven Conveniently cleans the oven cavity without need of scrubbing
- Improved Lighting Positions lamps diagonally across the top of the oven to promote better viewing
- Self-Clean Heavy-Duty Oven Racks Double coated porcelain-enameled racks no longer require hand cleaning
- Extra-Large Oven Capacity Provides a large oven interior ideal for cooking more items at once
- Model PT960SMSS Stainless steel





Free Manuals Download Website

http://myh66.com

http://usermanuals.us

http://www.somanuals.com

http://www.4manuals.cc

http://www.manual-lib.com

http://www.404manual.com

http://www.luxmanual.com

http://aubethermostatmanual.com

Golf course search by state

http://golfingnear.com

Email search by domain

http://emailbydomain.com

Auto manuals search

http://auto.somanuals.com

TV manuals search

http://tv.somanuals.com