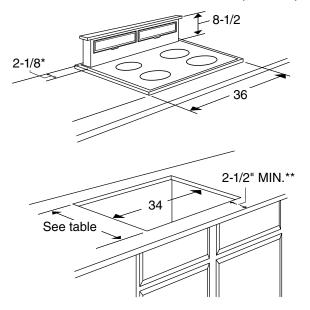
## PVB98SN

# GE Profile™ 36" Telescopic Downdraft System

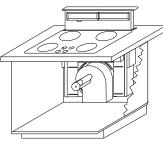
#### Dimensions and Installation Information (in inches)



**Venting Options (in inches)** 







In Cabinet Discharge (Left)

models and 36" and 30" induction models.

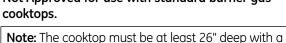
Not Approved for use with standard burner gas

recommended to be installed with cooktops that are

**Note:** Telescopic downdraft vents are not

Approved for use with the following GE Profile Performance™, GE Profile™, and GE cooktops–36" and 30" electric models, 36" and 30" gas sealed burner

flush mounted.



flat surface area of 23-1/2" or more, front to back. In addition, other clearances to the front edge of the countertop must be considered.

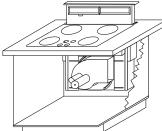
**Note:** Dimensions shown are for reference only. Before cutting out countertop, refer to instructions packed with **downdraft and cooktop**.

Note: Installation on cabinets/countertops against the wall will not be possible in most applications. Against the wall installations are limited to dimension requirements. Refer to installation instructions packed with product for further details.

**JXBC67 Outdoor Cover.** Optional accessory may be ordered for installation of motor and blower assembly on outside wall

**JXRB67 Indoor Remote Accessory.** Optional accessory may be ordered for installation of motor and blower assembly in an indoor remote location.

In Cabinet Discharge (Right)



For answers to your Monogram,® GE Profile™ or GE® appliance questions, visit our website at ge.com or call GE Answer Center® service, 800,626,2000.





## PVB98SN

# GE Profile™ 36" Telescopic Downdraft System

### **Venting Duct Information**

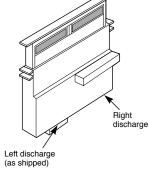
Duct Pieces		Equivalent Length*	Duct Pieces	Equivalent Length*
	6" Round Straight	1 ft. (per foot length)	3-1/4" x 10" to 6" Round Transition	·
	3-1/4" x 10" Straight	1 ft. (per foot length)	6" Round to 3-1/4 x 10" Transitions 90° Elbow	20 ft.
	6" 90° Elbow	15 ft.	3-1/4" x 10" to 6" Round Transition 90° Elbow	12 ft.
	6" 45° Elbow	9 ft.	6" Round Wall Cap with Damper	21 ft.
	3-1/4" x 10" 90° Elbow	16 ft.	3-1/4" x 10" Wall Cap with Damper	27 ft.
	3-1/4" x 10" 45° Elbow	5 ft.	6" Round Roof Cap	20 ft.
	3-1/4" x 10" 45° Elbow	24 ft.	6" Round Roof Vent	24 ft.
	6" Round to 3-1/4 x 10" Transitions	7 ft.	SHOULD NOT EXCEED 100 EQUIVALENT FT.  *Equivalent length of duct pieces are based on actual test conducted by GE Evaluation Engineering and reflect requirements for good venting performance with a downdraft rated at 500 CFM	

For answers to your Monogram,® GE Profile™ or GE® appliance questions, visit our website at ge.com or call GE Answer Center® service, 800 626 2000



#### Plan the Ductwork

- 1. This downdraft blower system is designed for use with 3-1/4" x 10" ductwork (can be transitioned to 6" round). Two different discharge directions are available with side-to-side adjustment for the accurate alignment of ductwork.
- 2. For best performance: choose the ducting option which allows the shortest length of ductwork and a minimum number of elbows and transitions. Check location of floor joists, wall joists, wall studs, electrical wiring or plumbing for possible interference.



### Steps to Determine Flexible Ducting's Equivalent Length

- 1. Measure the actual amount of offset (Maximum 3" recommended). The effect upon airflow is dependent upon the amount of offset.
- 2. Calculate the equivalent ducting allowances using: (\_\_in. offset) x (14 Ft. per inch)=\_\_Ft. equivalent length.
- **1.** Ensure that the total equivalent length of ducting does not exceed the maximum recommendation of 150 feet.

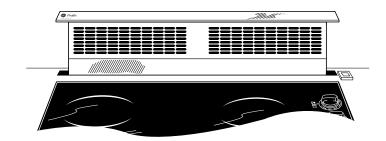


## PVB98SN

# GE Profile™ 36" Telescopic Downdraft System

### **Features and Benefits**

- Telescopic Downdraft Hood Hood raises over cooktop surface and retracts when not in use
- 500 CFM Powerful 500 CFM performance removes smoke and vapors from the cooking area
- Variable Speed Fan Control The powerful variable speed exhaust system effectively pulls smoke and vapors out of the kitchen
- Removable grease filter Durable filters can be removed for easy cleaning and maintenance
- Model PVB98SNSS Stainless steel



For answers to your Monogram,® GE Profile™ or GE® appliance questions, visit our website at ge.com or call GE Answer Center® service, 800,626,2000.



Free Manuals Download Website

http://myh66.com

http://usermanuals.us

http://www.somanuals.com

http://www.4manuals.cc

http://www.manual-lib.com

http://www.404manual.com

http://www.luxmanual.com

http://aubethermostatmanual.com

Golf course search by state

http://golfingnear.com

Email search by domain

http://emailbydomain.com

Auto manuals search

http://auto.somanuals.com

TV manuals search

http://tv.somanuals.com