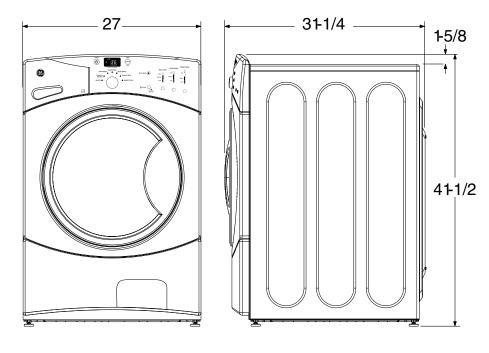
GFWN1100L GE® ENERGY STAR® 4.0 IEC Cu. Ft. King-Size Capacity Frontload Washer with Stainless Steel Basket

Dimensions and Installation Information (in inches)

Installation Information: For complete information, see installation instructions packed with your washer.



Above illustration intended for dimensional reference only. Refer to photography for actual product appearance.

For answers to your Monogram,® GE Profile™ or GE® appliance questions, visit our website at geappliances.com or call GE Answer Center® service, 800.626.2000.





GFWN1100L

GE® ENERGY STAR® 4.0 IEC Cu. Ft. King-Size Capacity Frontload Washer with Stainless Steel Basket

Special Installation Requirements:

Stacked Installation:

• Brackets for stacking dryer over washer are not included with the washer. Order part no. GEFLSTACK or part no. WE25X10018.

Alcove or Closet Installation:

- If your dryer is approved for installation in an alcove or closet, it will be stated on a label on the dryer back.
- The dryer MUST be exhausted to the outside.
- Minimum clearances between dryer cabinet and adjacent walls or other surfaces are: 0" either side, 3" front and rear
- Minimum vertical space from floor to overhead cabinets, ceilings, etc. is 52".
- Closet doors must be louvered or otherwise ventilated and must contain a minimum of 60 sq. in. of open area equally distributed. If this closet contains both a washer and a dryer, doors must contain a minimum of 120 sq. in. of open area equally distributed.
- No other fuel-burning appliance shall be installed in the same closet with a gas dryer.

Bathroom or Bedroom Installation:

- The dryer MUST be exhausted to the outdoors.
- The installation must conform with the local codes, or in the absence of local codes, with the National Fuel Gas Code, ANSI Z223.

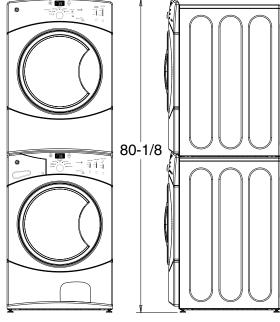
Minimum Clearance other than Alcove or Closet Installations:

• Minimum clearances to combustible surfaces 0" both sides. 3" rear.

For more information on venting kits and accessories, please call 1-800-GE-CARES.

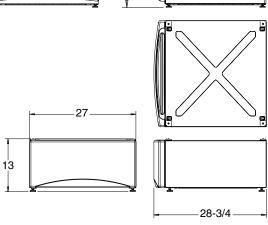
For answers to your Monogram,® GE Profile™ or GE® appliance questions, visit our website at geappliances.com or call GE Answer Center® service, 800.626.2000.

Stacked Dimensions (in inches)



Pedestal Dimensions (in inches) SBSD137HWW - white

This optional 13" pedestal raises the door opening and height of the washer or dryer. Feet on 13" pedestal allow it to adjust to 13-3/8" height.



Above illustrations intended for dimensional reference only. Refer to photography for actual product appearance.





GFWN1100L


GE® ENERGY STAR® 4.0 IEC Cu. Ft. King-Size Capacity Frontload Washer with Stainless Steel Basket

Features and Benefits

- ENERGY STAR® Qualified Meets or exceeds federal guidelines for energy efficiency for year-round energy and money savings
- 4.0 Cu. Ft. IEC King-Size Stainless Steel Basket Handles a king-size comforter or 24 full-size bath towels with ease
- Load-Sensing Adaptive Fill Matches water fill to each load
- 10 Wash Cycles Discover a setting for almost every load, from heavy cottons to casual synthetics
- HydroMotion™ Wash Action Reversing wash action offers great cleaning performance with gentle wash motion
- 1000 RPM Spin Speed Fast speeds remove more water during the spin cycle to minimize drying time
- PerfecTemp™ Temperature Management System Regulates wash water temperatures for proper fabric care
- 3 Wash/Rinse Temperatures A variety of temperatures provide great wash results and longer fabric life
- Rotary Electronic Controls with LED Indicators LED indicators let you know exactly which cycle is in progress
- 5 Wash/Spin Speed Combinations Washer alternates speeds for great clothes care
- Quiet-By-Design[™] Special insulating materials help muffle operating noise
- Speed Wash Provides a quick wash for lightly soiled items that are needed in a hurry
- ADA Compliant
- Model GFWN1100LWW White on white







Modified Energy Factor (MEF)	2.32
Water Factor (WF)	3.75



Free Manuals Download Website

http://myh66.com

http://usermanuals.us

http://www.somanuals.com

http://www.4manuals.cc

http://www.manual-lib.com

http://www.404manual.com

http://www.luxmanual.com

http://aubethermostatmanual.com

Golf course search by state

http://golfingnear.com

Email search by domain

http://emailbydomain.com

Auto manuals search

http://auto.somanuals.com

TV manuals search

http://tv.somanuals.com