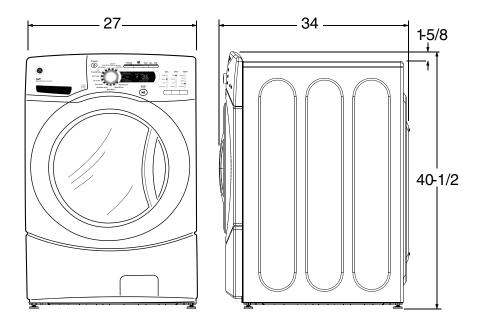
# GFWS3500L/GFWS3505L GE® 4.9 IEC\* cu. ft. stainless steel capacity frontload washer with Steam

Dimensions and Installation Information (in inches)

| Electric Dryer Rating |             |  |
|-----------------------|-------------|--|
| 120V                  | 12.0A, 60Hz |  |

**Installation Information:** For complete information, see installation instructions packed with your washer.



For answers to your Monogram,<sup>®</sup> GE Profile<sup>™</sup> or GE<sup>®</sup> appliance questions, visit our website at ge.com or call GE Answer Center<sup>®</sup> service, 800.626.2000.





# GFWS35001 /GFWS35051 GE® 4.9 IEC\* cu. ft. stainless steel capacity frontload washer with Steam

# **Special Installation Requirements:**

### Stacked Installation:

Kit for stacking dryer over washer is not included with the washer. Order GEFLSTACK.

# Alcove or Closet Installation:

- If your dryer is approved for installation in an alcove or closet, it will be stated on a label on the dryer back.
- The dryer MUST be exhausted to the outside.
- Minimum clearances between dryer cabinet and adjacent walls or other surfaces are: 0" either side. 3" front and rear
- Minimum vertical space from floor to overhead cabinets, ceilings, etc. is 52".
- Closet doors must be louvered or otherwise ventilated and must contain a minimum of 60 sq. in. of open area equally distributed. If this closet contains both a washer and a dryer, doors must contain a minimum of 120 sq. in. of open area equally distributed.
- No other fuel-burning appliance shall be installed in the same closet with a gas dryer.

### Bathroom or Bedroom Installation:

- The dryer MUST be exhausted to the outdoors.
- The installation must conform with the local codes, or in the absence of local codes, with the National Fuel Gas Code, ANSI Z223.

# Minimum Clearance other than Alcove or Closet Installations:

• Minimum clearances to combustible surfaces 0" both sides. 3" rear.

### For more information on venting kits and accessories, please call 1-800-GE-CARES.

For answers to your Monogram,<sup>®</sup> GE Profile<sup>™</sup> or GE® appliance questions, visit our website at ge.com or call GE Answer Center<sup>®</sup> service, 800.626.2000



imagination at work



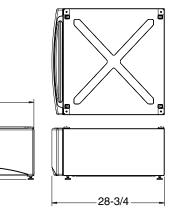


Pedestal Dimensions (in inches)

# SBSD137HMS - metallic silver SBSD137HMV - vermillion red SBSD137HWW - white

This optional 13" pedestal raises the door opening and height of the washer or dryer. Feet on 13" pedestal allow it to adjust to 13-3/8" height.

13





Specification Revised 10/10 360486

# GFWS3500L/GFWS3505L GE® 4.9 IEC\* cu. ft. stainless steel capacity frontload washer with Steam

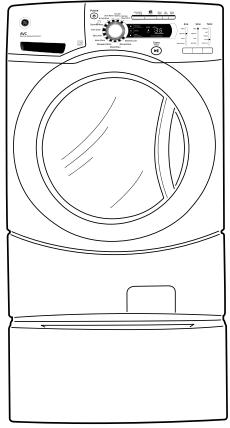
# **Features and Benefits**

- Steam Refresh/Steam Assist Steam Refresh helps reduce wrinkles and odors and rejuvenates fabrics, while Steam Assist penetrates fabrics to dissolve soils and help remove tough stains
- ENERGY STAR® qualified and CEE Tier III rated Meets or exceeds federal guidelines for energy efficiency for year-round energy and money savings
- Adaptive Vibration Control (AVC) Laundry room on the second floor? No problem! AVC adapts and optimizes spin patterns reducing vibration and sound no matter where your laundry room is located
- eWash option Energy-saving option uses a cold water wash on select cycles without sacrificing performance
- HydroHeater<sup>™</sup> with sanitization Internal water heater boosts incoming water temperature to brighten whites while helping eliminate common bacteria
- Stain wash cycle Special cycle is designed to fight tough stains and provide a deep, thorough clean
- Speed Wash Provides a quick wash for lightly soiled items that are needed in a hurry
- Adaptive fill Washer automatically fills with just the right amount of water for the load
- Washable Wool cycle Provides effective cleaning care for washable wool items
- Demand Side Management Capable
- ADA Compliant
- Model GFWS3505LMV Vermillion red
- Model GFWS3505LMS Metallic silver
- Model GFWS3500LWW White





imagination at work



| Modified Energy Factor (MEF) | 2.61 |
|------------------------------|------|
| Water Factor (WF)            | 3.9  |



Free Manuals Download Website <u>http://myh66.com</u> <u>http://usermanuals.us</u> <u>http://www.somanuals.com</u> <u>http://www.4manuals.cc</u> <u>http://www.4manuals.cc</u> <u>http://www.4manuals.cc</u> <u>http://www.4manuals.com</u> <u>http://www.404manual.com</u> <u>http://www.luxmanual.com</u> <u>http://aubethermostatmanual.com</u> Golf course search by state

http://golfingnear.com Email search by domain

http://emailbydomain.com Auto manuals search

http://auto.somanuals.com TV manuals search

http://tv.somanuals.com