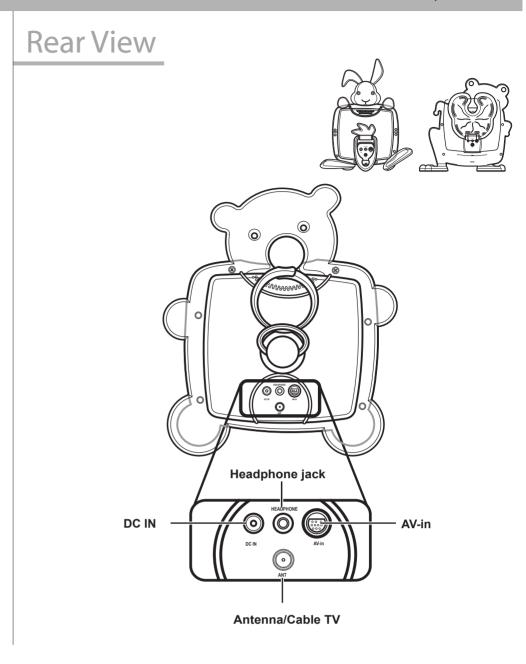
HANNSpree Quick Start Guide

F629-10C1, F633-10C1, F637-10C1 9.6" Liquid Crystal Display TV

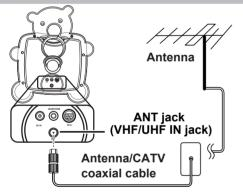
This guide is designed as a reference to help you start using your LCD TV quickly. Please refer to the User's Manual for more detailed installation and safety instructions.

Front View Volume Channel Menu select Power/ Source Power indicator LED power menu vol ▼ ch ▲ source Speaker **Speaker** Remote IR sensor



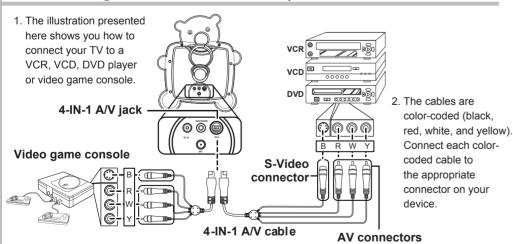
Making Connections

Connecting to Antenna/Cable TV

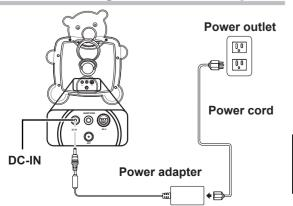


- 1. Connect one end of the VHF/UHF (Antenna) or CATV cable to ANT Jack (VHF/UHF IN jack) on the back of the
- 2. Connect the other end of the VHF/UHF (Antenna) or CATV cable to the Antenna or CATV socket.

Connecting to a VCR, VCD, DVD Player, or Video Game Console



Connecting the Power Adapter



- 1. Connect the power cord to the power adapter as illustrated.
- 2. Plug the power adapter connector into the DC-IN input jack on the rear panel
- 3. Insert the three-pronged plug at the other end of the power cord into a power outlet.

Note

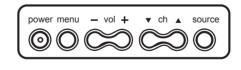
Images are for illustration only and may vary by model or region.


A/V and Channel Setup

Selecting A/V Sources

- 1. Make sure your TV is turned on and a device such as a DVD player is connected.
- 2. Press the SOURCE button on the control panel to select different source signals TV channel number, AV or AVs appear on the screen.

Note: AVs only appears on the screen when S-Video is connected






Auto Channel Setup

Please follow the instructions by using the control panel.

- 1. Press the **MENU** button to enter the OSD menu.
- 2. Use the CH▼ button to select "TV".
- 3. Press the **VOL +** button to enter the TV setting.
- 4. Press the CH ▼ button until the "Auto Program" feature is selected.
- 5. Press the VOL + button to begin "Auto Program".
- 6. Your television will begin automatically memorizing the available channels.

Auto Program



Free Manuals Download Website

http://myh66.com

http://usermanuals.us

http://www.somanuals.com

http://www.4manuals.cc

http://www.manual-lib.com

http://www.404manual.com

http://www.luxmanual.com

http://aubethermostatmanual.com

Golf course search by state

http://golfingnear.com

Email search by domain

http://emailbydomain.com

Auto manuals search

http://auto.somanuals.com

TV manuals search

http://tv.somanuals.com