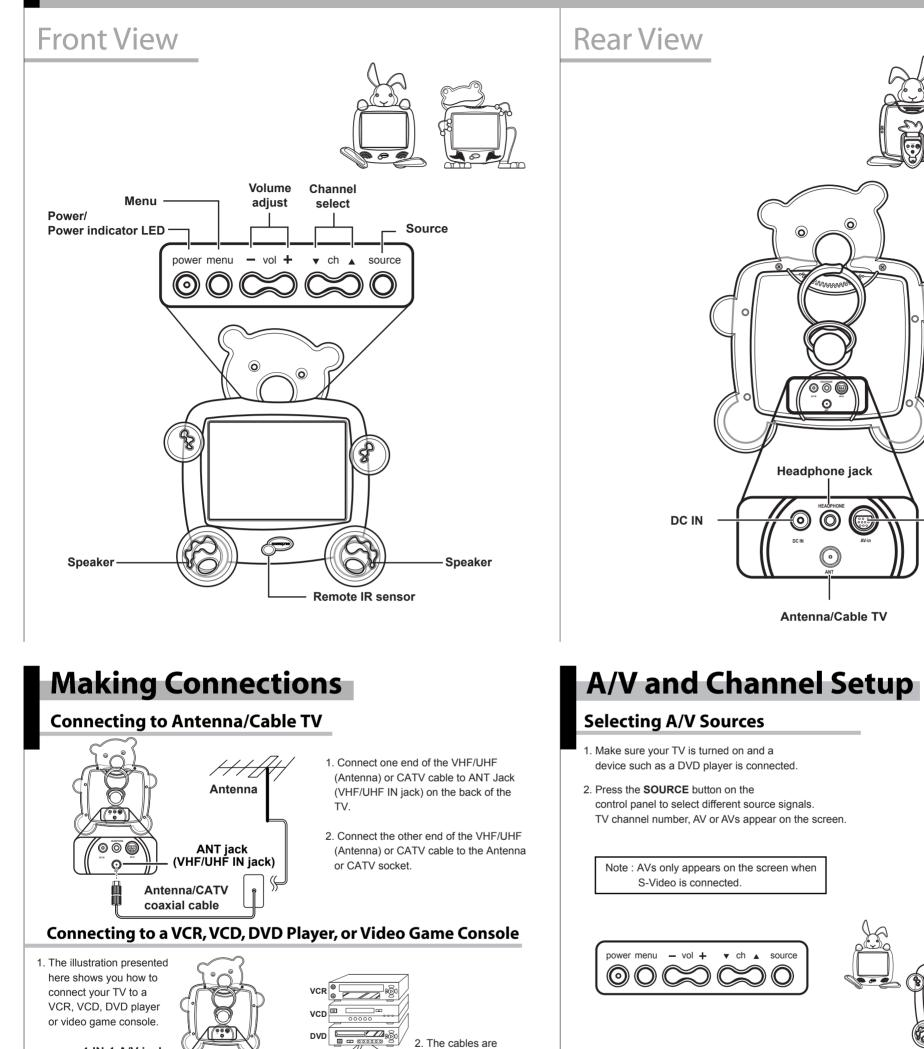
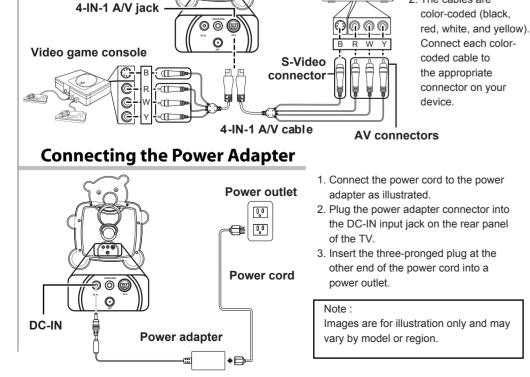
HANNSpree Quick Start Guide

F629-10H1, F633-10H1, F637-10H1 9.6" Liquid Crystal Display TV

This guide is designed as a reference to help you start using your LCD TV quickly. Please refer to the User's Manual for more detailed installation and safety instructions.



Auto Channel Catur



Auto Channel Setup

Please follow the instructions by using the control panel.

1. Press the **MENU** button to enter the OSD menu.

2. Use the CH▼ button to select "TV".

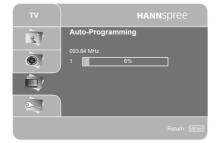
3. Press the VOL + button to enter the TV setting.

4. Press the CH ▼ button until the "Auto Program" feature is selected.

5. Press the VOL + button to begin "Auto Program".

6. Your television will begin automatically memorizing the available channels.

Auto Program



© Copyright 2005, Hannspree, Inc. All rights reserved.

AV-in

Free Manuals Download Website <u>http://myh66.com</u> <u>http://usermanuals.us</u> <u>http://www.somanuals.com</u> <u>http://www.4manuals.cc</u> <u>http://www.4manuals.cc</u> <u>http://www.4manuals.cc</u> <u>http://www.4manuals.com</u> <u>http://www.404manual.com</u> <u>http://www.luxmanual.com</u> <u>http://aubethermostatmanual.com</u> Golf course search by state

http://golfingnear.com Email search by domain

http://emailbydomain.com Auto manuals search

http://auto.somanuals.com TV manuals search

http://tv.somanuals.com