64" Acrylic Shower



Hamilton

ADA / ANSI Roll-In Showers ONE-PIECE DOMED ACRYLIC

701A- NO MODIFICATIONS TO PACKAGES. FOR BUILT TO ORDER UNIT, SELECT BASE UNIT	AND ACCESSORIES.
PKG ONE-ADA/ANSI: A 6436 IBS	List: \$3219
.75" NO RECESS BF THRESHOLD MUDSET	
Handed by SEAT L/R WHITE PREMIUM CAST ACRYLIC	
Factory Installed Accessories (VALVE/SHOWER KIT NOT INCLUDED IN PKG1)	
L-BAR 37" x 33" x 1.5" SMOOTH SS RADIUS	
SEAT 32" X 21" FRAMELESS WHITE HDPE RAD FOLD UP	
ROD 1" OD 20 GAUGE SS GROMMET STYLE	
FOR ADA/ANSI COMPLIANCE WITH SEAT: INSTALLED ACCESSORIES MUST INCLUDE: L-BAR, L-SI	
BALANCING MIXING VALVE, HAND HELD SHOWER WITH SLIDE BAR (BACK WALL, WITH IN REA	
VACUUM BREAKER & 60" HOSE. UNIT & ACCESSORIES INSTALLED PER ADA/ANSI & PRAXIS II	ISTALLATION &
WARRANTY GUIDELINES.	
PKG TWO-ADA/ANSI: A 6436 IB	List: \$2600
.75" NO RÉCESS BF THRESHOLD MUDSET	List: \$2600
.75" NO RÉCESS BF THRESHOLD MUDSET Handed by CENTER DRAIN WHITE PREMIUM CAST ACRYLIC	List: \$2600
.75" NO RÉCESS BF THRESHOLD MUDSET Handed by CENTER DRAIN WHITE PREMIUM CAST ACRYLIC Factory Installed Accessories (VALVE/SHOWER KIT NOT INCLUDED IN PKG2)	List: \$2600
.75" NO RÉCESS BF THRESHOLD MUDSET Handed by CENTER DRAIN WHITE PREMIUM CAST ACRYLIC	List: \$2600

FOR ADA/ANSI COMPLIANCE LESS SEAT: INSTALLED ACCESSORIES MUST INCLUDE: U-BAR. PRESSURE BALANCING

MIXING VALVE, HAND HELD SHOWER WITH SLIDE BAR (SIDE OR BACK WALL), VACUUM BREAKER AND 60" HOSE.				
IINIT AND ACCES	SORIES INSTALLED PER ADA/ANSI & PRAXIS INSTALLATION & WARRANTY G	IIINELINEC		
	ORDER BASE PLUS ACCESSORIES	UIDELINES.		
		11 . 60105		
BASE UNIT 1:		List: \$2185		
	THRESHOLD HEIGHT MUDSET			
Handed b	y CENTER DRAIN OR SEAT L/R			
	d for Standard Accessories			
	PTIONAL ACCESSORIES	List:		
FINISHES		***		
	D FINISH- PREMIUM CAST ACRYLIC: WHITE, BONE, BISCUIT	\$0		
GRAB BARS	OTHER ONLY A SHEET CONTROL OF THE CO	6017		
L-BAR	37" x 33" x 1.5" SMOOTH SS RADIUS	\$216		
L-BAR	37" x 33" x 1.25" SMOOTH WHITE RADIUS	\$335		
U-BAR	33" X 60" X 33" X 1.5" SMOOTH SS RADIUS W/ CENTER FLANGE	\$399		
INSIDE CURIA	IN LINE SEATS (REVISED ADA-ABA 2004)	6747		
SEAT	32" X 21" FRÂMELESS WHITE HDPE RAD FOLD UP	\$747		
SEAT	32" X 21" FRAMELESS WHITE PADDED RAD FOLD UP	\$747		
SEAT	32" X 21" FRAMELESS WOODGRAIN PHENOLIC RAD FOLD UP	\$747		
SEAT	32" X 14.5" WHITE PADDED W/LEGS (BARIACTRIC)	\$1281		
FACTORY MOI		A=/		
MOD	VALVE DRILLING - SPECIFY HOLE SIZE	\$56		
MOD	INSTALL STANDARD SYMMONS VALVE PACKAGE	\$633		
MOD	INSTALL HANS GROHE THERMOSTATIC VALVE PACKAGE (XLT)	\$501		
MOD	INSTALL POWERS VALVE PACKAGE (XLT)	\$656		
MOD	INSTALL 30" SLIDE BAR / HS KIT	\$411		
MOD	.75" NO RECESS BF THRESHOLD	\$111		
MOD	2" BF THRESHOLD	\$0		
MOD	ARMORSHIELD P3 PROTECTION	\$149		
CURTAIN ROD		****		
ROD	1" OD 20 GAUGE SS GROMMET STYLE	\$71		
ROD	1" OD 20 GAUGE WHITE GROMMET STYLE	\$138		
	ED ACCESSORIES	,		
LOOSE	CURTAIN PREMIUM 66" X 72" WHITE NYLON WTD	\$180		
LOOSE	CURTAIN HEAVY DUTY 66" X 72" WHITE VINYL WTD	\$119		
ADDITIONAL ACC	TESSORIES AND SERVICES MAY BE AVAILABLE UPON REQUEST	•		

A 6436 IBS

PHOTOGRAPH AT LEFT ILLUSTRATES PACKAGE ONE (HANDED BY SEAT LEFT)

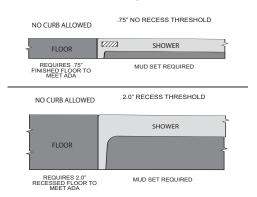
Premium Cast Acrylic

Five Year Warranty

Primary Applications:

- Healthcare
- College Dormitory
- Hospitality
- Schools

ADA Roll-In Threshold Requirements:



701A	rev. 09/25/07
A 6436 I	
OD: 64.5" x 36.25" x 82.75"	
ID: 60" x 36" CENTER POINT	
WEIGHT: 255	
LOAD FACTOR: 2	
HANDED BY: CENTER DRAIN OR	SEAT L/R

Special Notes: This unit complies with ANSI Z124.2, ICC/ ANSI A117.1, UPC, HUD, ASTM F462, ASTM E84, ADA, ABA, SBCCI, NAHB. Warranty: Gelcoat models have a 3 year limited warranty. Acrylic models have a 5 year limited warranty. Pumps, parts, and accessories 1 year limited warranty. For further details please refer to the complete warranty section.

Due to the nature of the materials, dimensions may vary +/- 1/2"

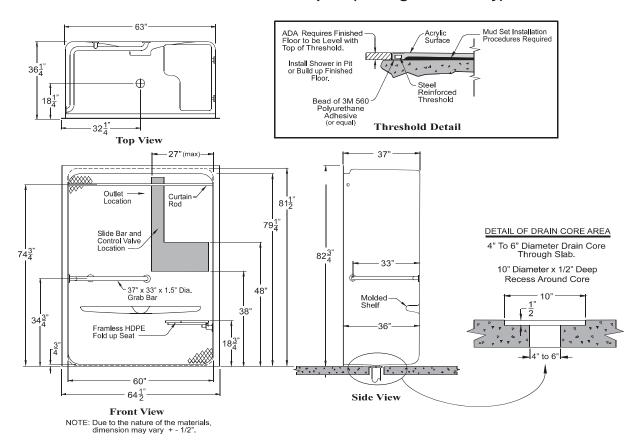
DRAWING REQUEST MUST BE MADE FOR PACKAGE 2 DRAWING AND BULIT TO ORDER UNITS.



Hamilton Bathware/Praxis Companies, LLC.

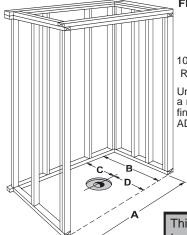
PACKAGE ONE - ADA/ANSI A 6436 IBS

No modifications accepted (Packaged units only)



ADA COMPLIANCE REQUIREMENTS

For ADA compliance with seat: Installed accessories must include: L-shaped fold up seat, horizontal L-grab bar, pressure balancing mixing valve, hand held shower with slide bar (on back wall within reach of seated user), vacuum breaker and 60" hose. Unit and accessories must be installed per ADA and Praxis guidelines.



FRAMING DIMENSIONS

Α	В	С	D
$64\frac{3}{4}$	37"	18"	18 <u>1</u> "

10" Diameter x 1/2" Deep Recess Around Drain Core

Unit must be installed into a recessed pit -or- build up finished floor to comply with ADA threshold guidelines.

STANDARD FEATURES

- · Durable cast acrylic finish Low threshold entry
- Molded accessory shelf
- Integral dome
- · HDPE fold up seat
- Stainless steel grab bar
- · Stainless steel curtain rod

STANDARD CODES ANSI Z124.2

- ASTM F463
- ASTM E84
- SBCCI
- NAHB
- UPC

ADA CODES

- ICC/ANSI A117.1
- HUD/ADA
- UFAS

(when fully equipped)

Unit configured with standard features, pressure balanced control valve and hand held shower package.

Confirm any requested loose accessories desired by circling the items on page one. Submittal drawing required for Prepackaged model. NO MODIFICATIONS ACCEPTED.

All built to order model configurations and submittal drawings must be ordered.

UPC/SKU NUMBERS Left Hand Valve: Right Hand Valve:

This model included in the PRAXIS QUALITY INSTALLATION ASSURANCE PROGRAM. Important installation procedures MUST be followed for the fixture to be granted a warranty.

ATTENTION PLUMBING CONTRACTOR!!! THIS ORDER WILL NOT BE PROCESSED UNLESS THIS DOCUMENT IS SIGNED, DATED AND A CONTACT PHONE NUMBER OF THE PLUMBING CONTRACTOR IS PROVIDED. FOR ORDERS OF FOUR OR MORE UNITS, PARTICIPATION IN THE PRAXIS QUALITY INSTALLATION ASSURANCE PROGRAM IS MANDATORY FOR ACTIVATION OF PRODUCT WARRANTY.

Signed:	CONTRACTOR	Date:		Contact Phone Number:	CONTRACTOR
---------	------------	-------	--	-----------------------	------------

64" Acrylic Shower



Hamilton

TAS Roll-In Showers ONE-PIECE DOMED ACRYLIC

701B- NO MODIFICATIONS TO PACKAGES. FOR BUILT TO ORDER UNIT, SELECT BASE UNIT AND ACCESSORIES.
PKG ONE-TAS: A 6436 IBS TAS List: \$3219
.75" NO RECESS BF THRESHOLD MUDSET
Handed by SEAT L/R WHITE PREMIUM CAST ACRYLIC
Factory Installed Accessories (VALVE/SHOWER KIT NOT INCLUDED IN PKG1)
L-BAR 37" x 33" x 1.5" SMOOTH SS RADIUS
SEAT 34.5" X 21" FRAMELESS WHITE HDPE RAD FOLD UP
ROD 1" OD 20 GAUGE SS GROMMET STYLE
FOR TAS COMPLIANCE WITH SEAT: INSTALLED ACCESSORIES MUST INCLUDE: L-BAR, 34.5" L-SEAT,
PRESSURE BALANCING MIXING VALVE, HAND HELD SHOWER WITH SLIDE BAR (BACK WALL, WITH IN
REACH OF SEATED USER), VACUUM BREAKER & 60" HOSE. UNIT & ACCESSORIES INSTALLED PER TAS
& PRAXIS INSTALLATION & WARRANTY GUIDELINES.
BUILD TO ORDER BASE PLUS ACCESSORIES

BUILD TO	ORDER BASE PLUS ACCESSORIES	
BASE UNIT 1:	A 6436 I TAS	List: \$2185
	HRESHOLD HEIGHT MUDSET	LISI: \$210J
	y SEAT L/R OR CENTER	
Poinforce	d for Standard Accessories	
	PTIONAL ACCESSORIES	List:
FINISHES	TIONAL ACCESSORIES	LIST:
	DEINICH DDEMILIA CACT ACDVILC. WHITE DONE DISCUIT	\$0
GRAB BARS	O FINISH- PREMIUM CAST ACRYLIC: WHITE, BONE, BISCUIT	\$U
L-BAR	37" x 33" x 1.5" SMOOTH SS RADIUS	\$216
L-BAR	37" x 33" x 1.25" SMOOTH WHITE RADIUS	\$335
FIIII DEPTH O	F STALL SEATS (ADAAG 1991-2002)	3333
SEAT	34.5" X 21" FRAMELESS WHITE HDPE RAD FOLD UP	\$747
SEAT	34.5" X 21" FRAMELESS WHITE PADDED RAD FOLD UP	\$747
SEAT	34.5" X 21" FRAMELESS WOODGRAIN PHENOLIC RAD FOLD UP	\$747
FACTORY MO		**
MOD	VALVE DRILLING - SPECIFY HOLE SIZE	\$56
MOD	INSTALL STANDARD SYMMONS VALVE PACKAGE	\$633
MOD	INSTALL HANS GROHE THERMOSTATIC VALVE PACKAGE (XLT)	\$501
MOD	INSTALL POWERS VALVE PACKAGE (XLT)	\$656
MOD	INSTALL 30" SLIDE BAR / HS KIT	\$411
MOD	2" BF THRESHOLD	\$0
MOD	.75" NO RECESS BF THRESHOLD	\$111
MOD	ARMORSHIELD P3 PROTECTION	\$149
CURTAIN ROD	\$	
ROD	1" OD 20 GAUGE SS GROMMET STYLE	\$71
ROD	1" OD 20 GAUGE WHITE GROMMET STYLE	\$138
FIELD INSTALL	ED ACCESSORIES	
LOOSE	CURTAIN PREMIUM 66" X 72" WHITE NYLON WTD	\$180
LOOSE	CURTAIN HEAVY DUTY 66" X 72" WHITE VINYL WTD	\$119
ADDITIONAL ACC	ESSORIES AND SERVICES MAY BE AVAILABLE UPON REQUEST	

Special Notes: This unit complies with TAS, ANSI Z124.2, ICC/ANSI A117.1, UPC, HUD, ASTM F462, ASTM E84, ADA, ABA, BOCA, SBCCI, NAHB.

Warranty: Gelcoat models have a 3 year limited warranty. Acrylic models have a 5 year limited warranty. Pumps, parts, and accessories 1 year limited warranty. For further details please refer to the complete warranty section.

Due to the nature of the materials, dimensions may vary +/- 1/2".

DRAWING REQUEST MUST BE MADE FOR PACKAGE 2 DRAWING AND **BULIT TO ORDER UNITS**



A 6436 IBS TAS

PHOTOGRAPH AT LEFT ILLUSTRATES PACKAGE ONE (HANDED BY SEAT LEFT)

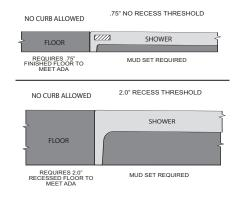
Premium Cast Acrylic

Five Year Warranty

Primary Applications:

- Healthcare
- College Dormitory
- Hospitality
- Schools

TAS Roll-In Shower Threshold Requirements:



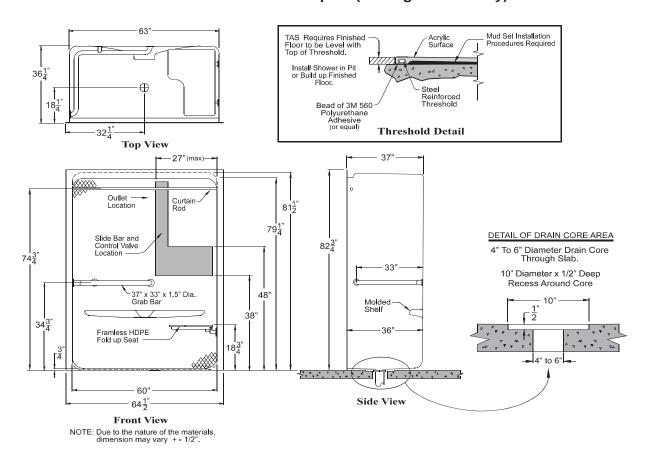
7 01B	rev. 09/25/07
A 6436 I TAS	
OD: 64.5" x 36.25" x 82.75"	
ID: 60" x 36" CENTER POINT	
WEIGHT: 255	
LOAD FACTOR: 2	
HANDED BY: SEAT L/R OR CENTER	



Hamilton Bathware/Praxis Companies, LLC.

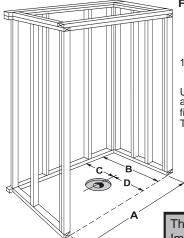
PACKAGE ONE - TAS A 6436 IBS TAS

No modifications accepted (Packaged units only)



TAS COMPLIANCE REQUIREMENTS

For TAS compliance with seat: Installed accessories must include: L-shaped fold up seat, horizontal L-grab bar, pressure balancing mixing valve, hand held shower with slide bar (on back wall within reach of seated user), vacuum breaker and 60" hose. Unit and accessories must be installed per TAS and Praxis guidelines.



FRAMING DIMENSIONS

Α	В	С	D
$64\frac{3}{4}$	37"	18"	18 <u>1</u> "

10" Diameter x 1/2" Deep Recess Around Drain Core

Unit must be installed into a recessed pit -or- build up finished floor to comply with TAS threshold guidelines.

STANDARD FEATURES

- Durable cast acrylic finish
- Low threshold entry
- Molded accessory shelf
- Integral dome
- HDPE fold up seat
- Stainless steel grab bars
- Stainless steel curtain rod

STANDARD CODES

- ANSI Z124.2
- ASTM F463
- ASTM E84
- SBCCI
- NAHB
- INAII
- UPC

TEXAS ACCESSIBILLITY STANDARD CODE

- TAS
- ICC/ANSI A117.1
- HUD/ADA
- UFAS

(when fully equipped)
Unit configured with standard

features, pressure balanced control valve and hand held shower package.

Confirm any requested loose accessories desired by circling the items on page one. Submittal drawing required for Prepackaged model. **NO MODIFICATIONS ACCEPTED.**

All built to order model configurations and submittal drawings must be ordered.

UPC/SKU NUMBERS Left Hand Valve: Right Hand Valve:

This model included in the **PRAXIS QUALITY INSTALLATION ASSURANCE PROGRAM.**Important installation procedures **MUST** be followed for the fixture to be granted a warranty.

ATTENTION PLUMBING CONTRACTOR!!! THIS ORDER WILL NOT BE PROCESSED UNLESS THIS DOCUMENT IS SIGNED, DATED AND A CONTACT PHONE NUMBER OF THE PLUMBING CONTRACTOR IS PROVIDED. FOR ORDERS OF FOUR OR MORE UNITS, PARTICIPATION IN THE PRAXIS QUALITY INSTALLATION ASSURANCE PROGRAM IS MANDATORY FOR ACTIVATION OF PRODUCT WARRANTY.

Signed: CONTRACTOR Date: Contact Phone Number: CONTRACTOR

64" Acrylic Shower



Hamilton

MAS Roll-In Showers ONE-PIECE DOMED ACRYLIC

701C- NO N	ODIFICATIONS TO PACKAGES. FOR BUILT TO ORDER UNIT, SELECT BASE UN	IT AND ACCESSORIES.
	S: A 6436 IBS MAS	List: \$3243
	RECESS BF THRESHOLD MUDSET	
Handed b	y Seat L/R WHITE PREMIUM CAST ACRYLIC	
	istalled Accessories (VALVE/SHOWER KIT NOT INCLUDED IN PKG1)	
L-BAR	37" x 33" x 1.25" PEENED SS RADIUS	
SEAT		
ROD	1" OD 20 GAUGE SS GROMMET STYLE	
FOR MAS COMPL	IANCE WITH SEAT: NO CURB ALLOWED, INSTALLED ACCESSORIES MUS	T INCLUDE: PEENED OR
TEXTURED L-BAR,	PADDED L-SEAT, PRESSURE BALANCING MIXING VALVE, HAND HELD S	HOWER WITH SLIDE BAR
(BACK WALL, WI	TH IN REACH OF SEATED USER), VACUUM BREAKER AND 60" HOSE. UN	NIT AND ACCESSORIES
	MAS & PRAXIS INSTALLATION & WARRANTY GUIDELINES.	
BUILD TO	ORDER BASE PLUS ACCESSORIES	
BASE UNIT 1:	A 6436 I MAS	List: \$2187
	HRESHOLD HEIGHT MUDSET	
	y SEAT L/R	
Reinforce	d for Standard Accessories	
BASE UNIT O	PTIONAL ACCESSORIES	List:
FINISHES		
	D FINISH- PREMIUM CAST ACRYLIC: WHITE, BONE, BISCUIT	\$0
GRAB BARS		
L-BAR	37" x 33" x 1.25" PEENED SS RADIUS	\$237
L-BAR	37" x 33" x 1.25" TEXTURED WHITE RADIUS	\$342
INSIDE CURTA	IN LINE SEATS (REVISED ADA-ABA 2004)	
SEAT	32" X 21" FRAMELESS WHITE PADDED RAD FOLD UP	\$747
SEAT	32" X 14.5" WHITE PADDED W/LEGS (Bariatrics)	\$1281
FACTORY MO		05/
MOD	VALVE DRILLING - SPECIFY HOLE SIZE	\$56
MOD	INSTALL STANDARD SYMMONS VALVE PACKAGE	\$633
MOD	INSTALL HANS GROHE THERMOSTATIC VALVE PACKAGE (XLT)	\$501
MOD	INSTALL POWERS VALVE PACKAGE (XLT)	\$656
MOD MOD	INSTALL 30" SLIDE BAR / HS KIT 2" BF THRESHOLD	\$411 \$0

Special Notes: This unit complies with MAS, ANSI Z124.2, NAHB, UPC, ASTM F462, ASTM E84.

CURTAIN PREMIUM 66" X 72" WHITE NYLON WTD

CURTAIN HEAVY DUTY 66" X 72" WHITE VINYL WTD

Warranty: Gelcoat models have a 3 year limited warranty. Acrylic models have a 5 year limited warranty. Pumps, parts, and accessories 1 year limited warranty. For further details please refer to the complete warranty section.

Due to the nature of the materials, dimensions may vary +/- 1/2".

.75" NO RECESS BF THRESHOLD

1" OD 20 GAUGE SS GROMMET STYLE

ADDITIONAL ACCESSORIES AND SERVICES MAY BE AVAILABLE UPON REQUEST

1" OD 20 GAUGE WHITE GROMMET STYLE

ARMORSHIELD P3 PROTECTION

MOD

MOD CURTAIN RODS

ROD

ROD

LOOSE

LOOSE

FIELD INSTALLED ACCESSORIES

DRAWING REQUEST MUST BE MADE FOR PACKAGE 2 DRAWING AND BULIT TO ORDER UNITS.



A 6436 IBS MAS

PHOTOGRAPH AT LEFT
ILLUSTRATES PACKAGE ONE
(HANDED BY SEAT LEFT)

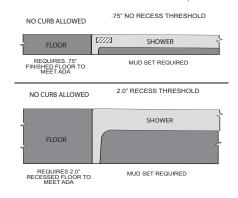
Premium Cast Acrylic

Five Year Warranty

Primary Applications:

- Healthcare
- College Dormitory
- Hospitality
- Schools

MAS Roll-In Shower Threshold Requirements:



701C	rev. 09/25/0/
A 6436 I MAS	
OD: 64.5" x 36.25" x 82.75"	
ID: 60" x 36" CENTER POINT	
WEIGHT: 255	
LOAD FACTOR: 2	
HANDED BY: SEAT L/R	



00 /05 /07

Hamilton Bathware/Praxis Companies, LLC.

435 Industrial Road, Savannah • Tennessee 38372 • Customer Service: 800.326.5489 • Fax: 888.246.0466 • www.hamiltonbathware.com

\$111

\$149

\$71

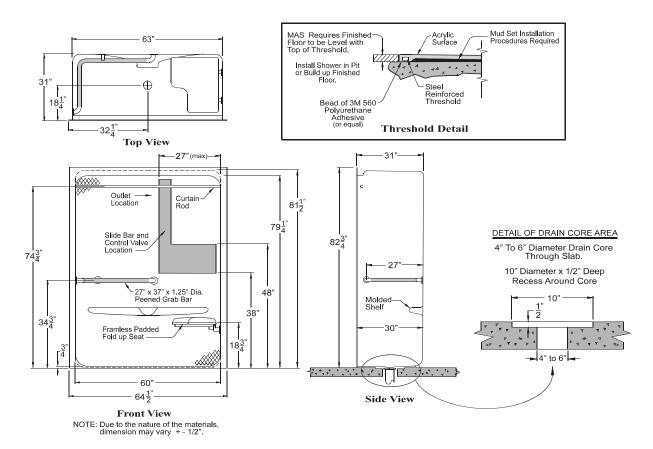
\$138

\$180

\$119

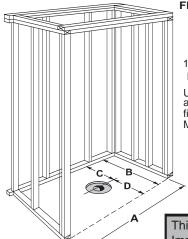
PACKAGE ONE - MAS A 6436 IBS MAS

No modifications accepted (Packaged units only)



MAS COMPLIANCE REQUIREMENTS

For MAS compliance with seat: Installed accessories must include: L-shaped padded fold up seat, horizontal L-grab bar, pressure balancing mixing valve, hand held shower with 30" slide bar (on back wall within reach of seated user), vacuum breaker and 60" hose. Unit and accessories must be installed per MAS and Praxis guidelines.



FRAMING DIMENSIONS

Α	В	C	D
$64\frac{3}{4}$	36 <u>1</u> "	18"	18 <u>1</u> "

10" Diameter x 1/2" Deep Recess Around Drain Core

Unit must be installed into a recessed pit -or- build up finished floor to comply with MAS threshold guidelines.

STANDARD FEATURES

- Durable cast acrylic finish
- Low threshold entry
- Molded accessory shelf
- Integral dome
- Padded fold up seat
- Stainless steel grab bar
- · Stainless steel curtain rod

URES STANDARD CODES

- ANSI Z124.2
- ASTM F463
- ASTM E84
- SBCCI
- NAHB
- UPC

MASSACHUSETTS ARCHITECTURAL ACCESS BOARD

• MAS

(when fully equipped)
Unit configured with standard features, pressure balanced control valve and hand held shower package.

Confirm any requested loose accessories desired by circling the items on page one. Submittal drawing required for Prepackaged model. **NO MODIFICATIONS ACCEPTED.**

All built to order model configurations and submittal drawings must be ordered.

UPC/SKU NUMBERS Left Hand Valve: _____ Right Hand Valve: ____

This model included in the **PRAXIS QUALITY INSTALLATION ASSURANCE PROGRAM.**Important installation procedures **MUST** be followed for the fixture to be granted a warranty.

ATTENTION PLUMBING CONTRACTOR!!! THIS ORDER WILL NOT BE PROCESSED UNLESS THIS DOCUMENT IS SIGNED, DATED AND A CONTACT PHONE NUMBER OF THE PLUMBING CONTRACTOR IS PROVIDED. FOR ORDERS OF FOUR OR MORE UNITS, PARTICIPATION IN THE PRAXIS QUALITY INSTALLATION ASSURANCE PROGRAM IS MANDATORY FOR ACTIVATION OF PRODUCT WARRANTY.

Signed: CONTRACTOR Date: Contact Phone Number: CONTRACTOR

60" Acrylic Tub Shower



Hamilton

ADA Tub Showers ONE-PIECE DOMED ACRYLIC

702A- NO I	MODIFICATIONS TO PAC	KAGES. FOR BUILT TO ORDER	UNIT, SELECT BASE UNIT AND ACCESSORIES.
PKG ONE-AD	A/ANSI/TAS: A 6	032 TS IBS	List: \$ 3016
18" Apro	n	SHIM	
Handed	by Valve Wall L/R	WHITE PREMIUM	CAST ACRYLIC
Factory I	nstalled Accessories	VALVE/SHOWER KIT NOT I	NCLUDED IN PKG1)
S-BAR	24" X 1.5" SMOC	OTH SS	
S-BAR	24" X 1.5" SMOC	OTH SS	
S-BAR	24" X 1.5" SMOC	TH SS	
S-BAR	24" X 1.5" SMOC	OTH SS	
S-BAR	24" X 1.5" SMOC	OTH SS	
ROD	1" OD 20 GAUGE	SS GROMMET STYLE	
SEAT	27" X 15" WOOD	GRAIN PHENOLIC FOLD UP)
FOR ADA/ANSI/	TAS COMPLIANCE: SEA	AT AT HEAD END OF TUB SHA	ALL BE PROVIDED AND PERMANENTLY AND
SECURELY MOUN	NTED, INSTALLED ACCE	SSORIES MUST INCLUDE: 24	1" VERTICAL GRAB BAR ON VALVE WALL, 24"
GRAB BAR ON V	ALVE WALL, TWO 24"	GRAB BARS ON BACK WALL,	12" MIN. GRAB BAR ON HEAD WALL,
PRESSURE BALA	NCING MIXING VALVE,	HAND HELD SHOWER WITH	SLIDE BAR, VACUUM BREAKER AND 60"

HOSE. UNIT AND ACCESSORIES INSTALLED PER ADA/ANSI/TAS AND PRAXIS INSTALLATION AND WARRANTY

GUIDELINES.	ICCESSURIES INSTALLED FER ADAY ANSIY TAS AND FRANS INSTALLATION A	NU WARRANTI
BUILD TO	ORDER BASE PLUS ACCESSORIES	
BASE UNIT 1:	A 6032 TS I	st: \$1824
18" Apron	SHIM	
Handed by	Valve Wall L/R	
Reinforced	for Standard Accessories	
BASE UNIT OPT	TIONAL ACCESSORIES Li	st:
FINISHES		
STANDARD	FINISH- PREMIUM CAST ACRYLIC: WHITE, BONE, BISCUIT	\$0
GRAB BARS		
S-BAR	24" X 1.5" SMOOTH SS	\$128
S-BAR	24" X 1.25" SMOOTH WHITE	\$154
STANDARD SEA	TS (ATTACHED OR REMOVABLE)	
SEAT	27" X 15" WOODGRAIN PHENOLIC FOLD UP (NOT AVAILABLE WITH 48" S-BA	NR) \$481
SEAT	28" X 15" WHITE TRI FOLD REMOVABLE	\$434
FACTORY MOD	IFICATIONS	
MOD	WHIRLPOOL SYSTEM WITH 3/4 HORSE POWER AND 4 JETS	\$562
MOD	VALVE DRILLING - SPECIFY HOLE SIZE	\$56
MOD	INSTALL STANDARD SYMMONS VALVE PACKAGE	\$633
MOD	INSTALL HANS GROHE THERMOSTATIC VALVE PACKAGE (XLT)	\$501
MOD	INSTALL POWERS VALVE PACKAGE (XLT)	\$656
MOD	INSTALL 30" SLIDE BAR / HS KIT	\$411
MOD	1.5" STANDARD ROUGH (17" APRON)	\$56
CURTAIN RODS	, , , , , , , , , , , , , , , , , , , ,	
ROD	1" OD 20 GAUGE SS GROMMET STYLE	\$71
ROD	1" OD 20 GAUGE WHITE GROMMET STYLE	\$138
ROD	5'x 1" OD 20 GAUGE CHROME CURVED WITH BRACKETS	\$148



A 6032 TS IBS

PHOTOGRAPH AT LEFT ILLUSTRATES PACKAGE ONE (HANDED BY VALVE WALL RIGHT)

Premium Cast Acrylic

Five Year Warranty

Primary Applications:

- Healthcare
- College Dormitory
- Hospitality
- Schools

WELL INFORMATION

WELL DEPTH: 12"	
WELL L TO R: 48"	
WELL FRONT TO BACK: 22.5"	
GALLONS TO OVERFLOW: 62	
SLOPE OF DRAIN: .375" per ft.	

702A	rev. 09/25/07
A 6032 TS I	
OD: 60" x 33" x 84"	
2.5" ABOVE FLOOR ROUGH	
WEIGHT: 225	
LOAD FACTOR: 1.26	
HANDED BY: VALVE WALL L/R	

Special Notes: This unit complies with ANSI Z124.1, ICC/ ANSI A117.1, UPC, HUD, ASTM F462, ASTM E84, ADA, ABA, SBCCI, NAHB.

Warranty: Gelcoat models have a 3 year limited warranty. Acrylic models have a 5 year limited warranty. Pumps, parts, and accessories 1 year limited warranty. For further details please refer to the complete warranty section.



Due to the nature of the materials, dimensions may vary +/- 1/2".

FIELD INSTALLED ACCESSORIES

DRAWING REQUEST MUST BE MADE FOR PACKAGE 2 DRAWING AND BULIT TO ORDER UNITS

Hamilton Bathware/Praxis Companies, LLC.

CURTAIN HEAVY DUTY 66" X 72" WHITE VINYL

ADDITIONAL ACCESSORIES AND SERVICES MAY BE AVAILABLE UPON REQUEST

435 Industrial Road, Savannah • Tennessee 38372 • Customer Service: 800.326.5489 • Fax: 888.246.0466 • www.hamiltonbathware.com

Product Availability Hamilton Northeast XLT-EXTENDED LEADT Download

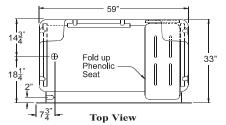
Hamilton Mid-America Nww.Somanuals.com. All Manuals Search And D

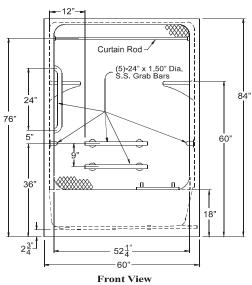
\$119

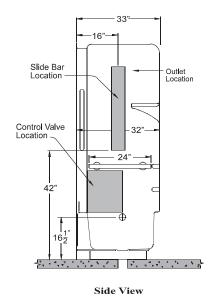
Product Availability Hamilton South

PACKAGE ONE - ADA/ANSI/TAS A 6032 TS IBS

No modifications accepted (Packaged units only)



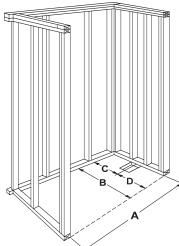




NOTE: Due to the nature of the materials, dimension may vary + - 1/2".

ADA/TAS COMPLIANCE REQUIREMENTS

For ADA/TAS compliance: seat securely mounted at head end, one horizontal grab bar mounted on the valve wall, two horizontal grab bars mounted on the back wall, one horizontal grab bar mounted on the head wall and one vertical grab bar mounted on the valve wall near the entry. Pressure balancing mixing valve, hand held shower with slide bar, vacuum breaker and 60" hose. Unit and accessories must be installed per ADA/TAS and Praxis guidlines.



FRAMING DIMENSIONS

ĺ	Α	В	С	D
	$60\frac{1}{4}$	33"	$14\frac{3}{4}$	$18\frac{1}{4}$

6" x 6" minimum opening in floor for drain connection

STANDARD FEATURES

- · Durable acrylic finish
- · One piece design
- Accessory shelves
- · Phenolic fold up seat
- Stainless steel grab bars
- · Stainless steel curtain rod

STANDARD CODES

- ANSI Z124.1
- ASTM F463
- ASTM E84
- SBCCI
- NAHB
- UPC

ADA CODES

- ICC/ANSI A117.1
- HUD/ADA
- UFAS
- TAS

(when fully equipped)

Unit configured with standard features, pressure balanced control valve and hand held shower package.

Confirm any requested loose accessories desired by circling the items on page one. Submittal drawing required for Prepackaged model. NO MODIFICATIONS ACCEPTED. All built to order model configurations and submittal drawings must be ordered.

UPC/SKU NUMBERS Left Hand Valve: Right Hand Valve:

ATTENTION PLUMBING CONTRACTOR!!! THIS ORDER WILL NOT BE PROCESSED UNLESS THIS DOCUMENT IS SIGNED, DATED AND A CONTACT PHONE NUMBER OF THE PLUMBING CONTRACTOR IS PROVIDED.

Signed: CONTRACTOR Contact Phone Number: CONTRACTOR Date:

Customer Service: (800)-443-7269 Fax: (731)-925-0379

60" Acrylic Tub Shower



Hamilton

MAS Tub Showers ONE-PIECE DOMED ACRYLIC

702B- NO MO	DIFICATIONS TO PACKAG	ES. FOR BUILT TO ORDER	UNIT, SELECT BASE UNIT AND ACCESS	ORIES.
PKG ONE-MAS	: A 6032 TS IBS M	AS	List: \$2	2569
18" Apron		SHIM		
Handed by	/ Valve Wall L/R	WHITE PREMIUM	CAST ACRYLIC	
Factory In:	stalled Accessories (VA	LVE/SHOWER KIT NOT	INCLUDED IN PKG1)	
S-BAR	48" X 1.25" PEENEC) SS		
S-BAR	48" X 1.25" PEENEC) SS		
SEAT	28" X 15" WHITE TR	RI FOLD REMOVABLE		
ROD	1" OD 20 GAUGE SS	GROMMET STYLE		
EUD WYC CUMDII	ANCE, CEAT AT HEAD EN	D OF THE CHAIL DE DEC	WIDEN AND CECHDELY MOUNTED	INICTALL

FOR MAS COMPLIANCE: SEAT AT HEAD END OF TUB SHALL BE PROVIDED AND SECURELY MOUNTED, INSTALLED ACCESSORIES MUST INCLUDE: TWO 48" GRAB BARS ON BACK WALL, PRESSURE BALANCING MIXING VALVE, HAND HELD SHOWER WITH SLIDE BAR, VACUUM BREAKER AND 60" HOSE. THE UNIT AND ACCESSORIES MUST RE INSTALLED PER MAS & PRAXIS INSTALLATION & WARRANTY GUIDELINES

BE INSTALLED PER MAS & PRAXIS INSTALLATION & WARRANTY GUIDELINES.					
BUILD T	O ORDER BASE PLUS ACCESSORIES				
BASE UNIT 1	: A 6032 TS I MAS	List: \$1785			
18" Apro	on SHIM				
Handed	by Valve Wall L/R				
Reinforc	ed for Standard Accessories				
BASE UNIT O	PTIONAL ACCESSORIES	List:			
FINISHES					
STANDAF	RD FINISH- PREMIUM CAST ACRYLIC: WHITE, BONE, BISCUIT	\$0			
GRAB BARS					
S-BAR	48" X 1.25" PEENED SS	\$139			
S-BAR	48" X 1.25" TEXTURED WHITE	\$329			
STANDARD S	EATS (REMOVABLE)				
SEAT	28" X 15" WHITE TRI FOLD REMOVABLE	\$434			
FACTORY MODIFICATIONS					
MOD	WHIRLPOOL SYSTEM WITH 3/4 HORSE POWER AND 4 JETS	\$562			
MOD	VALVE DRILLING - SPECIFY HOLE SIZE	\$56			
MOD	INSTALL STANDARD SYMMONS VALVE PACKAGE	\$633			
MOD	INSTALL HANS GROHE THERMOSTATIC VALVE PACKAGE (XLT)	\$501			
MOD	INSTALL POWERS VALVE PACKAGE (XLT)	\$656			
MOD	INSTALL 30" SLIDE BAR / HS KIT	\$411			
MOD	1.5" STANDARD ROUGH (17" APRON)	\$56			
FIELD INSTAL	FIELD INSTALLED ACCESSORIES				
LOOSE	CURTAIN HEAVY DUTY 66" X 72" WHITE VINYL	\$119			
CURTAIN RO	DS				
ROD	1" OD 20 GAUGE SS GROMMET STYLE	\$71			
ROD	1" OD 20 GAUGE WHITE GROMMET STYLE	\$138			
ROD	5" x 1" OD 20 GAUGE CHROME CURVED WITH BRACKETS	\$148			
ADDITIONAL AC	CESSORIES AND SERVICES MAY BE AVAILABLE UPON REQUEST				

Special Notes: This unit complies with MAS, ANSI Z124.1, UPC, NAHB, ASTM F462, ASTM E84.

Warranty: Gelcoat models have a 3 year limited warranty. Acrylic models have a 5 year limited warranty. Pumps, parts, and accessories 1 year limited warranty. For further details please refer to the complete warranty section.

Due to the nature of the materials, dimensions may vary +/- 1/2".

DRAWING REQUEST MUST BE MADE FOR PACKAGE 2 DRAWING AND BULIT TO ORDER UNITS.



A 6032 TS IBS MAS

PHOTOGRAPH AT LEFT
ILLUSTRATES PACKAGE ONE
(HANDED BY VALVE WALL RIGHT)

Premium Cast Acrylic

Five Year Warranty

Primary Applications:

- Healthcare
- College Dormitory
- Hospitality
- Schools
- Assisted Living

MAZEL	1 15	IEO	D 44	ATI	
WEL	L II	VEU	K/VI	AII	UN

WELL DEPTH: 12"
WELL L TO R: 48"
WELL FRONT TO BACK: 22.5"
GALLONS TO OVERFLOW: 62
SLOPE OF DRAIN: .375" per ft.

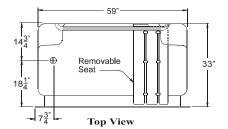
702B	rev. 09/25/07
A 6032 TS IBS MAS	
OD: 60" x 33" x 84"	
2.5" ABOVE FLOOR ROUGH	
WEIGHT: 225	
LOAD FACTOR: 1.26	
HANDED BY: VALVE WALL L/R	

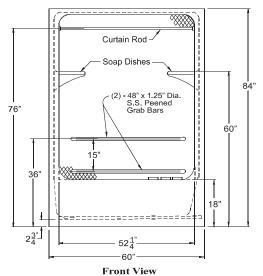


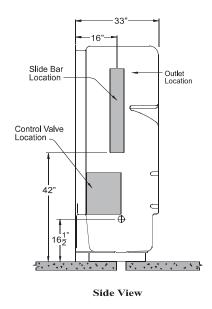
Hamilton Bathware/Praxis Companies, LLC.

PACKAGE ONE - MAS S 6032 TS MAS

No modifications accepted (Packaged units only)



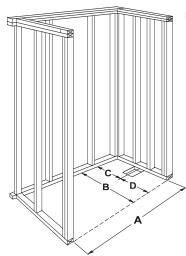




NOTE: Due to the nature of the materials, dimension may vary + - 1/2".

MAS COMPLIANCE REQUIREMENTS

For MAS compliance installed accessories must include: Removable seat at head end, two peened horizontal grab bars on the back wall, pressure balancing mixing valve, hand held shower with 30" slide bar, vacuum breaker and 60" hose. Unit and accessories must be installed per MAS and Praxis guidlines.



FRAMING DIMENSIONS

Α	В	С	D
60 <u>1</u> "	33"	$14\frac{3}{4}$	18 <u>1</u> "

6" x 6" minimum opening in floor for drain connection

STANDARD FEATURES

- Durable acrylic finish
- One piece design
- Accessory shelves
- Removable seat
- Stainless steel grab bars
- Stainless steel curtain rod

STANDARD CODES

- ANSI Z124.1
- ASTM F463
- ASTM E84
- SBCCI
- NAHB
- UPC

MASSACHUSETTS ARCHITECTURAL ACCESS BOARD

MAS

(when fully equipped)
Unit configured with standard
features, pressure balanced
control valve and hand held
shower package.

Confirm any requested loose accessories desired by circling the items on page one. Submittal drawing required for Prepackaged model. **NO MODIFICATIONS ACCEPTED.**All built to order model configurations and submittal drawings must be ordered.

UPC/SKU NUMBERS Left Hand Valve: Right Hand Valve:

ATTENTION PLUMBING CONTRACTOR!!! THIS ORDER WILL NOT BE PROCESSED UNLESS THIS DOCUMENT IS SIGNED, DATED AND A CONTACT PHONE NUMBER OF THE PLUMBING CONTRACTOR IS PROVIDED.

Signed: CONTRACTOR Date: Contact Phone Number: CONTRACTOR

Customer Service: (800)-443-7269 Fax: (731)-925-0379

41" Acrylic Shower



Hamilton

ADA Transfer Showers ONE-PIECE DOMED ACRYLIC

703A- NO MODIFICATIONS TO PACKAGES. FOR BUILT TO ORDER UNIT, SELECT BASE	UNIT AND ACCESSORIES.
PKG ONE - ADA/ANSI: A 4136 IBS	List: \$2874
.75" NO RECESS BF THRESHOLD MUDSET	
Handed by Valve Wall L/R WHITE PREMIUM CAST ACRYLIC	
Factory Installed Accessories (VALVE/SHOWER KIT NOT INCLUDED IN PKG	1)
L-BAR 33.5" x 18" x 1.5" SMOOTH SS RADIUS	
S-BAR 24" x 1.5" SMOOTH SS	
SEAT 32" X 21" FRAMELESS HDPE RAD FOLD UP	
ROD 1" OD 20 GAUGE SS GROMMET STYLE	
FOR ADA COMPLIANCE, INSTALLED ACCESSORIES MUST INCLUDE L-BAR AND VER	
PRESSURE BALANCING MIXING VALVE, HAND-HELD SHOWER WITH SLIDE BAR, VA	CUUM BREAKER AND
60" HOSE. UNIT AND ACCESSORIES INSTALLED PER ADA/ANSI AND PRAXIS INST	ALLATION & WARRANTY
GUIDELINES.	

ROILD IO	OKDEK	RAZE	L L U 2	ACCE220KIE2	
BASE UNIT 1:	A 4136 I				•

DASE UNIT 1: A 4130 I	LIST: \$1/41
SPECIFY THRESHOLD HEIGHT MUDSET	
Handed by Valve Wall L/R	
Reinforced for Standard Accessories	
BASE UNIT OPTIONAL ACCESSORIES	List:
FINISHES	
ATTION OF THE PROPERTY OF THE PARTY OF THE P	**

RASE ANII OLI	IONAL ACCESSORIES Lis	st:
FINISHES		
STANDARD I	FINISH- PREMIUM CAST ACRYLIC: WHITE, BONE, BISCUIT	\$0
GRAB BARS		
S-BAR	24" x 1.5" SMOOTH SS	\$128
S-BAR	24" x 1.25" SMOOTH WHITE CC	\$154
L-BAR	33.5" x 18" x 1.5" SMOOTH SS RADIUS	\$198
L-BAR	33.5" x 18" x 1.25" SMOOTH WHITE RADIUS	\$343
INSIDE CURTAIN	I LINE SEATS (REVISED ADA-ABA 2004)	
SEAT	32" X 21" FRAMELESS WHITE HDPE RAD FOLD UP	\$747
SEAT	32" X 21" FRAMELESS WHITE PADDED RAD FOLD UP	\$747
SEAT	32" X 21" FRAMELESS WOODGRAIN PHENOLIC RAD FOLD UP	\$747
SEAT	32" X 14.5" PADDED W/LEGS (Bariatrics)	\$1281
SEAT	ACRYLIC MOLDED SEAT	\$100
FACTORY MODI		
MOD	VALVE DRILLING - SPECIFY HOLE SIZE	\$56
MOD	.75" NO RECESS BF THRESHOLD	\$111
MOD	2" BF THRESHOLD	\$0
MOD	ARMORSHIELD P3 PROTECTION	\$149
MOD	INSTALL 30" SLIDE BAR / HS KIT	\$411
MOD	INSTALL STANDARD SYMMONS VALVE PACKAGE	\$633
MOD	INSTALL HANS GROHE THERMOSTATIC VALVE PACKAGE (XLT)	\$501
MOD	INSTALL POWERS VALVE PACKAGE (XLT)	\$656
MOD	RECESSED RECEIVER FLANGE-WILL ADD 2" TO OVERALL PRODUCT WIDT	H \$222
CURTAIN RODS		
ROD	1" OD 20 GAUGE SS GROMMET STYLE	\$71
ROD	1" OD 20 GAUGE WHITE GROMMET STYLE	\$138
FIELD INSTALLE		
LOOSE	CURTAIN PREMIUM 42" X 72" WHITE NYLON WTD	\$118
LOOSE	CURTAIN HEAVY DUTY 42" X 72" WHITE VINYL WTD	\$96

A 4136 IBS

PHOTOGRAPH AT LEFT
ILLUSTRATES PACKAGE ONE
(HANDED BY VALVE WALL LEFT)

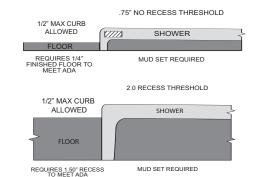
Premium Cast Acrylic

Five Year Warranty

Primary Applications:

- Healthcare
- College Dormitory
- Hospitality
- Schools
- Public Buildings

ADA Transfer Shower Threshold Requirements:



703A	rev. 09/25/07
A 4136 I	
OD: 41.25" x 36.25" x 82.75"	
ID: 36" X 36" CENTER POINT	
WEIGHT: 160	
LOAD FACTOR: 1.06	
HANDED BY: VALVE WALL L/R	

Special Notes: This unit complies with ANSI Z124.2, ICC/ ANSI A117.1, ASTM F463, ASTM E84, UPC, HUD, ADA, ABA, SBCCI, NAHB.

Warranty: Gelcoat models have a 3 year limited warranty. Acrylic models have a 5 year limited warranty. Pumps, parts, and accessories 1 year limited warranty. For further details please refer to the complete warranty section.

Due to the nature of the materials, dimensions may vary +/- 1/2".

DRAWING REQUEST MUST BE MADE FOR PACKAGE 2 DRAWING AND BULIT TO ORDER UNITS

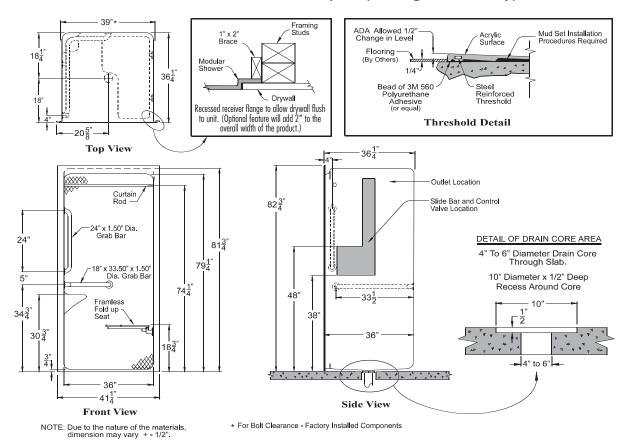


Hamilton Bathware/Praxis Companies, LLC.

ADDITIONAL ACCESSORIES AND SERVICES MAY BE AVAILABLE UPON REQUEST

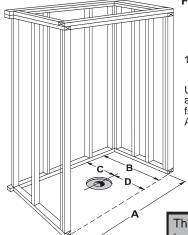
PACKAGE ONE - ADA/ANSI A 4136 IBS

No modifications accepted (Packaged units only)



ADA COMPLIANCE REQUIREMENTS

For ADA compliance, unit must be configured with L-shaped fold up seat, horizontal L-grab bar, vertical grab bar near the entry, pressure balancing mixing valve, hand held shower with slide bar, vacuum breaker and 60" hose. Unit must be installed so threshold is no more than 1/2" above the finished floor. Unit and accessories must be installed per ADA and Praxis guidelines.



FRAMING DIMENSIONS

A *	В	С	D
41 <u>1</u> "	$36\frac{1}{4}$	18 <u>1</u> "	18"

10" Diameter x 1/2" Deep Recess Around Drain Core

Unit must be installed into a recessed pit -or- build up finished floor to comply with ADA threshold guidelines.

STANDARD FEATURES

- Durable cast acrylic finish
- Low threshold entry
- Corner accessory shelf
- Integral dome
- HDPE fold up seat
- Stainless steel grab bars
- Stainless steel curtain rod

STANDARD CODES

- ANSI Z124.2
- ASTM F463
- ASTM E84
- SBCCI
- NAHB
- UPC

ADA CODES

- ICC/ANSI A117.1
- HUD/ADA
- UFAS

(when fully equipped)

Unit configured with standard features, pressure balanced control valve and hand held shower package.

Confirm any requested loose accessories desired by circling the items on page one. Submittal drawing required for Prepackaged model. **NO MODIFICATIONS ACCEPTED.**

All built to order model configurations and submittal drawings must be ordered.

*With optional recess receiver flange, add 2"

This model included in the **PRAXIS QUALITY INSTALLATION ASSURANCE PROGRAM.**Important installation procedures **MUST** be followed for the fixture to be granted a warranty.

ATTENTION PLUMBING CONTRACTOR!!! THIS ORDER WILL NOT BE PROCESSED UNLESS THIS DOCUMENT IS SIGNED, DATED AND A CONTACT PHONE NUMBER OF THE PLUMBING CONTRACTOR IS PROVIDED. FOR ORDERS OF FOUR OR MORE UNITS, PARTICIPATION IN THE PRAXIS QUALITY INSTALLATION ASSURANCE PROGRAM IS MANDATORY FOR ACTIVATION OF PRODUCT WARRANTY.

Signed: CONTRACTOR Date: Contact Phone Number: CONTRACTOR

41" Acrylic Shower



Hamilton

TAS Transfer Showers ONE-PIECE DOMED ACRYLIC

703B- NO MODIFICATIONS TO PACKAGES. FOR BUILT TO ORDER UNIT, SELECT BASE UNIT AND ACCESSORI PKG ONE - TAS: A 4136 IBS TAS List: \$286
·
.75" NO RECESS BF THRESHOLD MUDSET
Handed by Valve Wall L/R WHITE PREMIUM CAST ACRYLIC
Factory Installed Accessories (VALVE/SHOWER KIT NOT INCLUDED IN PKG1)
L-BAR 33.5" x 18" x 1.5" SMOOTH SS RADIUS
S-BAR 24" x 1.5" SMOOTH SS
SEAT 34.5" X 21" FRAMELESS WHITE HDPE RAD FOLD UP
ROD 1" OD 20 GAUGE SS GROMMET STYLE
FOR TAS COMPLIANCE, UNIT REQUIRES RETURN RECEIVER FLANGE TO MEET OPEN FLOOR SPACE AND
UNOBSTRUCTED TRANSFER; AND INSTALLED ACCESSORIES MUST INCLUDE L-BAR AND VERTICAL S-BAR,
34.5" L-SEAT, PRESSURE BALANCING MIXING VALVE, HAND-HELD SHOWER WITH SLIDE BAR, VACUUM
BREAKER AND 60" HOSE. UNIT AND ACCESSORIES INSTALLED PER TAS AND PRAXIS INSTALLATION &
WARRANTY GUIDELINES.
BUILD TO ORDER BASE PLUS ACCESSORIES
BASE UNIT 1: A 4136 I TAS List: \$172

BUILD TO	ORDER BASE PLUS ACCESSORIES	
BASE UNIT 1:		ist: \$1729
	RESHOLD HEIGHT MUDSET	
	Valve Wall L/R	
	for Standard Accessories	
BASE UNIT OPT	IONAL ACCESSORIES L	ist:
FINISHES		
STANDARD I	FINISH- PREMIUM CAST ACRYLIC: WHITE, BONE, BISCUIT	\$0
GRAB BARS		
S-BAR	24" x 1.5" SMOOTH SS	\$117
S-BAR	24" x 1.25" SMOOTH WHITE CC	\$154
L-BAR	33.5" x 18" x 1.5" SMOOTH SS RADIUS	\$198
L-BAR	33.5" x 18" x 1.25" SMOOTH WHITE RADIUS	\$343
FULL DEPTH OF	STALL SEATS (ADAAG 1991-2002)	
SEAT	34.5" X 21" FRAMELESS WHITE HDPE RAD FOLD UP	\$747
SEAT	34.5" X 21" FRAMELESS WHITE PADDED RAD FOLD UP	\$747
SEAT	34.5" X 21" FRAMELESS WOODGRAIN PHENOLIC RAD FOLD UP	\$747
FACTORY MODI		
MOD	VALVE DRILLING - SPECIFY HOLE SIZE	\$56
MOD	.75" NO RECESS BF THRESHOLD	\$111
MOD	2" BF THRESHOLD	\$0
MOD	ARMORSHIELD P3 PROTECTION	\$149
MOD	INSTALL 30" SLIDE BAR / HS KIT	\$411
MOD	INSTALL STANDARD SYMMONS VALVE PACKAGE	\$633
MOD	INSTALL HANS GROHE THERMOSTATIC VALVE PACKAGE (XLT)	\$501
MOD	INSTALL POWERS VALVE PACKAGE (XLT)	\$656
MOD	RECESSED RECEIVER FLANGE-WILL ADD 2" TO OVERALL PRODUCT WID	TH \$222
CURTAIN RODS		
ROD	1" OD 20 GAUGE SS GROMMET STYLE	\$71
ROD	1" OD 20 GAUGE WHITE GROMMET STYLE	\$138
FIELD INSTALLE		
LOOSE	CURTAIN PREMIUM 42" X 72" WHITE NYLON WTD	\$118
LOOSE	CURTAIN HEAVY DUTY 42" X 72" WHITE VINYL WTD	\$96
ADDITIONAL	L ACCESSORIES AND SERVICES MAY BE AVAILABLE UPON REQUEST	·



A 4136 IBS TAS

PHOTOGRAPH AT LEFT
ILLUSTRATES PACKAGE ONE
(HANDED BY VALVE WALL LEFT)

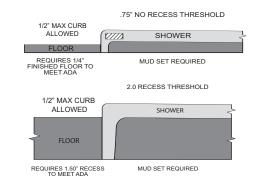
Premium Cast Acrylic

Five Year Warranty

Primary Applications:

- Healthcare
- College Dormitory
- Hospitality
- Schools
- Public Buildings

ADA Transfer Shower Threshold Requirements:



703B	rev. 09/25/07
A 4136 I TAS	
OD: 41.25" x 36.25" x 82.75"	
ID: 36" X 36" CENTER POINT	
WEIGHT: 160	
LOAD FACTOR: 1.06	
HANDED BY: VALVE WALL L/R	

Special Notes: This unit complies with TAS, ANSI Z124.2, ICC/ANSI A117.1, UPC, HUD, ASTM F462, ASTM E84, ADA, ABA, BOCA, SBCCI, NAHB

Warranty: Gelcoat models have a 3 year limited warranty. Acrylic models have a 5 year limited warranty. Pumps, parts, and accessories 1 year limited warranty. For further details please refer to the complete warranty section.

Due to the nature of the materials, dimensions may vary +/- 1/2".

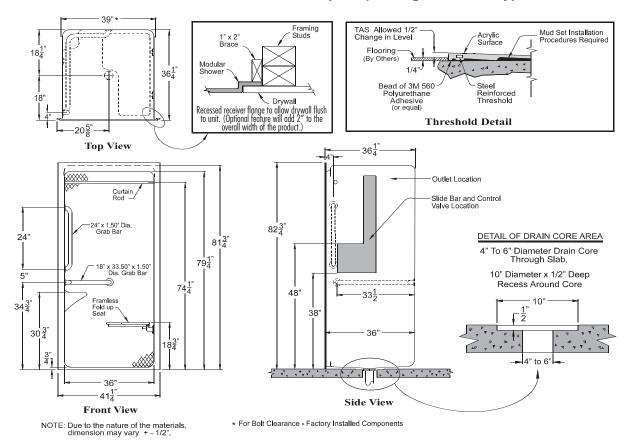
DRAWING REQUEST MUST BE MADE FOR PACKAGE 2 DRAWING AND BULIT TO ORDER UNITS.



Hamilton Bathware/Praxis Companies, LLC.

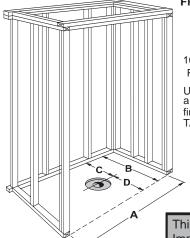
PACKAGE ONE - TAS/ANSI A 4136 IBS TAS

No modifications accepted (Packaged units only)



TAS/ANSI COMPLIANCE REQUIREMENTS

For TAS/ANSI compliance, unit requires return receiver flange to meet open floor space and unobstructed transfer. installed accessories must include L-grab bar and vertical S-grab bar, L-shaped fold up seat, pressure balancing mixing valve, hand-held shower with slide bar, vacuum breaker and 60" hose. Unit must be installed so threshold is no more than 1/2" above the finished floor. Unit and accessiories must be installed per TAS/ANSI and Praxis Guidelines.



FRAMING DIMENSIONS

A *	В	С	D
41 <u>1</u> "	36 <u>1</u> "	18 <u>1</u> "	18"

10" Diameter x 1/2" Deep Recess Around Drain Core

Unit must be installed into a recessed pit -or- build up finished floor to comply with TAS threshold guidelines.

STANDARD FEATURES

- · Durable cast acrylic finish
- Low threshold entry
- · Corner accessory shelf
- Integral dome
- Molded receiver flange
- · HDPE fold up seat
- Stainless steel grab bars
- · Stainless steel curtain rod

STANDARD CODES

- ANSI 7124.2
- ASTM F463
- ASTM E84
- SBCCI
- NAHB UPC
- TAS
- ICC/ANSI A117.1 HUD/ADA

TEXAS ACCESSIBILLITY STANDARD CODE

- UFAS

Unit configured with standard features, pressure balanced control valve and hand held shower package

(when fully equipped)

Confirm any requested loose accessories desired by circling the items on page one. Submittal drawing required for Prepackaged model. NO MODIFICATIONS ACCEPTED.

All built to order model configurations and submittal drawings must be ordered.

*With optional recess receiver flange, add 2"

This model included in the PRAXIS QUALITY INSTALLATION ASSURANCE PROGRAM. Important installation procedures **MUST** be followed for the fixture to be granted a warranty.

ATTENTION PLUMBING CONTRACTOR!!! THIS ORDER WILL NOT BE PROCESSED UNLESS THIS DOCUMENT IS SIGNED, DATED AND A CONTACT PHONE NUMBER OF THE PLUMBING CONTRACTOR IS PROVIDED. FOR ORDERS OF FOUR OR MORE UNITS, PARTICIPATION IN THE PRAXIS QUALITY INSTALLATION ASSURANCE PROGRAM IS MANDATORY FOR ACTIVATION OF PRODUCT WARRANTY.

Contact Phone Number: Signed: CONTRACTOR Date: CONTRACTOR

41" Acrylic Shower



Hamilton

MAS Transfer Showers ONE-PIECE DOMED ACRYLIC

703C- NO MO	DIFICATIONS TO PACKAGES. FOR BUILT TO ORDER UNIT, SELECT BASE UNIT AN	ID ACCESSORIES.
PKG ONE - MA	S: A 4136 IBS MAS	List: \$2701
	ECESS BF THRESHOLD MUDSET	
Handed by	Valve Wall L/R WHITE PREMIUM CAST ACRYLIC	
Factory Ins	stalled Accessories (VALVE/SHOWER KIT NOT INCLUDED IN PKG1)	
L-BAR	33.5" x 18" x 1.25" PEENED SS RADIUS	
SEAT	32" X 21" FRAMELESS WHITE PADDED RAD FOLD UP	
ROD	1" OD 20 GAUGE SS GROMMET STYLE	
FOR MAS COMPLIA	ANCE, INSTALLED ACCESSORIES MUST INCLUDE PEENED OR TEXTURED L-B	AR,
PADDED L-SEAT, PF	RESSURE BALANCING MIXING VALVE, HAND-HELD SHOWER WITH SLIDE B	AR, VACUUM
BREAKER AND 60"	" HOSE. UNIT AND ACCESSORIES INSTALLED PER MAS AND PRAXIS INSTAI	LATION &
WARRANTY GUIDE	LINES.	
BUILD TO	ORDER BASE PLUS ACCESSORIES	
BASE UNIT 1:		List: \$1715
	IRESHOLD HEIGHT MUDSET	
Handed by	Valve Wall L/R	
Reinforced	for Standard Accessories	
BASE UNIT OPT	TIONAL ACCESSORIES	List:
FINISHES		
STANDARD	FINISH- PREMIUM CAST ACRYLIC: WHITE, BONE, BISCUIT	\$0
GRAB BARS	·	
L-BAR	33.5" x 18" x 1.25" PEENED SS RADIUS	\$168
L-BAR	33.5" x 18" x 1.25" TEXTURED WHITE RADIUS	\$349
INSIDE CURTAI	N LINE SEATS (REVISED ADA-ABA 2004)	
SEAT	32" X 21" FRAMELESS WHITE PADDED RAD FOLD UP	\$747
SEAT	32" X 14.5" WHITE PADDED W/LEGS	\$1281
FACTORY MOD		
MOD	VALVE DRILLING - SPECIFY HOLE SIZE	\$56
MOD	.75" NO RECESS BF THRESHOLD	\$111
MOD	2" BF THRESHOLD	\$0
MOD	ARMORSHIELD P3 PROTECTION	\$149
MOD	INSTALL 30" SLIDE BAR / HS KIT	\$411
MOD	INSTALL STANDARD SYMMONS VALVE PACKAGE	\$633
MOD	INSTALL HANS GROHE THERMOSTATIC VALVE PACKAGE (XLT)	\$501
MOD	INSTALL POWERS VALVE PACKAGE (XLT)	\$656
MOD	RECESSED RECEIVER FLANGE-WILL ADD 2" TO OVERALL PRODUCT WI	DTH \$222
CURTAIN RODS		
ROD	1" OD 20 GAUGE SS GROMMET STYLE	\$71
ROD	1" OD 20 GAUGE WHITE GROMMET STYLE	\$138
	D ACCESSORIES	·
LOOSE	CURTAIN PREMIUM 42" X 72" WHITE NYLON WTD	\$118
LOOSE	CURTAIN HEAVY DUTY 42" X 72" WHITE VINYL WTD	\$96



A 4136 IBS MAS

PHOTOGRAPH AT LEFT
ILLUSTRATES PACKAGE ONE
(HANDED BY VALVE WALL LEFT)

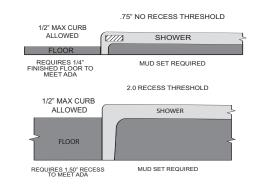
Premium Cast Acrylic

Five Year Warranty

Primary Applications:

- Healthcare
- College Dormitory
- Hospitality
- Schools
- Public Buildings

MAS Transfer Shower Threshold Requirements:



703C	rev. 09/25/07
A 4136 I MAS	
OD: 41.25" x 36.25" x 82.75"	
ID: 36" X 36" CENTER POINT	
WEIGHT: 160	
LOAD FACTOR: 1.06	
HANDED BY: VALVE WALL L/R	

Special Notes: This unit complies with MAS, ANSI Z124.2, NAHB, UPC, ASTM F462, ASTM E84.

ADDITIONAL ACCESSORIES AND SERVICES MAY BE AVAILABLE UPON REQUEST

Warranty: Gelcoat models have a 3 year limited warranty. Acrylic models have a 5 year limited warranty. Pumps, parts, and accessories 1 year limited warranty. For further details please refer to the complete warranty section.

Due to the nature of the materials, dimensions may vary +/- 1/2".

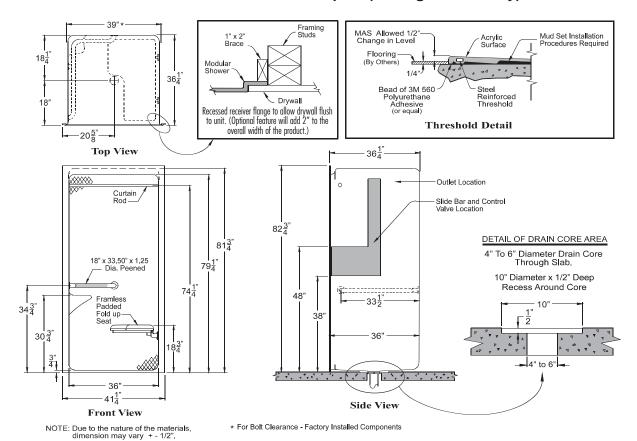
DRAWING REQUEST MUST BE MADE FOR PACKAGE 2 DRAWING AND BULIT TO ORDER UNITS.



Hamilton Bathware/Praxis Companies, LLC.

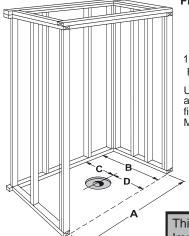
PACKAGE ONE - MAS A 4136 IBS MAS

No modifications accepted (Packaged units only)



MAS COMPLIANCE REQUIREMENTS

For MAS compliance, installed accessories must include peened L-grab bar, padded fold up seat, pressure balancing mixing valve, hand-held shower with 30" slide bar, vacuum breaker and 60" hose. Unit must be installed so threshold is no more than 1/2" above the finished floor. Unit and accessiories must be installed per MAS and Praxis Guidelines.



FRAMING DIMENSIONS

A *	В	С	D
41 <u>1</u> "	36 <u>1</u> "	18 <u>1</u> "	18"

10" Diameter x 1/2" Deep Recess Around Drain Core

Unit must be installed into a recessed pit -or- build up finished floor to comply with MAS threshold guidelines.

STANDARD FEATURES

- Durable cast acrylic finish
- Low threshold entry
- Corner accessory shelf
- Integral dome
- Padded fold up seat
- Stainless steel grab bars
- Stainless steel curtain rod

STANDARD CODES

- ANSI 7124.2
- ASTM F463
- ASTM E84
- SBCCI
- NAHB
- UPC

(when fully equipped)
Unit configured with standard features, pressure balanced control valve and hand held shower package.

MASSACHUSETTS ARCHITECTURAL

ACCESS BOARD

MAS

Confirm any requested loose accessories desired by circling the items on page one. Submittal drawing required for Prepackaged model. **NO MODIFICATIONS ACCEPTED.**

All built to order model configurations and submittal drawings must be ordered.

*With optional recess receiver flange, add 2"

This model included in the **PRAXIS QUALITY INSTALLATION ASSURANCE PROGRAM.**Important installation procedures **MUST** be followed for the fixture to be granted a warranty.

ATTENTION PLUMBING CONTRACTOR!!! THIS ORDER WILL NOT BE PROCESSED UNLESS THIS DOCUMENT IS SIGNED, DATED AND A CONTACT PHONE NUMBER OF THE PLUMBING CONTRACTOR IS PROVIDED. FOR ORDERS OF FOUR OR MORE UNITS, PARTICIPATION IN THE PRAXIS QUALITY INSTALLATION ASSURANCE PROGRAM IS MANDATORY FOR ACTIVATION OF PRODUCT WARRANTY.

Signed: CONTRACTOR Date: Contact Phone Number: CONTRACTOR

60" Gelcoat Tub Shower



Hamilton

ADA Tub Showers ONE-PIECE OPEN TOP GELCOAT

704A- NO M	ODIFICATIONS TO PACKAG	ES. FOR BUILT TO	ORDER UNIT, SELECT BAS	E UNIT AND ACCESSORIES.
PKG ONE-ADA	/ANSI/TAS: G 609	2 TS IBS		List: \$1945
18" APROI	V	SHIM		
HANDED B	Y VALVE WALL L/R	WHITE POL	YESTER GELCOAT FINIS	H
Factory In:	stalled Accessories (VAI	LVE/SHOWER KIT	NOT INCLUDED IN PH	(G1)
S-BAR	24" X 1.5" SMOOTH	SS		•
S-BAR	24" X 1.5" SMOOTH	SS		
S-BAR	24" X 1.5" SMOOTH	SS		
S-BAR	24" X 1.5" SMOOTH	SS		
S-BAR	24" X 1.5" SMOOTH	SS		
SEAT	27" X 15" WOODGR	AIN PHENOLIC F	OLD UP	
FOR ADA/ANSI/T	AS COMPLIANCE: SEAT A	T HEAD END OF 1	UB SHALL BE PROVIDEI	AND PERMANENTLY AND
CECHDELY MOLINI	ED INCTALLED ACCECCO	DIEC MIICT INCL	IDE. 94" VEDTICAL CDA	D DAD ON VALVE WALL 24"

FOR ADA/ANSI/TAS COMPLIANCE: SEAT AT HEAD END OF TUB SHALL BE PROVIDED AND PERMANENTLY AND SECURELY MOUNTED, INSTALLED ACCESSORIES MUST INCLUDE: 24" VERTICAL GRAB BAR ON VALVE WALL, 24" GRAB BAR ON VALVE WALL, TWO 24" GRAB BARS ON BACK WALL, 12" MIN. GRAB BAR ON HEAD WALL, PRESSURE BALANCING MIXING VALVE, HAND HELD SHOWER WITH SLIDE BAR, VACUUM BREAKER AND 60" HOSE. THE UNIT AND ACCESSORIES MUST BE INSTALLED PER ADA/ANSI/TAS AND PRAXIS INSTALLATION AND WARRANTY GIJIDELINES

WARRANTY GUID				
BUILD TO				
BASE UNIT 1:		List: \$824		
18" APRO	· · · · · · · · · · · · · · · · · · ·			
	y Valve Wall L/R			
Reinforce	d for Standard Accessories			
BASE UNIT OF	PTIONAL ACCESSORIES	List:		
FINISHES				
STANDARI	D FINISH- POLYESTER GELCOAT FINISH: WHITE, BONE, BISCUIT	\$0		
GRAB BARS				
S-BAR	24" X 1.5" SMOOTH SS	\$128		
S-BAR	24" X 1.25" SMOOTH WHITE	\$154		
STANDARD SE	ATS (ATTACHED OR REMOVABLE)			
SEAT	27" X 15" WOODGRAIN PHENOLIC FOLD UP ATTACHED	\$481		
SEAT	28" X 15" WHITE TRI FOLD REMOVABLE	\$434		
FACTORY MO	DIFICATIONS			
MOD	WHIRLPOOL SYSTEM WITH 3/4 HORSE POWER AND 4 JETS	\$562		
MOD	VALVE DRILLING - SPECIFY HOLE SIZE	\$56		
MOD	INSTALL STANDARD SYMMONS VALVE PACKAGE	\$633		
MOD	INSTALL HANS GROHE THERMOSTATIC VALVE PACKAGE (XLT)	\$501		
MOD	INSTALL POWERS VALVE PACKAGE (XLT)	\$656		
MOD	INSTALL 30" SLIDE BAR / HS KIT	\$411		
MOD	ARMORSHIELD P3 PROTECTION	\$149		
MOD	TUBGUARD P3 PROTECTION 60" TUB SHOWER	\$86		
MOD	2" STANDARD ROUGH (17" APRON)	\$56		
CURTAIN ROD	S			
ROD	CURTAIN ROD U CUP HOLDER PAIR	\$14		
ROD	1" OD 20 GAUGE SS	\$71		
ROD	1" OD 20 GAUGE WHITE	\$138		
FIELD INSTALLED ACCESSORIES				
LOOSE	CURTAIN HEAVY DUTY 66" X 72" WHITE VINYL	\$119		
LOOSE	TUBGUARD P3 PRO FIELD INST - STANDARD 60" TUB SHOWER	\$89		
ADDITIONAL ACC	CESSORIES AND SERVICES MAY BE AVAILABLE UPON REQUEST			



G 6092 TS IBS

PHOTOGRAPH AT LEFT
ILLUSTRATES PACKAGE ONE
(HANDED BY VALVE WALL LEFT)

Sanitary Grade Polyester Gelcoat Three Year Warranty

Primary Applications:

- Healthcare
- College Dormitory
- Hospitality
- Schools
- Assisted Living

WELL INFORMATION

WELL DEPTH: 11.25"	
WELL L TO R: 48"	
WELL FRONT TO BACK: 22.5"	
GALLONS TO OVERFLOW: 58	
SLOPE OF DRAIN: .375" per ft.	

704A	rev. 09/25/07
G 6092 TS I	
OD: 60" x 32.25" x 77.5"	
3" ABOVE FLOOR ROUGH	
WEIGHT: 170	
LOAD FACTOR: 1.13	
HANDED BY: VALVE WALL L/R	

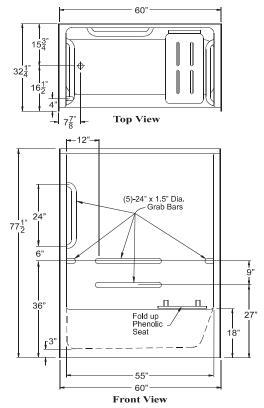
y. PR

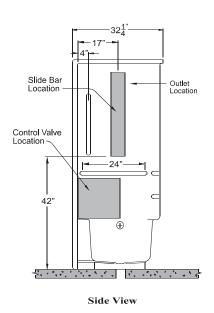
Special Notes: This unit complies with ANSI Z124.1, ICC/ ANSI A117.1, UPC, HUD, ASTM F462, ASTM E84, ADA, ABA, SBCCI, NAHB, UFAS. Warranty: Gelcoat models have a 3 year limited warranty. Acrylic models have a 5 year limited warranty. Pumps, parts, and accessories 1 year limited warranty. For further details please refer to the complete warranty section. Due to the nature of the materials, dimensions may vary +/- 1/2". DRAWING REQUEST MUST BE MADE FOR PACKAGE 2 DRAWING AND BULIT TO ORDER UNITS.

Hamilton Bathware/Praxis Companies, LLC.

PACKAGE ONE - ADA/ANSI/TAS G 6092 TS IBS

No modifications accepted (Packaged units only)

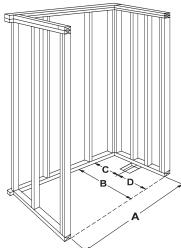




NOTE: Due to the nature of the materials, dimension may vary + - 1/2".

ADA/TAS COMPLIANCE REQUIREMENTS

For ADA/TAS compliance: seat securely mounted at head end, one horizontal grab bar mounted on the valve wall, two horizontal grab bars mounted on the back wall, one horizontal grab bar mounted on the head wall and one vertical grab bar mounted on the valve wall near the entry. Pressure balancing mixing valve, hand held shower with slide bar, vacuum breaker and 60" hose. Unit and accessories must be installed per ADA/TAS and Praxis guidlines.



FRAMING DIMENSIONS

Α	В	С	D
60 <u>1</u> "	32 <u>1</u> "	$15\frac{3}{4}$	$16\frac{1}{2}^{"}$

6" x 6" minimum opening in floor for drain connection

STANDARD FEATURES

- · High gloss gelcoat finish
- · One piece design
- · Phenolic fold up seat
- · Stainless steel grab bars

STANDARD CODES

- ANSI Z124.1
- ASTM F463
- ASTM E84
- SBCCI
- NAHB
- UPC

ADA CODES

- ICC/ANSI A117.1
- HUD/ADA
- UFAS
- TAS

(when fully equipped)

Unit configured with standard features, pressure balanced control valve and hand held shower package.

Confirm any requested loose accessories desired by circling the items on page one. Submittal drawing required for Prepackaged model. NO MODIFICATIONS ACCEPTED. All built to order model configurations and submittal drawings must be ordered.

UPC/SKU NUMBERS Left Hand Valve: _ __ Right Hand Valve:_

PLUMBING CONTRACTOR!!! THIS ORDER WILL NOT BE PROCESSED UNLESS THIS DOCUMENT IS SIGNED, DATED AND A CONTACT PHONE NUMBER OF THE PLUMBING CONTRACTOR IS PROVIDED.

CONTRACTOR Contact Phone Number: CONTRACTOR Signed: Date:

Customer Service: (800)-443-7269 Fax: (731)-925-0379

60" Gelcoat Tub/Shower



Hamilton

	IOWERS ONE-PIECE OPEN TOP GELCOAT DIFICATIONS TO PACKAGES. FOR BUILT TO ORDER UNIT, SELECT BASE UNIT	T AND ACCESSORIES
	G 6092 TS IBS MAS	List: \$1490
18" APRON	SHIM	2.010 41170
	VALVE WALL L/R WHITE POLYESTER GELCOAT FINISH	
	alled Accessories (VALVE/SHOWER KIT NOT INCLUDED IN PKG1)	
S-BAR	48" X 1.25" PEENED SS	
S-BAR	48" X 1.25" PEENED SS	
SEAT	28" X 15" WHITE TRI FOLD REMOVABLE	
FOR MAS COMPLIA	NCE: TRI FOLD REMOVABLE SEAT AT HEAD END OF TUB SHALL BE PR	OVIDED AND SECUREL
MOUNTED, INSTALL	ED ACCESSORIES MUST INCLUDE: TWO 48" PEENED OR TEXTURED G	GRAB BARS ON BACK
	ALANCING MIXING VALVE, HAND HELD SHOWER WITH SLIDE BAR, VA	
	ID ACCESSORIES INSTALLED PER MAS & PRAXIS INSTALLATION & W	ARRANTY GUIDELINES
BUILD TO	ORDER BASE PLUS ACCESSORIES	
BASE UNIT 1:	G 6092 TS I MAS	List: \$777
18" APRON	SHIM	
Handed by	Valve Wall L/R	
	for Standard Accessories	
BASE UNIT OPT	IONAL ACCESSORIES	List:
FINISHES		
STANDARD I	FINISH- POLYESTER GELCOAT FINISH: WHITE, BONE, BISCUIT	\$0
GRAB BARS		
S-BAR	48" X 1.25" PEENED SS	\$139
S-BAR	48" X 1.25" TEXTURED WHITE	\$329
STANDARD SEA		
SEAT	28" X 15" WHITE TRI FOLD REMOVABLE	\$434
FACTORY MODI		
MOD	WHIRLPOOL SYSTEM WITH 3/4 HORSE POWER AND 4 JETS	\$562
MOD	VALVE DRILLING - SPECIFY HOLE SIZE	\$56
MOD	INSTALL STANDARD SYMMONS VALVE PACKAGE	\$633
MOD	INSTALL HANS GROHE THERMOSTATIC VALVE PACKAGE (XLT)	\$501
MOD	INSTALL POWERS VALVE PACKAGE (XLT)	\$656
MOD	INSTALL 30" SLIDE BAR / HS KIT	\$411
MOD	ARMORSHIELD P3 PROTECTION	\$149
MOD	TUBGUARD P3 PROTECTION 60" TUB SHOWER	\$86
MOD	2" STANDARD ROUGH (17" APRON)	\$56
CURTAIN RODS		A
ROD	CURTAIN ROD U CUP HOLDER PAIR	\$14
ROD	1" OD 20 GAUGE SS	\$71
ROD	1" OD 20 GAUGE WHITE	\$138
FIELD INSTALLE		A110
LOOSE	CURTAIN HEAVY DUTY 66" X 72" WHITE VINYL	\$119



G 6092 TS IBS

PHOTOGRAPH AT LEFT
ILLUSTRATES PACKAGE ONE
(HANDED BY VALVE WALL LEFT)

Sanitary Grade Polyester Gelcoat Three Year Warranty

Primary Applications:

- Healthcare
- College Dormitory
- Hospitality
- Schools
- Assisted Living

WELL INFORMATION

WELL DEPTH: 11.25"
WELL L TO R: 48"
WELL FRONT TO BACK: 22.5"
GALLONS TO OVERFLOW: 58
SLOPE OF DRAIN: .375" per ft.

704B	rev. 09/25/07
G 6092 TS I MAS	
OD: 60" x 32.25" x 77.5"	
3" ABOVE FLOOR ROUGH	
WEIGHT: 170	
LOAD FACTOR: 1.13	
HANDED BY: VALVE WALL L/R	
· · · · · · · · · · · · · · · · · · ·	

Special Notes: This unit complies with MAS, ANSI Z124.1, NAHB, UPC, ASTM F462, ASTM E84.

ADDITIONAL ACCESSORIES AND SERVICES MAY BE AVAILABLE UPON REQUEST

TUBGUARD P3 PRO FIELD INST - STANDARD 60" TUB SHOWER

Warranty: Gelcoat models have a 3 year limited warranty. Acrylic models have a 5 year limited warranty. Pumps, parts, and accessories 1 year limited warranty. For further details please refer to the complete warranty section.

Due to the nature of the materials, dimensions may vary +/- 1/2".

LOOSE

DRAWING REQUEST MUST BE MADE FOR PACKAGE 2 DRAWING AND BULIT TO ORDER UNITS.



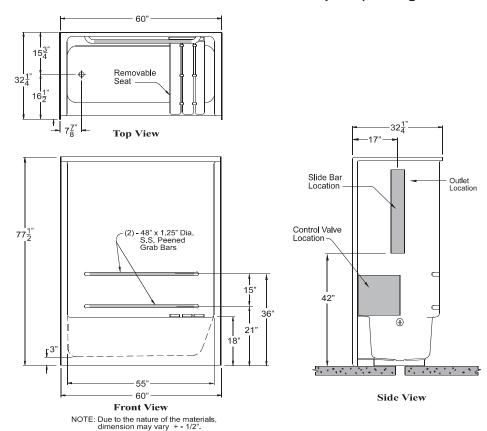
Hamilton Bathware/Praxis Companies, LLC.

435 Industrial Road, Savannah • Tennessee 38372 • Customer Service: 800.326.5489 • Fax: 888.246.0466 • www.hamiltonbathware.com

\$89

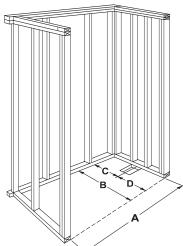
PACKAGE ONE - MAS G 6092 TS IBS MAS

No modifications accepted (Packaged units only)



MAS COMPLIANCE REQUIREMENTS

For MAS compliance installed accessories must include: Removable seat at head end, two peened horizontal grab bars on the back wall, pressure balancing mixing valve, hand held shower with 30" slide bar, vacuum breaker and 60" hose. Unit and accessories must be installed per MAS and Praxis guidlines.



FRAMING DIMENSIONS

Α	В	C	D
60 <u>1</u> "	32 <u>1</u> "	15 <u>3</u> "	16 <u>1</u> "

6" x 6" minimum opening in floor for drain connection

STANDARD FEATURES

- High gloss gelcoat finish
- One piece design
- Tri-fold Removable seat
- Stainless steel grab bars

STANDARD CODES

- ANSI Z124.1
- ASTM F463
- ASTM E84
- SBCCINAHB
- UPC

MASSACHUSETTS ARCHITECTURAL ACCESS BOARD

MAS

(when fully equipped)
Unit configured with standard
features, pressure balanced
control valve and hand held
shower package.

Confirm any requested loose accessories desired by circling the items on page one. Submittal drawing required for Prepackaged model. **NO MODIFICATIONS ACCEPTED.**

All built to order model configurations and submittal drawings must be ordered.

UPC/SKU NUMBERS Left Hand Valve: ______ Right Hand Valve: _____

ATTENTION PLUMBING CONTRACTOR!!! THIS ORDER WILL NOT BE PROCESSED UNLESS THIS DOCUMENT IS SIGNED, DATED AND A CONTACT PHONE NUMBER OF THE PLUMBING CONTRACTOR IS PROVIDED.

Signed: CONTRACTOR Date: Contact Phone Number: CONTRACTOR

Customer Service: (800)-443-7269 Fax: (731)-925-0379

60" Gelcoat Tub/Shower



Hamilton

ADA Tub Showers ONE-PIECE OPEN TOP GELCOAT

705A- NO MODIFICATION	S TO PACKAGES. FOR BUILT TO ORDER UNIT, SELECT	BASE UNIT AND ACCESSORIES.
PKG 1-ADA/ANSI/TAS:	G 3260 TS IBS	List: \$1945
18" APRON	SHIM	
HANDED BY VALVE WA	ALL L/R WHITE POLYESTER GELCOAT F	INISH
Factory Installed Acce	ssories (VALVE/SHOWER KIT NOT INCLUDED II	V PKG1)
S-BAR 24" X 1.5	5" SMOOTH SS	
S-BAR 24" X 1.5	5" SMOOTH SS	
S-BAR 24" X 1.5	5" SMOOTH SS	
S-BAR 24" X 1.5	5" SMOOTH SS	
S-BAR 24" X 1.5	5" SMOOTH SS	
SEAT 27" X 15	" WOODGRAIN PHENOLIC FOLD UP	
FOR ADA/ANSI/TAS COMPLIA	NCE: SEAT AT HEAD END OF TUB SHALL BE PROV	IDED AND PERMANENTLY AND

SECURELY MOUNTED, INSTALLED ACCESSORIES MUST INCLUDE: 24" VERTICAL GRAB BAR ON VALVE WALL, 24" GRAB BAR ON VALVE WALL, TWO 24" GRAB BARS ON BACK WALL, 12" MIN. GRAB BAR ON HEAD WALL, PRESSURE BALANCING MIXING VALVE, HAND HELD SHOWER WITH SLIDE BAR, VACUUM BREAKER AND 60" HOSE. THE UNIT AND ACCESSORIES MUST BE INSTALLED PER ADA/ANSI/TAS AND PRAXIS INSTALLATION AND WARRANTY GUIDELINES.

BUILD TO				
BASE UNIT 1:	G 3260 TS I	List: \$824		
18" APRO	N SHIM			
Handed b	y Valve Wall L/R			
Reinforced	for Standard Accessories			
BASE UNIT OP	TIONAL ACCESSORIES	List:		
FINISHES				
STANDARD) FINISH- POLYESTER GELCOAT FINISH: WHITE, BONE, BISCUIT	\$0		
GRAB BARS				
S-BAR	24" X 1.5" SMOOTH SS	\$128		
S-BAR	24" X 1.25" SMOOTH WHITE	\$154		
STANDARD SE	ATS (ATTACHED OR REMOVABLE)			
SEAT	27" X 15" WOODGRAIN PHENOLIC FOLD UP ATTACHED	\$481		
SEAT	28" X 15" WHITE TRI FOLD REMOVABLE	\$434		
FACTORY MOI	DIFICATIONS			
MOD	WHIRLPOOL SYSTEM WITH 3/4 HORSE POWER AND 4 JETS	\$562		
MOD	VALVE DRILLING - SPECIFY HOLE SIZE	\$56		
MOD	INSTALL STANDARD SYMMONS VALVE PACKAGE	\$633		
MOD	INSTALL HANS GROHE THERMOSTATIC VALVE PACKAGE (XLT)	\$501		
MOD	INSTALL POWERS VALVE PACKAGE (XLT)	\$656		
MOD	INSTALL 30" SLIDE BAR / HS KIT	\$411		
MOD	ARMORSHIELD P3 PROTECTION	\$149		
MOD	TUBGUARD P3 PROTECTION 60" TUB SHOWER	\$86		
CURTAIN ROD				
ROD	CURTAIN ROD U CUP HOLDER PAIR	\$14		
ROD	1" OD 20 GAUGE SS	\$71		
ROD	1" OD 20 GAUGE WHITE	\$138		
FIELD INSTALLED ACCESSORIES				
LOOSE	CURTAIN HEAVY DUTY 66" X 72" WHITE VINYL	\$119		
LOOSE	TUBGUARD P3 PRO FIELD INST - STANDARD 60" TUB SHOWER	\$89		
ADDITIONAL ACC	ESSORIES AND SERVICES MAY BE AVAILABLE UPON REQUEST	·		



G 3260 TS IBS

PHOTOGRAPH AT LEFT
ILLUSTRATES PACKAGE ONE
(HANDED BY VALVE WALL RIGHT)

Sanitary Grade Polyester Gelcoat Three Year Warranty

Primary Applications:

- Healthcare
- College Dormitory
- Hospitality
- Schools
- Assisted Living

WELL	INI	EO	DM	ATI	ON
VVELL	11111		PS // VII /		\sim 1 $^{\circ}$

WELL DEPTH: 9.5"
WELL L TO R: 48"
WELL FRONT TO BACK: 18"
GALLONS TO OVERFLOW: 42
SLOPE OF DRAIN: .375" per ft.

705A	rev. 09/25/07
G 3260 TS I	
OD: 60" x 32.375" x 76.75"	
4.125" ABOVE FLOOR ROUGH	
WEIGHT: 170	
LOAD FACTOR: 1.13	
HANDED BY: VALVE WALL L/R	

Special Notes: This unit complies with ANSI Z124.1, ICC/ ANSI A117.1, UPC, HUD, ASTM F462, ASTM E84, ADA, ABA, SBCCI, NAHB, UFAS. Warranty: Gelcoat models have a 3 year limited warranty. Acrylic models have a 5 year limited warranty. Pumps, parts, and accessories 1 year limited warranty. For further details please refer to the complete warranty section. Due to the nature of the materials, dimensions may vary +/- 1/2".

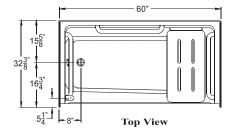
DRAWING REQUEST MUST BE MADE FOR PACKAGE 2 DRAWING AND BULIT TO ORDER UNITS.

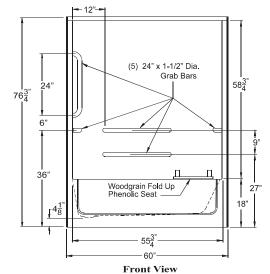


Hamilton Bathware/Praxis Companies, LLC.

PACKAGE ONE - ADA/ANSI/TAS G 3260 TS IBS

No modifications accepted (Packaged units only)





Slide Bar Location

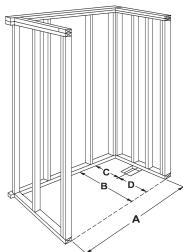
Control Valve Location

Side View

NOTE: Due to the nature of the materials, dimension may vary + - 1/2".

ADA/TAS COMPLIANCE REQUIREMENTS

For ADA/TAS compliance: seat securely mounted at head end, one horizontal grab bar mounted on the valve wall, two horizontal grab bars mounted on the back wall, one horizontal grab bar mounted on the head wall and one vertical grab bar mounted on the valve wall near the entry. Pressure balancing mixing valve, hand held shower with slide bar, vacuum breaker and 60" hose. Unit and accessories must be installed per ADA/TAS and Praxis guidlines.



FRAMING DIMENSIONS

Α	В	С	D
60 <u>1</u> "	32 <u>3</u> "	15 <u>5</u> "	16 <u>3</u> "

6" x 6" minimum opening in floor for drain connection

STANDARD FEATURES

- · High gloss gelcoat finish
- One piece design
- Phenolic fold up seat
- Stainless steel grab bars

STANDARD CODES

- ANSI Z124.1
- ASTM F463
- ASTM E84
- SBCCI
- NAHB
- UPC

ADA CODES

- ICC/ANSI A117.1
- HUD/ADA
- UFAS
- TAS

(when fully equipped)

Unit configured with standard features, pressure balanced control valve and hand held shower package.

Confirm any requested loose accessories desired by circling the items on page one. Submittal drawing required for Prepackaged model. **NO MODIFICATIONS ACCEPTED.**

All built to order model configurations and submittal drawings must be ordered.

UPC/SKU NUMBERS Left Hand Valve: ______ Right Hand Valve: _____

ATTENTION PLUMBING CONTRACTOR!!! THIS ORDER WILL NOT BE PROCESSED UNLESS THIS DOCUMENT IS SIGNED, DATED AND A CONTACT PHONE NUMBER OF THE PLUMBING CONTRACTOR IS PROVIDED.

Signed: CONTRACTOR Date: Contact Phone Number: CONTRACTOR

Customer Service: (800)-443-7269 Fax: (731)-925-0379

60" Gelcoat Tub/Shower



Hamilton

MAS Tub Showers ONE-PIECE OPEN TOP GELCOAT

705B- NO MODIFICATIONS TO PACKAGES. FOR BUILT TO ORDER UNIT, SE	LECT BASE UNIT AND ACCESSORIES.
PKG 1-MAS: G 3260 TS IBS MAS	List: \$1490
18" APRON SHIM	
HANDED BY VALVE WALL L/R WHITE POLYESTER GELCO	DAT FINISH
Factory Installed Accessories (VALVE/SHOWER KIT NOT INCLUD	ED IN PKG1)
S-BAR 48" X 1.25" PEENED SS	
S-BAR 48" X 1.25" PEENED SS	
SEAT 28" X 15" WHITE TRI FOLD REMOVABLE	
FOR MAS COMPLIANCE: TRI FOLD REMOVABLE SEAT AT HEAD END OF TUB	SHALL BE PROVIDED AND SECURELY
MOUNTED, INSTALLED ACCESSORIES MUST INCLUDE: TWO 48" PEENED O	OR TEXTURED GRAB BARS ON BACK
WALL, PRESSURE BALANCING MIXING VALVE, HAND HELD SHOWER WITH	SLIDE BAR, VACUUM BREAKER AND
60" HOSE. UNIT AND ACCESSORIES INSTALLED PER MAS & PRAXIS INSTA	LLATION & WARRANTY GUIDELINES.
RILLID TO ORDER RASE PLUS ACCESSO	RIFC

GRAB BARS ON BACK		
WALL, PRESSURE BALANCING MIXING VALVE, HAND HELD SHOWER WITH SLIDE BAR, VACUUM BREAKER AND		
ARRANTY GUIDELINES.		
List: \$777		
List:		
\$0		
\$136		
\$157		
\$139		
\$329		
\$434		
\$562		
\$56		
\$633		
\$501		
\$656		
\$411		
\$149		
\$86		
\$14		

PHOTOGRAPH AT LEFT
ILLUSTRATES PACKAGE ONE
(HANDED BY VALVE WALL RIGHT)

Sanitary Grade Polyester Gelcoat Three Year Warranty

Primary Applications:

- Healthcare
- College Dormitory
- Hospitality
- Schools
- Assisted Living

WELL INFORMATION

WELL DEPTH: 9.5"	
WELL L TO R: 48"	
WELL FRONT TO BACK: 18"	
GALLONS TO OVERFLOW: 42	
SLOPE OF DRAIN: .375" per ft.	

705B	rev. 09/25/07
G 3260 TS I MAS	
OD: 60" x 32.375" x 76.75"	
4.125" ABOVE FLOOR ROUGH	
WEIGHT: 170	
LOAD FACTOR: 1.3	
HANDED BY: VALVE WALL L/R	

*UNIT IS NOT AVAILABLE IN THE SOUTHERN MARKET. SEE COMPARABLE UNIT G 6092 TS MAS.

TUBGUARD P3 PRO FIELD INST - STANDARD 60" TUB SHOWER

CURTAIN HEAVY DUTY 66" X 72" WHITE VINYL

ADDITIONAL ACCESSORIES AND SERVICES MAY BE AVAILABLE UPON REQUEST

Special Notes: This unit complies with MAS, ANSI Z124.1, NAHB, UPC, ASTM F462, ASTM E84.

Warranty: Gelcoat models have a 3 year limited warranty. Acrylic models have a 5 year limited warranty. Pumps, parts, and accessories 1 year limited warranty. For further details please refer to the complete warranty section.

Due to the nature of the materials, dimensions may vary +/- 1/2".

1" OD 20 GAUGE SS

1" OD 20 GAUGE WHITE

ROD

ROD

LOOSE

LOOSE

FIELD INSTALLED ACCESSORIES

DRAWING REQUEST MUST BE MADE FOR PACKAGE 2 DRAWING AND BULIT TO ORDER UNITS.



Hamilton Bathware/Praxis Companies, LLC.

435 Industrial Road, Savannah • Tennessee 38372 • Customer Service: 800.326.5489 • Fax: 888.246.0466 • www.hamiltonbathware.com

\$71

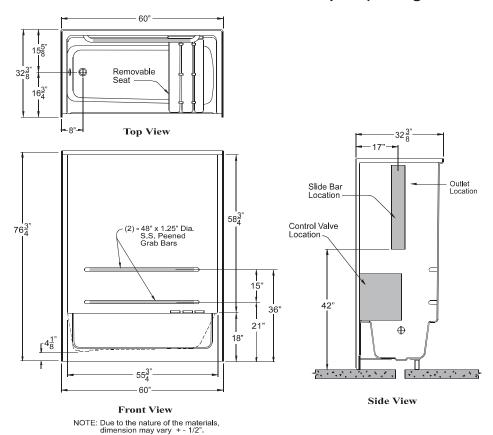
\$138

\$119

\$89

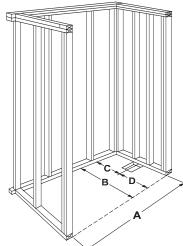
PACKAGE ONE - MAS G 3260 TS IBS MAS

No modifications accepted (Packaged units only)



MAS COMPLIANCE REQUIREMENTS

For MAS compliance installed accessories must include: Removable seat at head end, two peened horizontal grab bars on the back wall, pressure balancing mixing valve, hand held shower with 30" slide bar, vacuum breaker and 60" hose. Unit and accessories must be installed per MAS and Praxis guidlines.



FRAMING DIMENSIONS

Α	В	С	D
60 <u>1</u> "	32 <u>3"</u>	15 <u>5</u> "	$16\frac{3}{4}$

6" x 6" minimum opening in floor for drain connection

STANDARD FEATURES

- High gloss gelcoat finish
- One piece design
- Tri-fold Removable seat
- Stainless steel grab bars

STANDARD CODES

- ANSI Z124.1
- ASTM F463
- ASTM E84
- SBCCI
- NAHB
- UPC

MASSACHUSETTS ARCHITECTURAL ACCESS BOARD

MAS

(when fully equipped)
Unit configured with standard
features, pressure balanced
control valve and hand held
shower package.

Confirm any requested loose accessories desired by circling the items on page one. Submittal drawing required for Prepackaged model. **NO MODIFICATIONS ACCEPTED.** All built to order model configurations and submittal drawings must be ordered.

UPC/SKU NUMBERS Left Hand Valve: _____ Right Hand Valve:____

ATTENTION PLUMBING CONTRACTOR!!! THIS ORDER WILL NOT BE PROCESSED UNLESS THIS DOCUMENT IS SIGNED, DATED AND A CONTACT PHONE NUMBER OF THE PLUMBING CONTRACTOR IS PROVIDED.

Signed: CONTRACTOR Date: Contact Phone Number: CONTRACTOR

Customer Service: (800)-443-7269 Fax: (731)-925-0379

62" Gelcoat Shower



Hamilton

ADA / ANSI Roll-In Showers ONE-PIECE GELCOAT

706A- NO MODIFICATIONS TO PACKAGES. FOR BUILT TO ORDER UNIT, SELECT	
PKG ONE-ADA/ANSI: G 6239 IBS	List: \$1950
.75" NO RÉCESS BF THRESHOLD MUDSET	
Handed by SEAT L/R WHITE POLYESTER GELCOAT F	INISH
Factory Installed Accessories (VALVE/SHOWER KIT NOT INCLUDED IN	I PKG1)
L-BAR 37" X 33" X 1.5" SMOOTH SS	
SEAT 32" X 21" FRAMELESS WHITE HDPE FOLD UP	
FOR ADA/ANSI COMPLIANCE WITH SEAT: INSTALLED ACCESSORIES MUST INCLU	
BALANCING MIXING VALVE, HAND HELD SHOWER WITH SLIDE BAR (BACK WALI	L, WITH IN REACH OF SEATED
USER), VACUUM BREAKER AND 60" HOSE. UNIT AND ACCESSORIES INSTALLED	PER ADA/ANSI & PRAXIS
INSTALLATION & WARRANTY GUIDELINES.	
PKG TWO-ADA/ANSI: G 6239 IB	List: \$1308
.75" NO RÉCESS BF THRESHOLD MUDSET	·
.75" NO RÉCESS BF THRESHOLD MUDSET Handed by CENTER DRAIN WHITE POLYESTER GELCOAT F	INISH
.75" NO RÉCESS BF THRESHOLD MUDSET Handed by CENTER DRAIN WHITE POLYESTER GELCOAT F Factory Installed Accessories (VALVE/SHOWER KIT NOT INCLUDED IN	INISH I PKG2)
.75" NO RÉCESS BF THRESHOLD MUDSET Handed by CENTER DRAIN WHITE POLYESTER GELCOAT F Factory Installed Accessories (VALVE/SHOWER KIT NOT INCLUDED IN U-BAR 33.5" X 60.5" 33.5" X 1.5" SMOOTH SS W/ CENTER FI	INISH I PKG2) ANGE
.75" NO RÉCESS BF THRESHOLD MUDSET Handed by CENTER DRAIN WHITE POLYESTER GELCOAT F Factory Installed Accessories (VALVE/SHOWER KIT NOT INCLUDED IN U-BAR 33.5" X 60.5" 33.5" X 1.5" SMOOTH SS W/ CENTER FI FOR ADA/ANSI COMPLIANCE LESS SEAT:INSTALLED ACCESSORIES MUST INCLUI	INISH I PKG2) LANGE DE: U-BAR, PRESSURE
.75" NO RÉCESS BF THRESHOLD MUDSET Handed by CENTER DRAIN WHITE POLYESTER GELCOAT F Factory Installed Accessories (VALVE/SHOWER KIT NOT INCLUDED IN U-BAR 33.5" X 60.5" 33.5" X 1.5" SMOOTH SS W/ CENTER FI FOR ADA/ANSI COMPLIANCE LESS SEAT:INSTALLED ACCESSORIES MUST INCLUI BALANCING MIXING VALVE, HAND HELD SHOWER WITH SLIDE BAR (ON ANY W.	INISH I PKG2) LANGE DE: U-BAR, PRESSURE ALL), VACUUM BREAKER AND
.75" NO RÉCESS BF THRESHOLD MUDSET Handed by Center Drain White Polyester Gelcoat F Factory Installed Accessories (VALVE/SHOWER KIT NOT INCLUDED IN U-BAR 33.5" X 60.5" 33.5" X 1.5" SMOOTH SS W/ CENTER FI FOR ADA/ANSI COMPLIANCE LESS SEAT:INSTALLED ACCESSORIES MUST INCLUE BALANCING MIXING VALVE, HAND HELD SHOWER WITH SLIDE BAR (ON ANY W. 60" HOSE. UNIT AND ACCESSORIES INSTALLED PER ADA/ANSI & PRAXIS INSTA	INISH I PKG2) LANGE DE: U-BAR, PRESSURE ALL), VACUUM BREAKER AND
.75" NO RÉCESS BF THRESHOLD MUDSET Handed by CENTER DRAIN WHITE POLYESTER GELCOAT F Factory Installed Accessories (VALVE/SHOWER KIT NOT INCLUDED IN U-BAR 33.5" X 60.5" 33.5" X 1.5" SMOOTH SS W/ CENTER FI FOR ADA/ANSI COMPLIANCE LESS SEAT:INSTALLED ACCESSORIES MUST INCLUI BALANCING MIXING VALVE, HAND HELD SHOWER WITH SLIDE BAR (ON ANY W.	INISH I PKG2) LANGE DE: U-BAR, PRESSURE ALL), VACUUM BREAKER AND

GUIDELINES.		
BUILD TO	ORDER BASE PLUS ACCESSORIES	
BASE UNIT 1:	G 6239 I	List: \$978
	HRESHOLD HEIGHT MUDSET Handed by CENTER DRAI	N OR SEAT L/R
Reinforced	for Standard Accessories	•
BASE UNIT OP	TIONAL ACCESSORIES	List:
FINISHES		
STANDARD	FINISH- POLYESTER GELCOAT FINISH: WHITE, BONE, BISCUIT	\$0
GRAB BARS		
L-BAR	37" X 33" X 1.5" SMOOTH SS	\$224
L-BAR	37" X 33" X 1.25" SMOOTH WHITE CC	\$235
U-BAR	33.5" X 60.5" 33.5" X 1.5" SMOOTH SS W/ CENTER FLANGE	\$386
U-BAR	33.5" X 60.5" 33.5" X 1.25" SMOOTH WHITE W/ CENTER FLANGE	\$487
INSIDE CURTAI	IN LINE SEATS (REVISED ADA-ABA 2004)	
SEAT	32" X 21" FRAMELESS WHITE HDPE FOLD UP	\$747
SEAT	32" X 21" FRAMELESS WHITE PADDED FOLD UP	\$747
SEAT	32" X 21" FRAMELESS WOODGRAIN PHENOLIC FOLD UP	\$747
FACTORY MOD		
MOD	VALVE DRILLING - SPECIFY HOLE SIZE	\$56
MOD	2" BF THRESHOLD	\$0
MOD	.75" NO RECESS BF THRESHOLD	\$111
MOD	INSTALL STANDARD SYMMONS VALVE PACKAGE	\$633
MOD	INSTALL HANS GROHE THERMOSTATIC VALVE PACKAGE (XLT)	\$501
MOD	INSTALL POWERS VALVE PACKAGE (XLT)	\$656
MOD	INSTALL 30" SLIDE BAR / HS KIT	\$411
MOD	ARMORSHIELD P3 PROTÉCTION	\$149
MOD	TUBGUARD P3 PROTECTION 60" X 36" BF	\$86
CURTAIN RODS		
ROD	CURTAIN ROD U CUP HOLDER PAIR	\$14
ROD	1" OD 20 GAUGE SS	\$71
ROD	1" OD 20 GAUGE WHITE	\$138
	ED ACCESSORIES	
LOOSE	CURTAIN PREMIUM 66" X 72" WHITE NYLON WTD	\$180
LOOSE	CURTAIN HEAVY DUTY 66" X 72" WHITE VINYL WTD	\$119
LOOSE	TUBGUARD P3 PRO FIELD INST 60" X 36" BF	\$74
ADDITIONAL ACC	ESSORIES AND SERVICES MAY BE AVAILABLE UPON REQUEST	



G 6239 IBS

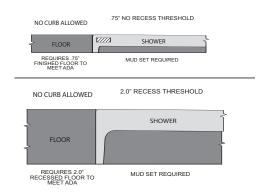
PHOTOGRAPH AT LEFT ILLUSTRATES PACKAGE ONE (HANDED BY SEAT LEFT)

Sanitary Grade Polyester Gelcoat Three Year Warranty

Primary Applications:

- Healthcare
- College Dormitory
- Hospitality
- Schools
- Public Buildings

ADA Roll-In Shower Threshold Requirements:



706A	rev. 09/25/07
G 6239 I	
OD: 62" x 39.5" x 78.75"	
ID: 60" x 36" CENTER POINT	
WEIGHT: 200	
LOAD FACTOR: 2	
HANDED BY: CENTER DRAIN OR SE	AT L/R



Special Notes: This unit complies with ANSI Z124.2, ICC/ ANSI A117.1, UPC, HUD, ASTM F462, ASTM E84, ADA, ABA, SBCCI, NAHB, UFAS. Warranty: Gelcoat models have a 3 year limited warranty. Acrylic models have a 5 year limited warranty. Pumps, parts, and accessories 1 year limited warranty. For further details please refer to the complete warranty section. limited warranty. For rurtner details prease role to the source.

Due to the nature of the materials, dimensions may vary +/- 1/2".

DRAWING DEOLIEST MUST BE MADE FOR PACKAGE 2 DRAWING AND BULIT TO ORDER UNITS.

Hamilton Bathware/Praxis Companies, LLC.

435 Industrial Road, Savannah • Tennessee 38372 • Customer Service: 800.326.5489 • Fax: 888.246.0466 • www.hamiltonbathware.com

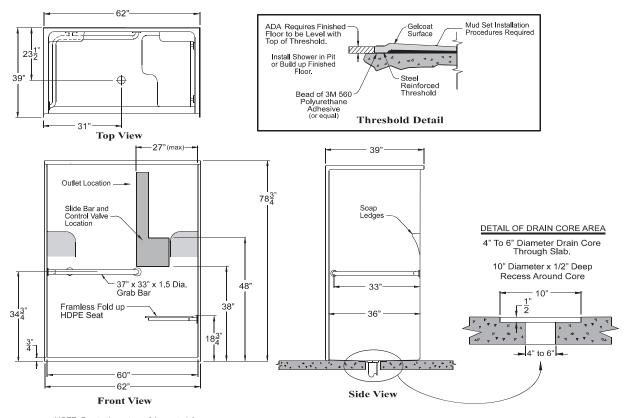
Product Availability Hamilton Northeast STD-STANDARD LEADTD 6 WE load

Product Availability Hamilton Mid-America

Product Availability Hamilton South oad. STD-STANDARD LEADTIME

PACKAGE ONE - ADA/ANSI G 6239 IBS

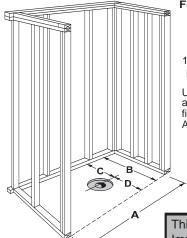
No modifications accepted (Packaged units only)



NOTE: Due to the nature of the materials dimension may vary + - 1/2"

ADA COMPLIANCE REQUIREMENTS

For ADA compliance with seat: Installed accessories must include: horizontal L-grab bar, L-shaped fold up seat, pressure balancing mixing valve, hand shower with slide bar (on back wall within reach of seated user), vacuum breaker and 60" hose. Unit and accessories installed per ADA and Praxis guidlines.



FRAMING DIMENSIONS

Α	В	С	D
62 <u>1</u> "	39"	23 <u>1</u> "	15 <u>1</u> "

10" Diameter x 1/2" Deep Recess Around Drain Core

Unit must be installed into a recessed pit -or- build up finished floor to comply with ADA threshold guidelines.

STANDARD FEATURES

- · High gloss gelcoat finish
- Low threshold entry
- Molded soap dishes
- · HDPE fold up seat
- Stainless steel grab bar

STANDARD CODES

- ANSI Z124.2
- ASTM F463 - ASTM E84
- SBCCI
- NAHB
- UPC

ADA CODES

- ICC/ANSI A117.1
- · HUD/ADA
- UFAS

(when fully equipped)

Unit configured with standard features, pressure balanced control valve and hand held shower package.

Confirm any requested loose accessories desired by circling the items on page one. Submittal drawing required for Prepackaged model. NO MODIFICATIONS ACCEPTED.

All built to order model configurations and submittal drawings must be ordered.

UPC/SKU NUMBERS Left Hand Valve: Right Hand Valve:

This model included in the PRAXIS QUALITY INSTALLATION ASSURANCE PROGRAM. Important installation procedures MUST be followed for the fixture to be granted a warranty.

ATTENTION PLUMBING CONTRACTOR!!! THIS ORDER WILL NOT BE PROCESSED UNLESS THIS DOCUMENT IS SIGNED. DATED AND A CONTACT PHONE NUMBER OF THE PLUMBING CONTRACTOR IS PROVIDED. FOR ORDERS OF FOUR OR MORE UNITS, PARTICIPATION IN THE PRAXIS QUALITY INSTALLATION ASSURANCE PROGRAM IS MANDATORY FOR ACTIVATION OF PRODUCT WARRANTY.

Signed:	CONTRACTOR	Date:		Contact Phone Number:	CONTRACTOR
---------	------------	-------	--	-----------------------	------------

62" Gelcoat Shower



Hamilton

MAS Roll-In Showers ONE-PIECE GELCOAT

706B- NO M	IODIFICATIONS TO PACKAGES. FOR BUILT TO ORDER UNIT, SELECT BASE	UNIT AND ACCESSORIES.
PKG ONE-MA	S: G 6239 IBS MAS	List: \$1951
	RECESS BF THRESHOLD MUDSET	· · · · · · · · · · · · · · · · · · ·
Handed b	DY SEAT L/R WHITE POLYESTER GELCOAT FINISH	1
Factory In	nstalled Accessories (VALVE/SHOWER KIT NOT INCLUDED IN PKC	G1)
L-BAR	37" X 33" X 1.25" PEENED SS	,
SEAT	32" X 21" FRAMELESS WHITE PADDED FOLD UP	
FOR MAS COMPL	IANCE WITH SEAT: NO CURB ALLOWED, INSTALLED ACCESSORIES M	IUST INCLUDE: PEENED OR
TEXTURED L-BAR,	, PADDED L-SEAT, PRESSURE BALANCING MIXING VALVE, HAND HEL	D SHOWER WITH SLIDE BAR
(BACK WALL, WIT	TH IN REACH OF SEATED USER), VACUUM BREAKER AND 60" HOSE.	. UNIT AND ACCESSORIES
INSTALLED PER N	MAS & PRAXIS INSTALLATION & WARRANTY GUIDELINES.	
BUILD TO		
	G 6239 I MAS	List: \$978
	THRESHOLD HEIGHT MUDSET	
Handed b	y SEAT L/R	
	d for Standard Accessories	
BASE UNIT OF	PTIONAL ACCESSORIES	List:
FINISHES		
STANDARI	D FINISH- POLYESTER GELCOAT FINISH: WHITE, BONE, BISCUIT	\$0
GRAB BARS		_
L-BAR	37" X 33" X 1.25" PEENED SS	\$225
L-BAR	37" X 33" X 1.25" TEXTURED WHITE CC	\$291
INSIDE CURTA	AIN LINE SEATS (REVISED ADA-ABA 2004)	_
SEAT	32" X 21" FRAMELESS WHITE PADDED FOLD UP	\$747
FACTORY MO	DIFICATIONS	
MOD	VALVE DRILLING - SPECIFY HOLE SIZE	\$56
MOD	2" BF THRESHOLD	\$0
MOD	.75" NO RECESS BF THRESHOLD	\$111
MOD	INSTALL STANDARD SYMMONS VALVE PACKAGE	\$633
MOD	INSTALL HANS GROHE THERMOSTATIC VALVE PACKAGE (XLT)	\$501
MOD	INSTALL POWERS VALVE PACKAGE (XLT)	\$656
MOD	INSTALL 30" SLIDE BAR / HS KIT	\$411
MOD	ARMORSHIELD P3 PROTECTION	\$149
MOD	TUBGUARD P3 PROTECTION 60" X 36" BF	\$86
CURTAIN ROD		
ROD	CURTAIN ROD U CUP HOLDER PAIR	\$14
ROD	1" OD 20 GAUGE SS	\$71
ROD	1" OD 20 GAUGE WHITE	\$138
	LED ACCESSORIES	
LOOSE	CURTAIN PREMIUM 66" X 72" WHITE NYLON WTD	\$180
LOOSE	CURTAIN HEAVY DUTY 66" X 72" WHITE VINYL WTD	\$119
LOOSE	TUBGUARD P3 PRO FIELD INST 60" X 36" BF	\$74
ADDITIONAL ACC	CESSORIES AND SERVICES MAY BE AVAILABLE UPON REQUEST	

Special Notes: This unit complies with MAS, ANSI Z124.2, NAHB, UPC, ASTM F462, ASTM E84. Warranty: Gelcoat models have a 3 year limited warranty. Acrylic models have a 5 year limited warranty. Pumps, parts, and accessories 1 year limited warranty. For further details please refer to the complete warranty section.

Due to the nature of the materials, dimensions may vary +/- 1/2".

DRAWING REQUEST MUST BE MADE FOR PACKAGE 2 DRAWING AND BULIT TO ORDER UNITS.



70 / D

G 6239 IBS MAS

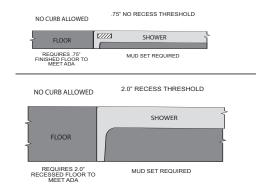
PHOTOGRAPH AT LEFT **ILLUSTRATES PACKAGE ONE** (HANDED BY SEAT LEFT)

Sanitary Grade Polyester Three Year Warranty

Primary Applications:

- Healthcare
- College Dormitory
- Hospitality
- Schools
- Assisted Living

MAS Roll-In Shower Threshold Requirements:



	706B rev. 09/25/0	/
	G 6239 I MAS	
	OD: 62" x 39.5" x 78.75"	
	ID: 60" x 36" CENTER POINT	
	WEIGHT: 200	
	LOAD FACTOR: 2	
	HANDED BY: CENTER DRAIN OR SEAT L/R	
Т		

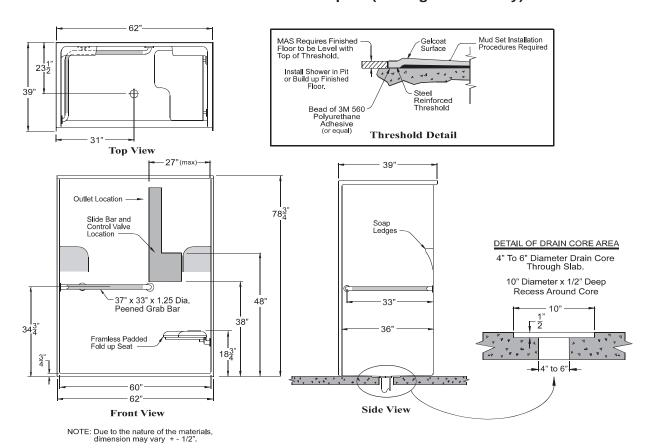


00 /05 /07

Hamilton Bathware/Praxis Companies, LLC.

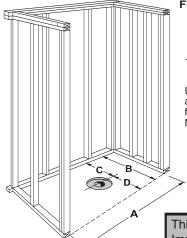
PACKAGE ONE - MAS G 6239 IBS MAS

No modifications accepted (Packaged units only)



MAS COMPLIANCE REQUIREMENTS

For MAS compliance with seat: Installed accessories must include: L-shaped padded fold up seat, horizontal peened L-grab bar, pressure balancing mixing valve, hand held shower with 30" slide bar (on back wall within reach of seated user), vacuum breaker and 60" hose. Unit and accessories must be installed per MAS and Praxis guidelines.



FRAMING DIMENSIONS

Α	В	С	D
62 <u>1</u> "	39"	$23\frac{1}{2}$	15 <u>1</u> "

10" Diameter x 1/2" Deep Recess Around Drain Core

Unit must be installed into a recessed pit -or- build up finished floor to comply with MAS threshold guidelines.

STANDARD FEATURES

- High gloss gelcoat finish
- Low threshold entry
- Molded soap dishes
- Padded fold up seat
- Stainless steel grab bars

• ANSI Z124.2

- ANSI Z 124.
- ASTM F463ASTM E84
- SBCCI
- NAHB
- UPC

1 |

(when fully equipped)
Unit configured with standard
features, pressure balanced

MASSACHUSETTS ARCHITECTURAL

ACCESS BOARD

MAS

features, pressure balanced control valve and hand held shower package.

Confirm any requested loose accessories desired by circling the items on page one. Submittal drawing required for Prepackaged model. **NO MODIFICATIONS ACCEPTED.**

All built to order model configurations and submittal drawings must be ordered.

UPC/SKU NUMBERS Left Hand Valve: _____ Right Hand Valve:_____

This model included in the **PRAXIS QUALITY INSTALLATION ASSURANCE PROGRAM.**Important installation procedures **MUST** be followed for the fixture to be granted a warranty.

ATTENTION PLUMBING CONTRACTOR!!! THIS ORDER WILL NOT BE PROCESSED UNLESS THIS DOCUMENT IS SIGNED, DATED AND A CONTACT PHONE NUMBER OF THE PLUMBING CONTRACTOR IS PROVIDED. FOR ORDERS OF FOUR OR MORE UNITS, PARTICIPATION IN THE PRAXIS QUALITY INSTALLATION ASSURANCE PROGRAM IS MANDATORY FOR ACTIVATION OF PRODUCT WARRANTY.

Signed:	CONTRACTOR	Date:		Contact Phone Number:	CONTRACTOR
---------	------------	-------	--	-----------------------	------------

62" Gelcoat Shower



Hamilton

ADA / ANSI Roll-In Showers ONE-PIECE GELCOAT

707A- NO MODIFICATIONS TO PACKAGES. FOR BUILT TO ORDER UNIT, SELECT BASE UN	IT AND ACCESSORIES.
PKG ONE-ADA/ANSI: G 6233 IBS	List: \$1899
.75" NO RÉCESS BF THRESHOLD MUDSET	
Handed by SEAT L/R WHITE POLYESTER GELCOAT FINISH	
Factory Installed Accessories (VALVE/SHOWER KIT NOT INCLUDED IN PKG1)	
L-BAR 27" x 37" x 1.5" SMOOTH SS	
SEAT 26" X 21" FRAMELESS WHITE HDPE	
FOR ADA/ANSI COMPLIANCE WITH SEAT: INSTALLED ACCESSORIES MUST INCLUDE: L-SE	AT, L-BAR, PRESSURE
BALANCING MIXING VALVE, HAND HELD SHOWER WITH SLIDE BAR (BACK WALL, WITH I	N REACH OF SEATED
USER), VACUUM BREAKER AND 60" HOSE. UNIT AND ACCESSORIES INSTALLED PER ADA	A/ANSI & PRAXIS
INSTALLATION & WARRANTY GUIDELINES.	
PKG TWO-ADA/ANSI: G 6233 IB	List: \$1274
.75" NO RECESS BF THRESHOLD MUDSET	
Handed by CENTER DRAIN WHITE POLYESTER GELCOAT FINISH	
Factory Installed Accessories (VALVE/SHOWER KIT NOT INCLUDED IN PKG2)	
U-BAR 27" X 60" X 27" X 1.5" SMOOTH SS W/ CENTER FLANGE	D DDECCUDE
FOR ADA/ANSI COMPLIANCE LESS SEAT:INSTALLED ACCESSORIES MUST INCLUDE: U-BAI	K, PKESSUKE
BALANCING MIXING VALVE, HAND HELD SHOWER WITH SLIDE BAR (ON ANY WALL), VA	LUUM BKEAKEK AND
60" HOSE. UNIT AND ACCÉSSORIES INSTALLED PER ADA/ANSI & PRAXIS INSTALLÁTION	I & WAKKANIY
GUIDELINES.	
BUILD TO ORDER BASE PLUS ACCESSORIES	
BASE UNIT 1: G 6233 I	List: \$957
SPECIFY THRESHOLD HEIGHT MUDSET Handed by CENTER D	RAIN OR SEAT L/R
Reinforced for Standard Accessories	
RASE LINIT OPTIONAL ACCESSORIES	lict•

Ш			
И			
и			1
1	_		
	_		

G 6233 IBS

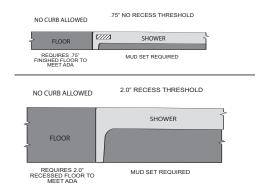
PHOTOGRAPH AT LEFT
ILLUSTRATES PACKAGE ONE
(HANDED BY SEAT LEFT)

Sanitary Grade Polyester Gelcoat Three Year Warranty

Primary Applications:

- Healthcare
- College Dormitory
- Hospitality
- Assisted Living

ADA Roll-In Shower Threshold Requirements:



SPECIFY INKESHULD HEIGHT MUDSET HANGEA BY CENTER DRAIL	N UK SEAI L/K
Reinforced for Standard Accessories	
BASE UNIT OPTIONAL ACCESSORIES	List:
FINISHES	
STANDARD FINISH- POLYESTER GELCOAT FINISH: WHITE, BONE, BISCUIT	\$0
GRAB BARS	
U-BAR 27" X 60" X 27" X 1.5" SMOOTH SS W/ CENTER FLANGE	\$372
U-BAR 27" X 60" X 27" X 1.25" SMOOTH WHITE W/ CENTER FLANGE	\$434
L-BAR 27" X 37" X 1.5" SMOOTH SS	\$219
L-BAR 27" X 37" X 1.25" SMOOTH WHITE	\$258
INSIDE CURTAIN LINE SEATS (REVISED ADA-ABA 2004)	
SEAT 26" X 21" FRAMELESS WHITE HDPE	\$723
SEAT 26" X 21" FRAMELESS WHITE PADDED	\$723
SEAT 26" X 21" FRAMELESS WOODGRAIN PHENOLIC	\$723
FACTORY MODIFICATIONS	
MOD VALVE DRILLING - SPECIFY HOLE SIZE	\$56
MOD 2" BF THRESHOLD	\$0
MOD .75" NO RECESS BF THRESHOLD	\$111
MOD TUBGUARD P3 PROTECTION 60" X 30" ADA	\$86
MOD ARMORSHIELD P3 PROTECTION	\$149
MOD INSTALL 30" SLIDE BAR / HS KIT	\$411
MOD INSTALL STANDARD SYMMONS VALVE PACKAGE	\$633
MOD INSTALL HANS GROHE THERMOSTATIC VALVE PACKAGE (XLT)	\$501
MOD INSTALL POWERS VALVE PACKAGE (XLT)	\$656
CURTAIN RODS	
ROD CURTAIN ROD U CUP HOLDER PAIR	\$14
ROD 1" OD 20 GAUGE SS	\$71
ROD 1" OD 20 GAUGE WHITE	\$138
FIELD INSTALLED ACCESSORIES	
LOOSE CURTAIN PREMIUM 66" X 72" WHITE NYLON WTD	\$180
LOOSE CURTAIN HEAVY DUTY 66" X 72" WHITE VINYL WTD	\$119
LOOSE TUBGUARD PRO FIELD INST 60" X 30" ADA	\$74
ADDITIONAL ACCESSORIES AND SERVICES MAY BE AVAILABLE UPON REQUEST	

707A	rev. 09/25/07
G 6233 IBS	
OD: 62" X 33" X 78.75"	
ID: 60" X 30" CENTER POINT	
WEIGHT: 200	
LOAD FACTOR: 1.30	
HANDED BY: CENTER DRAIN OR SEA	AT L/R



Special Notes: This unit complies with ANSI Z124.2, ICC/ ANSI A117.1, UPC, HUD, ASTM F462, ASTM E84, ADA, ABA, SBCCI, NAHB, UFAS. Warranty: Gelcoat models have a 3 year limited warranty. Acrylic models have a 5 year limited warranty. Pumps, parts, and accessories 1 year limited warranty. For further details please refer to the complete warranty section.

Due to the nature of the materials, dimensions may vary +/- 1/2".

DRAWING REQUEST MUST BE MADE FOR PACKAGE 2 DRAWING AND BULIT TO ORDER UNITS

Hamilton Bathware/Praxis Companies, LLC.

435 Industrial Road, Savannah • Tennessee 38372 • Customer Service: 800.326.5489 • Fax: 888.246.0466 • www.hamiltonbathware.com


Product Availability
Hamilton Northeast
STD-STANDARD LEADTDOWNload

Product Availability Hamilton Mid-America Product Availability
Hamilton South

pad. STD-STANDARD LEADTIME

PACKAGE ONE - ADA/ANSI G 6239 IBS


No modifications accepted (Packaged units only)



NOTE: Due to the nature of the materials dimension may vary + - 1/2"

ADA COMPLIANCE REQUIREMENTS

For ADA compliance with seat: Installed accessories must include: horizontal L-grab bar, L-shaped fold up seat, pressure balancing mixing valve, hand shower with slide bar (on back wall within reach of seated user), vacuum breaker and 60" hose. Unit and accessories installed per ADA and Praxis guidlines.



FRAMING DIMENSIONS

Α	В	С	D
62 <u>1</u> "	39"	23 <u>1</u> "	15 <u>1</u> "

10" Diameter x 1/2" Deep Recess Around Drain Core

Unit must be installed into a recessed pit -or- build up finished floor to comply with ADA threshold guidelines.

STANDARD FEATURES

- · High gloss gelcoat finish
- Low threshold entry
- Molded soap dishes
- · HDPE fold up seat
- Stainless steel grab bar

STANDARD CODES

- ANSI Z124.2
- ASTM F463 - ASTM E84
- SBCCI
- NAHB
- UPC

ADA CODES

- ICC/ANSI A117.1
- · HUD/ADA
- UFAS

(when fully equipped)

Unit configured with standard features, pressure balanced control valve and hand held shower package.

Confirm any requested loose accessories desired by circling the items on page one. Submittal drawing required for Prepackaged model. NO MODIFICATIONS ACCEPTED.

All built to order model configurations and submittal drawings must be ordered.

UPC/SKU NUMBERS Left Hand Valve: Right Hand Valve:

This model included in the PRAXIS QUALITY INSTALLATION ASSURANCE PROGRAM. Important installation procedures MUST be followed for the fixture to be granted a warranty.

ATTENTION PLUMBING CONTRACTOR!!! THIS ORDER WILL NOT BE PROCESSED UNLESS THIS DOCUMENT IS SIGNED. DATED AND A CONTACT PHONE NUMBER OF THE PLUMBING CONTRACTOR IS PROVIDED. FOR ORDERS OF FOUR OR MORE UNITS, PARTICIPATION IN THE PRAXIS QUALITY INSTALLATION ASSURANCE PROGRAM IS MANDATORY FOR ACTIVATION OF PRODUCT WARRANTY.

Signed:	CONTRACTOR	Date:		Contact Phone Number:	CONTRACTOR
---------	------------	-------	--	-----------------------	------------

62" Gelcoat Shower



Hamilton

MAS Roll-In Showers ONE-PIECE GELCOAT

707B- NO N	MODIFICATIONS TO PACKAGES. FOR BUILT TO ORDER UNIT, SELECT BASE UN	IT AND ACCESSORIES.
	S: G 6233 IBS MAS	List: \$1931
	RECESS BF THRESHOLD MUDSET	
	by SEAT L/R WHITE POLYESTER GELCOAT FINISH	
	nstalled Accessories (VALVE/SHOWER KIT NOT INCLUDED IN PKG1)	
L-BAR	27" X 37" X 1.25 PEENED SS	
SEAT	26" X 21" FRAMELESS WHITE PADDED	
FOR MAS COMP	IANCE WITH SEAT: NO CURB ALLOWED, INSTALLED ACCESSORIES MUST	I INCLUDE: PEENED OR
TEXTURED L-BAR	, PADDED SEAT, PRESSURE BALANCING MIXING VALVE, HAND HELD SH	OWER WITH SLIDE BAR
(BACK WALL, WI	TH IN REACH OF SEATED USER), VACUUM BREAKER AND 60" HOSE. UN	IIT AND ACCESSORIES
	MAS & PRAXIS INSTALLATION & WARRANTY GUIDELINES.	
BUILD TO		
	G 6233 I MAS	List: \$960
	THRESHOLD HEIGHT MUDSET	
Handed I	py SEAT L/R	
	d for Standard Accessories	
	PTIONAL ACCESSORIES	List: \$
FINISHES		
	D FINISH- POLYESTER GELCOAT FINISH: WHITE, BONE, BISCUIT	\$0
GRAB BARS		
S-BAR	24" X 1.25" PEENED SS	\$136
S-BAR	24" X 1.25" TEXTURED WHITE	\$157
L-BAR	27" X 37" X 1.25 PEENED SS	\$248
L-BAR	27" X 37" X 1.25 TEXTURED WHITE	\$304
	AIN LINE SEATS (REVISED ADA-ABA 2004)	Ċ700
SEAT	26" X 21" FRAMELESS WHITE PADDED	\$723
FACTORY MO		ĊF/
MOD	VALVE DRILLING - SPECIFY HOLE SIZE 2" BF THRESHOLD	\$56 \$0
MOD MOD	.75" NO RECESS BF THRESHOLD	\$111
MOD	TUBGUARD P3 PROTECTION 60" X 30" ADA	\$86
MOD	ARMORSHIELD P3 PROTECTION	\$149
MOD	INSTALL 30" SLIDE BAR / HS KIT	\$411
MOD	INSTALL STANDARD SYMMONS VALVE PACKAGE	\$633
MOD	INSTALL HANS GROHE THERMOSTATIC VALVE PACKAGE (XLT)	\$501
MOD	INSTALL POWERS VALVE PACKAGE (XLT)	\$656
CURTAIN ROI)S	
ROD	CURTAIN ROD U CUP HOLDER PAIR	\$14
ROD	1" OD 20 GAUGE SS	\$71
ROD	1" OD 20 GAUGE WHITE	\$138
	LED ACCESSORIES	
LOOSE	CURTAIN PREMIUM 66" X 72" WHITE NYLON WTD	\$180
LOOSE	CURTAIN HEAVY DUTY 66" X 72" WHITE VINYL WTD	\$119
LOOSE	TUBGUARD P3 PRO FIELD INST 60" X 30"	\$74
ADDITIONAL AC	CESSORIES AND SERVICES MAY BE AVAILABLE UPON REQUEST	
	C unit complies with MAS ANSI 7124.2 NAUD LIDO ASTM E442	A C.T.M. F.O.4

Special Notes: This unit complies with MAS, ANSI Z124.2, NAHB, UPC, ASTM F462, ASTM E84. Warranty: Gelcoat models have a 3 year limited warranty. Acrylic models have a 5 year limited warranty. Pumps, parts, and accessories 1 year limited warranty. For further details please refer to the complete warranty section.

Due to the nature of the materials, dimensions may vary +/- 1/2".

DRAWING REQUEST MUST BE MADE FOR PACKAGE 2 DRAWING AND BULIT TO ORDER UNITS.



G 6233 IBS MAS

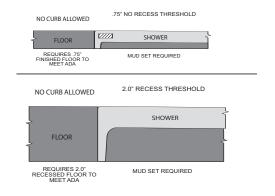
PHOTOGRAPH AT LEFT
ILLUSTRATES PACKAGE ONE
(HANDED BY SEAT LEFT)

Sanitary Grade Polyester Gelcoat Three Year Warranty

Primary Applications:

- Healthcare
- College Dormitory
- Hospitality
- Schools
- Assisted Living

MAS Roll-In Shower Threshold Requirements:



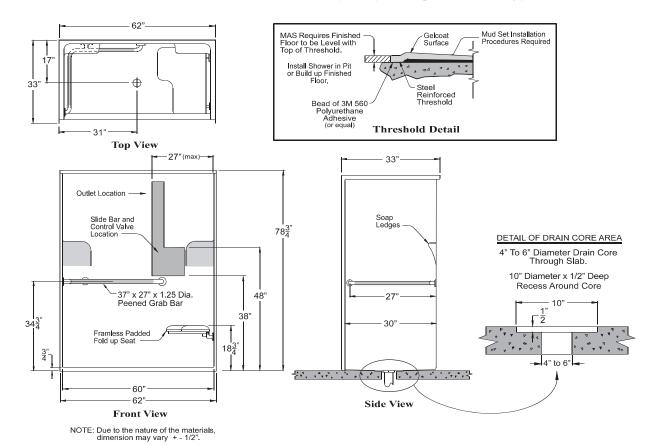
707B	rev. 09/25/07
G 6233 I MAS	
OD: 62" x 33" x 78.75"	
ID: 60" x 30" CENTER POINT	
WEIGHT: 200	
LOAD FACTOR: 1.30	
HANDED BY: SEAT L/R	



Hamilton Bathware/Praxis Companies, LLC.

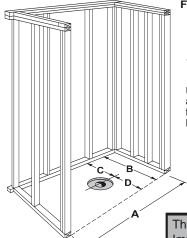
PACKAGE ONE - MAS G 6233 IBS MAS

No modifications accepted (Packaged units only)



MAS COMPLIANCE REQUIREMENTS

For MAS compliance with seat: Installed accessories must include: L-shaped padded fold up seat, horizontal L-grab bar, pressure balancing mixing valve, hand held shower with 30" slide bar (on back wall within reach of seated user), vacuum breaker and 60" hose. Unit and accessories must be installed per MAS and Praxis guidelines.



FRAMING DIMENSIONS

Α	В	С	D
62 <u>1</u> "	33"	17"	16"

10" Diameter x 1/2" Deep Recess Around Drain Core

Unit must be installed into a recessed pit -or- build up finished floor to comply with MAS threshold guidelines.

STANDARD FEATURES

- High gloss gelcoat finish
- Low threshold entry
- Molded soap dishes
- Padded fold up seat
- Stainless steel grab bar

STANDARD CODES

- ANSI Z124.2
- ASTM F463
- ASTM E84
- SBCCI
- NAHB
- UPC

MASSACHUSETTS ARCHITECTURAL ACCESS BOARD

■ MAS

(when fully equipped)

Unit configured with standard features, pressure balanced control valve and hand held shower package.

Confirm any requested loose accessories desired by circling the items on page one. Submittal drawing required for Prepackaged model. **NO MODIFICATIONS ACCEPTED.**

All built to order model configurations and submittal drawings must be ordered.

UPC/SKU NUMBERS Left Hand Valve: _____ Right Hand Valve:_____

This model included in the **PRAXIS QUALITY INSTALLATION ASSURANCE PROGRAM.**Important installation procedures **MUST** be followed for the fixture to be granted a warranty.

ATTENTION PLUMBING CONTRACTOR!!! THIS ORDER WILL NOT BE PROCESSED UNLESS THIS DOCUMENT IS SIGNED, DATED AND A CONTACT PHONE NUMBER OF THE PLUMBING CONTRACTOR IS PROVIDED. FOR ORDERS OF FOUR OR MORE UNITS, PARTICIPATION IN THE PRAXIS QUALITY INSTALLATION ASSURANCE PROGRAM IS MANDATORY FOR ACTIVATION OF PRODUCT WARRANTY.

Signed:	CONTRACTOR	Date:		Contact Phone Number:	CONTRACTOR
---------	------------	-------	--	-----------------------	------------

38" Gelcoat Shower



Hamilton

ADA Transfer Showers ONE-PIECE GELCOAT

DA Iran	ster snowers One-Piece Gelcoal	
	DDIFICATIONS TO PACKAGES. FOR BUILT TO ORDER UNIT, SELECT BASE UNIT A	
	DA/ANSI: G 3838 IBS	List: \$2025
	RECESS BF THRESHOLD MUDSET	
Handed	by Valve Wall L/R WHITE POLYESTER GELCOAT FINISH	
	Installed Accessories (VALVE/SHOWER KIT NOT INCLUDED IN PKG1)	
L-BAR	33.5" X 18" X 1.5" SMOOTH SS	
S-BAR	24" x 1.5" SMOOTH SS	
SEAT		
FOR ADA/ANSI	COMPLIANCE: 0.5" CURB ALLOWED, INSTALLED ACCESSORIES MUST INC	LUDE: L-BAR AND
VERTICAL GRAB	BAR, L-SEAT, PRESSURE BALANCING MIXING VALVE, HAND HELD SHOWE	ER WITH SLIDE BAR,
VACUUM BREAK	(ER AND 60" HOSE. UNIT AND ACCESSORIES INSTALLED PER ADA/ANSI	& PRAXIS
	& WARRANTY GUIDELINES.	
	O ORDER BASE PLUS ACCESSORIES	
BASE UNIT 1		List: \$952
	THRESHOLD HEIGHT MUDSET	
	by Valve Wall L/R	
	ed for Standard Accessories	
	PTIONAL ACCESSORIES	List:
FINISHES		
	RD FINISH- POLYESTER GELCOAT FINISH: WHITE, BONE, BISCUIT	\$0
GRAB BARS		
S-BAR	24" x 1.5" SMOOTH SS	\$128
S-BAR	24" x 1.25" SMOOTH WHITE	\$154
L-BAR	33.5" x 18" x 1.5" SMOOTH SS	\$198
L-BAR	33.5" x 18" x 1.25" SMOOTH WHITE CC	\$313
	AIN LINE SEATS (REVISED ADA-ABA 2004)	6747
SEAT	32" X 21" FRAMELESS WHITE HDPE RAD FOLD UP	\$747
SEAT	32" X 21" FRAMELESS WHITE PADDED RAD FOLD UP	\$747
SEAT	32" X 21" FRAMELESS WOODGRAIN PHENOLIC RAD FOLD UP	\$747
	DDIFICATIONS	Ĉ.
MOD	VALVE DRILLING - SPECIFY HOLE SIZE	\$56
MOD	.5" NO RECESS BF THRESHOLD	\$111
MOD	2" BF THRESHOLD	\$0
MOD	INSTALL STANDARD SYMMONS VALVE PACKAGE	\$633
MOD	INSTALL HANS GROHE THERMOSTATIC VALVE PACKAGE (XLT)	\$501
MOD MOD	INSTALL POWERS VALVE PACKAGE (XLT) INSTALL 30" SLIDE BAR / HS KIT	\$656 \$411
MOD	ARMORSHIELD P3 PROTECTION	\$411 \$149
MOD	TUBGUARD P3 PROTECTION 36" ADA	\$149 \$86
CURTAIN RO		\$00
ROD	CURTAIN ROD U CUP HOLDER PAIR	\$14
ROD	1" OD 20 GAUGE SS	\$14 \$71
ROD	1" OD 20 GAUGE SS 1" OD 20 GAUGE WHITE	\$138
	LED ACCESSORIES	\$130
LOOSE	CURTAIN PREMIUM 42" X 72" WHITE NYLON WTD	\$118
LOOSE	CURTAIN FREMIOM 42 X 72 WITHEN TEON WITH	\$96
LUUJE	CONTAIN THAY I DUTT 44 A / 2 WITHE VINTE WID	\$70

G 3838 IBS

PHOTOGRAPH AT LEFT
ILLUSTRATES PACKAGE ONE
(HANDED BY VALVE WALL RIGHT)

Sanitary Grade Polyester Gelcoat Three Year Warranty

Primary Applications:

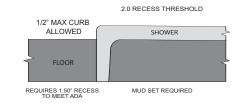
- Healthcare
- College Dormitory
- Hospitality
- Schools
- Public Buildings

ADA Transfer Shower Threshold Requirements:

.50" NO RECESS THRESHOLD

1/2" MAX CURB ALLOWED SHOWER

FINISHED FLOOR MUD SET REQUIRED



708	rev. 09/25/07
G 3838 I	
OD: 38" x 39" x 78.25"	
ID: 36" x 36" CENTER POINT	
WEIGHT: 160	
LOAD FACTOR: 1.06	
HANDED BY: VALVE WALL L/R	

Special Notes: This unit complies with ANSI Z124.2, ICC/ ANSI A117.1, UPC, HUD, ASTM F462, ASTM E84, ADA, ABA, SBCCI, NAHB, UFAS.

TUBGUARD P3 PRO FIELD INST 36" ADA

Warranty: Gelcoat models have a 3 year limited warranty. Acrylic models have a 5 year limited warranty. Pumps, parts, and accessories 1 year limited warranty. For further details please refer to the complete warranty section.

Due to the nature of the materials, dimensions may vary +/- 1/2".

LOOSE

DRAWING REQUEST MUST BE MADE FOR PACKAGE 2 DRAWING AND BULIT TO ORDER UNITS.



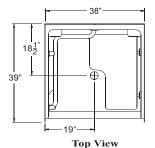
Hamilton Bathware/Praxis Companies, LLC.

435 Industrial Road, Savannah • Tennessee 38372 • Customer Service: 800.326.5489 • Fax: 888.246.0466 • www.hamiltonbathware.com

\$74

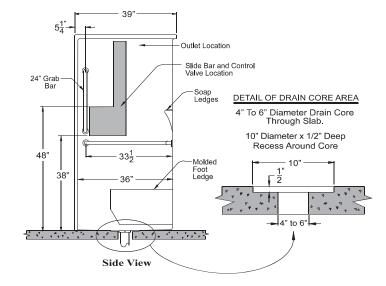
PACKAGE ONE - ADA/ANSI G 3838 IBS

No modifications accepted (Packaged units only)



Diamond 18" x 33.5" x 1.5" Dia. Grab Bar $78\frac{1}{4}$ Framless Fold up HDPE Seat 34¹/₂ 185 $16\frac{3}{4}$ 38' Front View

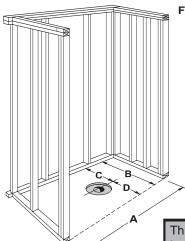
Mud Set Installation Procedures Required ADA Allowed 1/2' Change in Level Gelcoat Surface Bead of 3M 560 Polyurethane Adhesive (or equal) Reinforced Threshold Detail



NOTE: Due to the nature of the materials, dimension may vary + - 1/2".

ADA COMPLIANCE REQUIREMENTS

For ADA compliance, unit must be configured with L-shaped fold up seat, horizontal L-grab bar, vertical grab bar near the entry, pressure balancing mixing valve, hand held shower with slide bar, vacuum breaker and 60" hose. Unit must be installed so threshold is no more than 1/2" above the finished floor. Unit and accessories must be installed per ADA and Praxis guidelines.



FRAMING DIMENSIONS

Α	В	С	D
38 <u>1</u> "	39"	$18\frac{1}{2}^{"}$	$20\frac{1}{2}$

10" Diameter x 1/2" Deep Recess Around Drain Core

STANDARD FEATURES

- · High gloss gelcoat finish
- Low threshold entry
- Corner accessory shelves
- Simulated tile pattern
- · HDPE fold up seat
- Stainless steel grab bars

STANDARD CODES

- ANSI Z124.2
- ASTM F463
- ASTM E84
- SBCCI
- NAHB
- UPC

ADA CODES

- ICC/ANSI A117.1
- · HUD/ADA
- UFAS

(when fully equipped)

Unit configured with standard features, pressure balanced control valve and hand held shower package.

Confirm any requested loose accessories desired by circling the items on page one. Submittal drawing required for Prepackaged model. NO MODIFICATIONS ACCEPTED.

All built to order model configurations and submittal drawings must be ordered.

UPC/SKU NUMBERS Left Hand Valve: Right Hand Valve:

This model included in the PRAXIS QUALITY INSTALLATION ASSURANCE PROGRAM. Important installation procedures MUST be followed for the fixture to be granted a warranty.

ATTENTION PLUMBING CONTRACTOR!!! THIS ORDER WILL NOT BE PROCESSED UNLESS THIS DOCUMENT IS SIGNED, DATED AND A CONTACT PHONE NUMBER OF THE PLUMBING CONTRACTOR IS PROVIDED. FOR ORDERS OF FOUR OR MORE UNITS, PARTICIPATION IN THE PRAXIS QUALITY INSTALLATION ASSURANCE PROGRAM IS MANDATORY FOR ACTIVATION OF PRODUCT WARRANTY.

Signed: CONTRACTOR Date: Contact Phone Number: CONTRACTOR

39" Gelcoat Shower



Hamilton

ADA Transfer Showers ONE-PIECE GELCOAT

	unster Snowers ONE-PIECE GELCOAL	
709A- NO) MODIFICATIONS TO PACKAGES. FOR BUILT TO ORDER UNIT, SELECT BASE UNIT AN	D ACCESSORIES.
PKG ON	-ADA/ANSI: G 3698 IBS	List: \$1931
.5"	NO RECESS BF THRESHOLD MUDSET	
Han	ded by Valve Wall L/R WHITE POLYESTER GELCOAT FINISH	
Fact	ory Installed Accessories (VALVE/SHOWER KIT NOT INCLUDED IN PKG1)	
L-BA	R 33.5" X 18" X 1.5" SMOOTH SS	
S-BA		
SEA		
	OMPLIANCE, INSTALLED ACCESSORIES MUST INCLUDE L-BAR AND VERTICAL S-BA	R. I-SFAT. PRESSURE
BALANCING	MIXING VALVE, HAND HELD SHOWER WITH SLIDE BAR, VACUUM BREAKER AND	60" HOSE, UNIT AND
ACCESSORI	ES INSTALLED PER ADA/ANSI AND PRAXIS INSTALLATION & WARRANTY GUIDE	LINES.
BUILD	· · · · · · · · · · · · · · · · · · ·	
BASE UN		List: \$858
	CIFY THRESHOLD HEIGHT MUDSET	FI21: 3030
	ded by Valve Wall L/R	
	aea by valve wall L/K Iforced for Standard Accessories	
		11.
	IT OPTIONAL ACCESSORIES	List:
FINISHES		ĊO
	NDARD FINISH- POLYESTER GELCOAT FINISH: WHITE, BONE, BISCUIT	\$0
GRAB BA		Ć100
S-BA		\$128
S-BA		\$154
L-BA		\$198
L-BA	R 33.5" x 18" x 1.25" SMOOTH WHITE CC -INSIDE	\$313
INSIDE C	URTAIN LINE SEATS (REVISED ADA-ABA 2004)	A7.47
SEA		\$747
SEA	T 32" X 21" FRAMELESS WHITE PADDED FOLD UP	\$747
SEA		\$747
	MODIFICATIONS	
MOI		\$56
MOI		\$111
MOI		\$0
MOI		\$633
MOI		\$501
MOI		\$656
MOI		\$411
MOI		\$149
MOI		\$86
	RTAIN RODS	
ROD		\$14
ROD		\$71
ROD		\$138
	STALLED ACCESSORIES	
L00		\$118
L00		\$96
L00		\$74
ADDITION	AL ACCESSORIES AND SERVICES MAY BE AVAILABLE UPON REQUEST	



G 3698 IBS

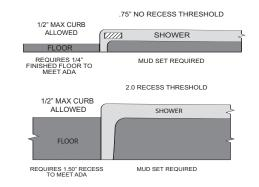
PHOTOGRAPH AT LEFT ILLUSTRATES PACKAGE ONE (HANDED BY VALVE WALL LEFT)

Sanitary Grade Polyester Gelcoat **Three Year Warranty**

Primary Applications:

- Healthcare
- College Dormitory
- Hospitality
- Schools
- Assisted Living

ADA Transfer Shower Threshold Requirements:



709A	rev. 09/25/07
G 3698 I	
OD: 39" x 39.5" x 77"	
ID: 36" X 36" CENTER POINT	
WEIGHT: 160	
LOAD FACTOR: 1.06	
HANDED BY: VALVE WALL L/R	

Special Notes: This unit complies with ANSI Z124.2, ICC/ ANSI A117.1, UPC, HUD, ASTM F462, ASTM E84, ADA, ABA, SBCCI, NAHB, UFAS. For TAS compliant unit, see Comfort Designs XST3938BF.5

Warranty: Gelcoat models have a 3 year limited warranty. Acrylic models have a 5 year limited warranty. Pumps, parts, and accessories 1 year limited warranty. For further details please refer to the complete warranty section.

Due to the nature of the materials, dimensions may vary +/- 1/2".

DRAWING REQUEST MUST BE MADE FOR PACKAGE 2 DRAWING AND BULIT TO ORDER UNITS



Hamilton Bathware/Praxis Companies, LLC.

435 Industrial Road, Savannah • Tennessee 38372 • Customer Service: 800.326.5489 • Fax: 888.246.0466 • www.hamiltonbathware.com

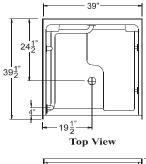
Product Availability Hamilton Northeast STD-STANDARD LEADTD 6 WE load

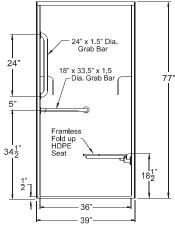
Product Availability Hamilton Mid-America Www.Somanuals.com. All Manuals Search And D

Product Availability Hamilton South oad. STD-STANDARD LEADTIME

PACKAGE ONE - ADA/ANSI G 3698 IBS

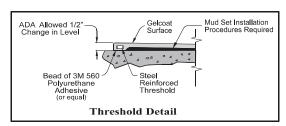
No modifications accepted (Packaged units only)

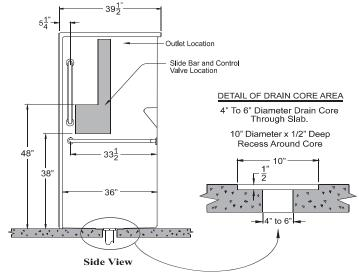




Front View

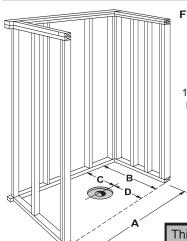
NOTE: Due to the nature of the materials dimension may vary + - 1/2".





ADA COMPLIANCE REQUIREMENTS

For ADA compliance, unit must be configured with L-shaped fold up seat, horizontal L-grab bar, vertical grab bar near the entry, pressure balancing mixing valve, hand held shower with slide bar, vacuum breaker and 60" hose. Unit must be installed so threshold is no more than 1/2" above the finished floor. Unit and accessories must be installed per ADA and Praxis guidelines.



FRAMING DIMENSIONS

Α	В	С	D
39 <u>1</u> "	39 <u>1</u> "	$24\frac{1}{2}^{"}$	15"

10" Diameter x 1/2" Deep Recess Around Drain Core

STANDARD FEATURES

- · High gloss gelcoat finish
- Low threshold entry
- Corner accessory shelves
- · HDPE fold up seat
- · Stainless steel grab bars

STANDARD CODES

- ANSI Z124.2
- ASTM F463
- ASTM E84
- SBCCI
- NAHB
- UPC

- **ADA CODES** • ICC/ANSI A117.1
- HUD/ADA
- UFAS

(when fully equipped)

Unit configured with standard features, pressure balanced control valve and hand held shower package.

Confirm any requested loose accessories desired by circling the items on page one. Submittal drawing required for Prepackaged model. NO MODIFICATIONS ACCEPTED. All built to order model configurations and submittal drawings must be ordered.

UPC/SKU NUMBERS Left Hand Valve: Right Hand Valve:

This model included in the PRAXIS QUALITY INSTALLATION ASSURANCE PROGRAM. Important installation procedures MUST be followed for the fixture to be granted a warranty.

ATTENTION PLUMBING CONTRACTOR!!! THIS ORDER WILL NOT BE PROCESSED UNLESS THIS DOCUMENT IS SIGNED, DATED AND A CONTACT PHONE NUMBER OF THE PLUMBING CONTRACTOR IS PROVIDED. FOR ORDERS OF FOUR OR MORE UNITS, PARTICIPATION IN THE PRAXIS QUALITY INSTALLATION ASSURANCE PROGRAM IS MANDATORY FOR ACTIVATION OF PRODUCT WARRANTY.

Signed: CONTRACTOR Date: Contact Phone Number: CONTRACTOR

39" Gelcoat Shower



Hamilton

MAS Transfer Showers ONE-PIECE GELCOAT

709B- NO MODIFICATIONS TO PACKAGES. FOR BUILT TO ORDER UNIT, SELECT BASE UNI	T AND ACCESSORIES.
PKG ONE-MAS: G 3698 IBS MAS	List: \$1758
.5" NO RECESS BF THRESHOLD MUDSET	
Handed by Valve Wall L/R WHITE POLYESTER GELCOAT FINISH	
Factory Installed Accessories (VALVE/SHOWER KIT NOT INCLUDED IN PKG	61)
L-BAR 33.5" x 18" x 1.25" PEENED SS-INSIDE	
SEAT 32" X 21" FRAMELESS WHITE PADDED FOLD UP	
FOR MAS COMPLIANCE INSTALLED ACCESSORIES MUST INCLUDE PEENED OR TEX	(TURED L-BAR, PADDED
L-SEAT, PRESSURE BALANCING MIXING VALVE, HAND HELD SHOWER WITH SLIDE	BAR, VACUUM BREAKER
AND 60" HOSE. UNIT AND ACCESSORIES INSTALLED PER MAS & PRAXIS INSTALI	LATION & WARRANTY
GUIDELINES.	

BUILD TO	O ORDER BASE PLUS ACCESSORIES	
BASE UNIT 1:	G 3698 I MAS	List: \$843
	THRESHOLD HEIGHT MUDSET	
	y Valve Wall L/R	
Reinforce	d for Standard Accessories	
	PTIONAL ACCESSORIES	List:
FINISHES		
	D FINISH- POLYESTER GELCOAT FINISH: WHITE, BONE, BISCUIT	\$0
GRAB BARS		
L-BAR	33.5" x 18" x 1.25" PEENED SS-INSIDE	\$168
L-BAR	33.5" x 18" x 1.25" TEXTURED WHITE CC -INSIDE	\$318
INSIDE CURTA	AIN LINE SEATS (REVISED ADA-ABA 2004)	
SEAT	32" X 21" FRAMELESS WHITE PADDED FOLD UP	\$747
FACTORY MO	DIFICATIONS	
MOD	VALVE DRILLING -SPECIFY HOLE SIZE	\$56
MOD	.5" NO RECESS BF THRESHOLD	\$111
MOD	2" BF THRESHOLD	\$0
MOD	INSTALL STANDARD SYMMONS VALVE PACKAGE	\$633
MOD	INSTALL HANS GROHE THERMOSTATIC VALVE PACKAGE (XLT)	\$501
MOD	INSTALL POWERS VALVE PACKAGE (XLT)	\$656
MOD	INSTALL 30" SLIDE BAR / HS KIT	\$411
MOD	ARMORSHIELD P3 PROTECTION	\$149
MOD	TUBGUARD P3 PROTECTION 36" ADA	\$86
CURTAIN ROD	OS .	
ROD	CURTAIN ROD U CUP HOLDER PAIR	\$14
ROD	1" OD 20 GAUGE SS	\$71
ROD	1" OD 20 GAUGE WHITE	\$138
FIELD INSTAL	LED ACCESSORIES	
LOOSE	CURTAIN PREMIUM 42" X 72" WHITE NYLON WTD	\$118
LOOSE	CURTAIN HEAVY DUTY 42" X 72" WHITE VINYL WTD	\$96
LOOSE	TUBGUARD P3 PRO FIELD INST 36" ADA	\$74
ADDITIONAL AC	CESSORIES AND SERVICES MAY BE AVAILABLE UPON REQUEST	

G 3698 IBS MAS

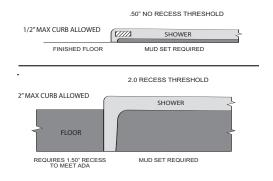
PHOTOGRAPH AT LEFT
ILLUSTRATES PACKAGE ONE
(HANDED BY VALVE WALL LEFT)

Sanitary Grade Polyester Gelcoat Three Year Warranty

Primary Applications:

- Healthcare
- College Dormitory
- Hospitality
- Schools

MAS Transfer Shower Threshold Requirements:



709B	rev. 09/25/07
G 3698 I MAS	
OD: 39" x 39.5" x 77"	
ID: 36" X 36" CENTER POINT	
WEIGHT: 160	
LOAD FACTOR: 1.06	
HANDED BY: VALVE WALL L/R	

Special Notes: This unit complies with MAS, ANSI Z124.2, NAHB, UPC, ASTM F462, ASTM E84.

Warranty: Gelcoat models have a 3 year limited warranty. Acrylic models have a 5 year limited warranty. Pumps, parts, and accessories 1 year limited warranty. For further details please refer to the complete warranty section.

Due to the nature of the materials, dimensions may vary +/- 1/2".

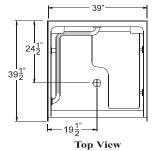
DRAWING REQUEST MUST BE MADE FOR PACKAGE 2 DRAWING AND BULIT TO ORDER UNITS.

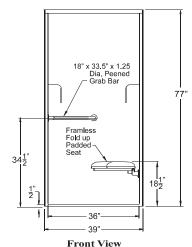


Hamilton Bathware/Praxis Companies, LLC.

PACKAGE ONE - MAS G 3698 IBS MAS

No modifications accepted (Packaged units only)

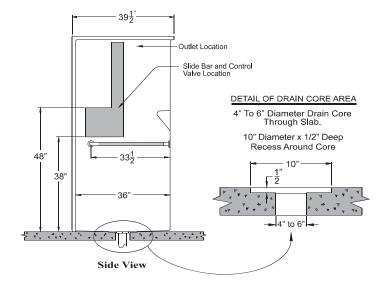




MAS Allowed 1/2"
Change in Level

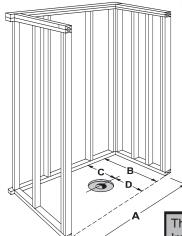
Bead of 3M 560
Polyurethane
Adhesive
(or equal)

Threshold Detail



NOTE: Due to the nature of the materials, dimension may vary + - 1/2*. MAS COMPLIANCE REQUIREMENTS

For MAS compliance, installed accessories must include peened L-grab bar, padded fold up seat, pressure balancing mixing valve, hand-held shower with 30" slide bar, vacuum breaker and 60" hose. Unit must be installed so threshold is no more than 1/2" above the finished floor. Unit and accessiories must be installed per MAS and Praxis Guidelines.



FRAMING DIMENSIONS

Α	В	С	D
39 <u>1</u> "	39 <u>1</u> "	$24\frac{1}{2}$	15"

10" Diameter x 1/2" Deep Recess Around Drain Core

STANDARD FEATURES

- High gloss gelcoat finish
- · Low threshold entry
- Corner accessory shelves
- Padded fold up seat
- Stainless steel grab bars

STANDARD CODES

- ANSI 7124.2
- ASTM F463
- ASTM E84
- SBCCI
- NAHB
- UPC

MASSACHUSETTS ARCHITECTURAL ACCESS BOARD

MAS

(when fully equipped)
Unit configured with standard features, pressure balanced control valve and hand held shower package.

Confirm any requested loose accessories desired by circling the items on page one. Submittal drawing required for Prepackaged model. **NO MODIFICATIONS ACCEPTED.**

All built to order model configurations and submittal drawings must be ordered.

UPC/SKU NUMBERS Left Hand Valve: ______ Right Hand Valve: _____

This model included in the **PRAXIS QUALITY INSTALLATION ASSURANCE PROGRAM.**Important installation procedures **MUST** be followed for the fixture to be granted a warranty.

ATTENTION PLUMBING CONTRACTOR!!! THIS ORDER WILL NOT BE PROCESSED UNLESS THIS DOCUMENT IS SIGNED, DATED AND A CONTACT PHONE NUMBER OF THE PLUMBING CONTRACTOR IS PROVIDED. FOR ORDERS OF FOUR OR MORE UNITS, PARTICIPATION IN THE PRAXIS QUALITY INSTALLATION ASSURANCE PROGRAM IS MANDATORY FOR ACTIVATION OF PRODUCT WARRANTY.

Signed: CONTRACTOR Date: Contact Phone Number: CONTRACTOR

Praxis Quality Installation Assurance Program Information: Phone: (800)-759-7744 ext: 29.

Customer Service: (800)-443-7269 Fax: (731)-925-0379

60" Gelcoat Remodel Tub Shower



Hamilton

ADA Tub Showers SECTIONAL GELCOAT

710A- NO M	ODIFICATIONS TO PACK	AGES. FOR BUILT TO ORDER UNIT, SELECT BASE U	NIT AND ACCESSORIES.
PKG ONE-ADA	/ANSI/TAS: G 60)17 TS FB IBS 2P	List: \$2112
17.25" Ap	ron	SHIM	
Handed by	y Valve Wall L/R	WHITE POLYESTER GELCOAT FINISH	
Factory In	stalled Accessories (V	/ALVE/SHOWER KIT NOT INCLUDED IN PKG1	
S-BAR	24" X 1.5" SMOOT	TH SS	
S-BAR	24" X 1.5" SMOOT	TH SS	
S-BAR	24" X 1.5" SM001	TH SS	
S-BAR	24" X 1.5" SMOOT	TH SS	
S-BAR	24" X 1.5" SMOOT	TH SS	
SEAT	23.5" X 14.5" WO	ODGRAIN PHENOLIC FOLD UP	
LOOSE	SELF-LOCKING PUS	SH PINS	
FOR ADA/ANSI/T	AS COMPLIANCE: SEAT	TAT HEAD END OF TUB SHALL BE PROVIDED AI	ND SECURELY MOUNTED,
INICTALLED ACCEC	CODIEC LUICE INCLUD	F OAT VERTICAL ORAN DAR ON VALUE WALL O	ALL OR LR RAIR ON LANGE

FOR ADA/ANSI/TAS COMPLIANCE: SEAT AT HEAD END OF TUB SHALL BE PROVIDED AND SECURELY MOUNTED, INSTALLED ACCESSORIES MUST INCLUDE: 24" VERTICAL GRAB BAR ON VALVE WALL, 24" GRAB BAR ON VALVE WALL, TWO 24" GRAB BARS ON BACK WALL, 12" MIN. GRAB BAR ON HEAD WALL, PRESSURE BALANCING MIXING VALVE, HAND HELD SHOWER WITH SLIDE BAR, VACUUM BREAKER AND 60" HOSE. THE UNIT AND ACCESSORIES MUST BE INSTALLED PER ADA/ANSI/TAS & PRAXIS INSTALLATION & WARRANTY GUIDELINES.

	DI DE INSTALLED PER ADA/ ANSI/ TAS & PRAATS INSTALLATION & WA	KKANTT OUIDELINES.
BUILD TO	ORDER BASE PLUS ACCESSORIES	
BASE UNIT 1:	G 6017 TS FB I 2P	List: \$975
17.25" Apı		
Handed by	v Valve Wall L/R	
Reinforced	for Standard Accessories	
LOOSE	SELF-LOCKING PUSH PINS	
BASE UNIT OP	TIONAL ACCESSORIES	List:
FINISHES		
	FINISH- POLYESTER GELCOAT FINISH: WHITE, BONE, BISCUIT	\$0
GRAB BARS		
S-BAR	24" X 1.5" SMOOTH SS	\$128
S-BAR	24" X 1.25" SMOOTH WHITE	\$154
STANDARD SEA	ATS (ATTACHED)	
SEAT	23.5" X 14.5" WOODGRAIN PHENOLIC FOLD UP	\$520
FACTORY MOD	DIFICATIONS	
MOD	VALVE DRILLING - SPECIFY HOLE SIZE	\$56
MOD	INSTALL STANDARD SYMMONS VALVE PACKAGE	\$633
MOD	INSTALL HANS GROHE THERMOSTATIC VALVE PACKAGE (XLT)	\$501
MOD	INSTALL POWERS VALVE PACKAGE (XLT)	\$656
MOD	INSTALL 30" SLIDE BAR / HS KIT	\$411
MOD	INSTALL SS SOAP DISH RECESSED	\$120
MOD	2" STANDARD ROUGH (16.25" APRON)	\$56
CURTAIN RODS		
ROD	CURTAIN ROD U CUP HOLDER PAIR	\$14
ROD	1" OD 20 GAUGE SS	\$71
ROD	1" OD 20 GAUGE WHITE	\$138
ROD	5' x 1" OD 20 GAUGE CHROME CURVED WITH BRACKETS	\$148
FIELD INSTALL	ED ACCESSORIES	
LOOSE	CURTAIN HEAVY DUTY 66" X 72" WHITE VINYL	\$119
ADDITIONAL ACC	ESSORIES AND SERVICES MAY BE AVAILABLE UPON REQUEST	



G 6017 TS FB IBS 2P

PHOTOGRAPH AT LEFT
ILLUSTRATES PACKAGE ONE
(HANDED BY VALVE WALL RIGHT)

Sanitary Grade Polyester Gelcoat Three Year Warranty

WELL INFORMATION

_

rev. 09/25/07

Special Notes: This unit complies with ANSI Z124.1, ICC/ ANSI A117.1, UPC, HUD, ASTM F462, ASTM E84, ADA, ABA, SBCCI, NAHB.

Warranty: Gelcoat models have a 3 year limited warranty. Acrylic models have a 5 year limited warranty. Pumps, parts, and accessories 1 year limited warranty. For further details please refer to the complete warranty section.

PRAXIS

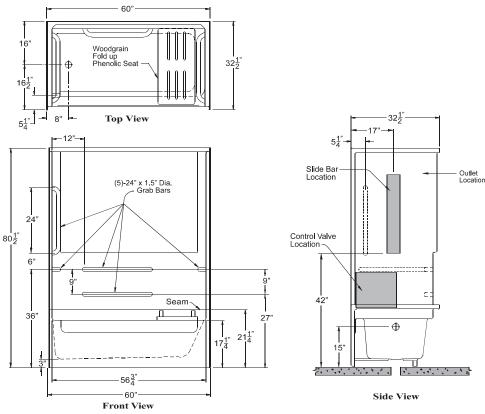
Due to the nature of the materials, dimensions may vary +/- 1/2".

DRAWING REQUEST MUST BE MADE FOR PACKAGE 2 DRAWING AND BULIT TO ORDER UNITS

Hamilton Bathware/Praxis Companies, LLC.

PACKAGE ONE - ADA/ANSI/TAS G 6017 TS FB IBS 2P

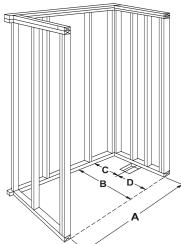
No modifications accepted (Packaged units only)



NOTE: Due to the nature of the materials dimension may vary + - 1/2".

ADA/TAS COMPLIANCE REQUIREMENTS

For ADA/TAS compliance: seat securely mounted at head end, one horizontal grab bar mounted on the valve wall, two horizontal grab bars mounted on the back wall, one horizontal grab bar mounted on the head wall and one vertical grab bar mounted on the valve wall near the entry. Pressure balancing mixing valve, hand held shower with slide bar, vacuum breaker and 60" hose. Unit and accessories must be installed per ADA/TAS and Praxis guidlines.



FRAMING DIMENSIONS

Α	В	С	D
60 <u>1</u> "	32 <u>1</u> "	16"	16 <u>1</u> "

6" x 6" minimum opening in floor for drain connection

STANDARD FEATURES

- · High gloss gelcoat finish
- Two piece design
- Phenolic fold up seat
- Stainless steel grab bars

STANDARD CODES

- ANSI Z124.1
- ASTM F463
- ASTM E84
- SBCCI
- NAHB
- UPC

ADA CODES

- ICC/ANSI A117.1
- HUD/ADA
- UFAS
- TAS
- (when fully equipped)

Unit configured with standard features, pressure balanced control valve and hand held shower package.

Confirm any requested loose accessories desired by circling the items on page one. Submittal drawing required for Prepackaged model. **NO MODIFICATIONS ACCEPTED.**

All built to order model configurations and submittal drawings must be ordered.

UPC/SKU NUMBERS Left Hand Valve: Right Hand Valve:

ATTENTION PLUMBING CONTRACTOR!!! THIS ORDER WILL NOT BE PROCESSED UNLESS THIS DOCUMENT IS SIGNED, DATED AND A CONTACT PHONE NUMBER OF THE PLUMBING CONTRACTOR IS PROVIDED.

Signed: CONTRACTOR Date: Contact Phone Number: CONTRACTOR

Customer Service: (800)-443-7269 Fax: (731)-925-0379

60" Gelcoat Remodel Tub Shower



Hamilton

MAS Tub Showers SECTIONAL GELCOAT

	.011011712 02200711	
710B- NO MODIFICATIONS TO PAC	CKAGES. FOR BUILT TO ORDER UNIT, SELECT BASE UN	IIT AND ACCESSORIES.
PKG ONE-MAS: G 6017 TS FB	IBS 2P MAS	List: \$1665
17.25" Apron	SHIM	
Handed by Valve Wall L/R		
Factory Installed Accessories	(VALVE/SHOWER KIT NOT INCLUDED IN PKG1)	
S-BAR 48" X 1.25" PEE	ENED SS	
S-BAR 48" X 1.25" PEE	ENED SS	
SEAT 26" X 15" WHIT	E TRI FOLD REMOVABLE	
LOOSE SELF-LOCKING P	USH PINS	
FOR MAS COMPLIANCE: TRI FOLD REA	MOVABLE SEAT AT HEAD END OF TUB SHALL BE P	ROVIDED AND SECURELY
MOUNTED, INSTALLED ACCESSORIES	MUST INCLUDE: TWO 48" PEENED OR TEXTURED	GRAB BARS ON BACK
WALL, PRESSURE BALANCING MIXING	S VALVE, HAND HELD SHOWER WITH SLIDE BAR, V	ACUUM BREAKER AND
60" HOSE. UNIT AND ACCESSORIES II	NSTALLED PER MAS & PRAXIS INSTALLATION & V	WARRANTY GUIDELINES.

60" HOSE. UNIT A	AND ACCESSORIES INSTALLED PER MAS & PRAXIS INSTALLATION & W	ARRANTY GUIDELINES.
BUILD TO	ORDER BASE PLUS ACCESSORIES	
BASE UNIT 1:	G 6017 TS FB I 2P MAS	List: \$952
17.25" Ap		
	y Valve Wall L/R	
Reinforced	for Standard Accessories	
LOOSE	SELF-LOCKING PUSH PINS	
BASE UNIT OP	TIONAL ACCESSORIES	List:
FINISHES		
	FINISH- POLYESTER GELCOAT FINISH: WHITE, BONE, BISCUIT	\$0
GRAB BARS		4.44
S-BAR	48" X 1.25" PEENED SS	\$139
S-BAR	48" X 1.25" TEXTURED WHITE	\$329
	ATS (REMOVABLE)	*
SEAT	26" X 15" WHITE TRI FOLD REMOVABLE	\$434
FACTORY MOD		
MOD	VALVE DRILLING - SPECIFY HOLE SIZE	\$56
MOD	INSTALL STANDARD SYMMONS VALVE PACKAGE	\$633
MOD	INSTALL HANS GROHE THERMOSTATIC VALVE PACKAGE (XLT)	\$501
MOD	INSTALL POWERS VALVE PACKAGE (XLT)	\$656
MOD	INSTALL 30" SLIDE BAR / HS KIT	\$411
MOD	2" STANDARD ROUGH (16.25" APRON)	\$56
CURTAIN ROD		
ROD	CURTAIN ROD U CUP HOLDER PAIR	\$14
ROD	1" OD 20 GAUGE SS GROMMET STYLE	\$71
ROD	1" OD 20 GAUGE WHITE GROMMET STYLE	\$138
ROD	5' x 1" OD 20 GAUGE CHROME CURVED WITH BRACKETS	\$148
FIELD INSTALL	ED ACCESSORIES	
LOOSE	CURTAIN HEAVY DUTY 66" X 72" WHITE VINYL	\$119
ADDITIONAL ACC	ESSORIES AND SERVICES MAY BE AVAILABLE UPON REQUEST	



G 6017 TS FB IBS 2P MAS

PHOTOGRAPH AT LEFT
ILLUSTRATES PACKAGE ONE
(HANDED BY VALVE WALL RIGHT)

Sanitary Grade Polyester Gelcoat Three Year Warranty

WELL INFORMATION

WELL DEPTH: 10.25"
WELL L TO R: 50"
WELL FRONT TO BACK: 20"
GALLONS TO OVERFLOW: 35
SLOPE OF DRAIN: .25" per ft.

710B	rev. 09/25/07
G 6017 TS FB I 2P MAS	
OD: 60" x 32.5" x 80.5"	
3" ABOVE FLOOR ROUGH	
WEIGHT: 200	
LOAD FACTOR: 1.26	
HANDED BY: VALVE WALL L/R	

Special Notes: This unit complies with ANSI Z124.1, UPC, HUD, ASTM F462, ASTM E84, MAS, ABA, SBCCI, NAHB.

Warranty: Gelcoat models have a 3 year limited warranty. Acrylic models have a 5 year limited warranty. Pumps, parts, and accessories 1 year limited warranty. For further details please refer to the complete warranty section.

Due to the nature of the materials, dimensions may vary +/- $1/2^n$.

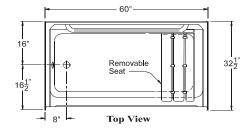
DRAWING REQUEST MUST BE MADE FOR PACKAGE 2 DRAWING AND BULIT TO ORDER UNITS

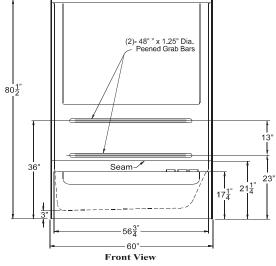


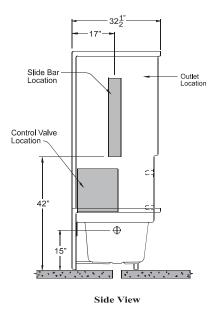
Hamilton Bathware/Praxis Companies, LLC.

PACKAGE ONE - MAS G 6017 TS FB IBS 2P MAS

No modifications accepted (Packaged units only)





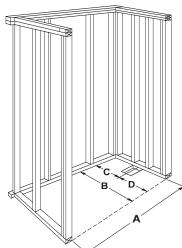


NOTE: Due to the nature of the materials dimension may vary + - 1/2".

MAS COMPLIANCE REQUIREMENTS

For MAS compliance: removable seat securely mounted at head end, two horizontal grab bars mounted on the back wall. Pressure balancing mixing valve, hand held shower with slide bar, vacuum breaker and 60" hose.

Unit and accessories installed per MAS and Praxis guidlines.



FRAMING DIMENSIONS

Α	В	С	D
60 <u>1</u> "	32 <u>1</u> "	16"	16 <u>1</u> "

6" x 6" minimum opening in floor for drain connection

STANDARD FEATURES

- High gloss gelcoat finish
- Two piece design
- Removable seat
- Stainless steel grab bars

STANDARD CODES

- ANSI Z124.1
- ASTM F463
- ASTM E84
- SBCCI
- NAHB
- UPC

MASSACHUSETTS ARCHITECTURAL ACCESS BOARD

MAS

(when fully equipped)
Unit configured with standard
features, pressure balanced
control valve and hand held
shower package.

Confirm any requested loose accessories desired by circling the items on page one. Submittal drawing required for Prepackaged model. **NO MODIFICATIONS ACCEPTED.**

All built to order model configurations and submittal drawings must be ordered.

UPC/SKU NUMBERS Left Hand Valve: Right Hand Valve:

ATTENTION PLUMBING CONTRACTOR!!! THIS ORDER WILL NOT BE PROCESSED UNLESS THIS DOCUMENT IS SIGNED, DATED AND A CONTACT PHONE NUMBER OF THE PLUMBING CONTRACTOR IS PROVIDED.

Signed: CONTRACTOR Date: Contact Phone Number: CONTRACTOR

Customer Service: (800)-443-7269 Fax: (731)-925-0379

64" Gelcoat Remodel Shower



Hamilton

ADA Roll-In Showers SECTIONAL GELCOAT

711A- NO MODIFICATIONS TO PACKAGES. FOR BUILT TO ORDER UNIT, SELEC	T BASE UNIT AND ACCESSORIES.
PKG ONE-ADA/ANSI: G 6037 IBS 3P	List: \$2408
1.25" NO RECESS BF THRESHOLD MUDSET	
Handed by SEAT L/R WHITE POLYESTER GELCOAT	
Factory Installed Accessories (VALVE/SHOWER KIT NOT INCLUDED	
S-BAR 24" X 1.5" SMOOTH SS S-BAR	36" X 1.5" SMOOTH SS
SEAT 28.5" X 21" FRAMELESS WHITE HDPE LOOSE	
FOR ADA/ANSI COMPLIANCE WITH SEAT: INSTALLED ACCESSORIES MUST INC	
BALANCING MIXING VALVE, HAND HELD SHOWER WITH SLIDE BAR (BACK WA	LL, WITH IN REACH OF SEATED
USER), VACUUM BREAKER AND 60" HOSE. UNIT AND ACCESSORIES INSTALLE	D PER ADA/ANSI & PRAXIS
INSTALLATION & WARRANTY GUIDELINES.	
PKG TWO-ADA/ANSI: G 6037 IB 3P	List: \$1764

PKG TWO-ADA/ANSI: G 6037 IB 3P	List: \$1764
1.25" NO RECESS BF THRESHOLD MUDEST	
Handed by CENTER DRAIN WHITE POLYESTER GELCOAT F	
Factory Installed Accessories (VALVE/SHOWER KIT NOT INCLUDED II	N PKG2)
S-BAR 24" X 1.5" SMOOTH SS S-BAR	24" X 1.5" SMOOTH SS
	SELF-LOCKING PUSH PINS
FOR ADA/ANSI COMPLIANCE LESS SEAT:INSTALLED ACCESSORIES MUST INCLU	
BALANCING MIXING VALVE, HAND HELD SHOWER WITH SLIDE BAR (ON ANY W	
60" HOSE. UNIT AND ACCESSORIES INSTALLED PER ADA/ANSI & PRAXIS INST	ALLATION & WARRANTY
GUIDELINES.	

OUIDELINES.		
BUILD TO	ORDER BASE PLUS ACCESSORIES	
BASE UNIT 1:	G 6037 I 3P	List: \$1430
SPECIFY TH	RESHOLD HEIGHT MUDSET Handed by CENTER DRA	
Reinforced	for Standard Accessories: LOOSE SELF-LOCK	ING PUSH PINS
BASE UNIT OPT	TIONAL ACCESSORIES List:	
FINISHES		
STANDARD	FINISH- POLYESTER GELCOAT FINISH: WHITE, BONE, BISCUIT	\$0
GRAB BARS		
S-BAR	24" x 1.5" SMOOTH SS	\$117
S-BAR	24" x 1.25" SMOOTH WHITE	\$154
S-BAR	36" x 1.5" SMOOTH SS	\$127
S-BAR	36" x 1.25" SMOOTH WHITE	\$165
S-BAR	48" x 1.5" SMOOTH SS	\$135
S-BAR	48" x 1.25" SMOOTH WHITE	\$238
	N LINE SEATS (REVISED ADA-ABA 2004)	
SEAT	28.5" X 21" FRAMELESS WHITE HDPE	\$723
SEAT	28.5" X 21" FRAMELESS WHITE PADDED	\$723
SEAT	28.5" X 21" FRAMELESS WOODGRAIN PHENOLIC	\$723
FACTORY MOD		
MOD	VALVE DRILLING - SPECIFY HOLE SIZE	\$56
MOD	1.25" NO RECESS BF THRESHOLD	\$111
MOD	2" THRESHOLD	\$0
MOD	INSTALL 30" SLIDE BAR / HS KIT	\$411
MOD	INSTALL STANDARD SYMMONS VALVE PACKAGE	\$633
MOD	INSTALL HANS GROHE THERMOSTATIC VALVE PACKAGE (XLT)	\$501
MOD	INSTALL POWERS VALVE PACKAGE (XLT)	\$656
CURTAIN RODS		
ROD	CURTAIN ROD U CUP HOLDER PAIR	\$14
ROD	1" OD 20 GAUGE SS	\$71
ROD	1" OD 20 GAUGE WHITE	\$138
	D ACCESSORIES	
LOOSE	CURTAIN PREMIUM 66" X 72" WHITE NYLON WTD	\$180
LOOSE	CURTAIN HEAVY DUTY 66" X 72" WHITE VINYL WTD	\$119
LOOSE	TUBGUARD P3 PRO FIELD INST 60" X 30" ADA	\$74
ADDITIONAL ACCE	SSORIES AND SERVICES MAY BE AVAILABLE UPON REQUEST	

G 6037 IBS 3P

PHOTOGRAPH AT LEFT
ILLUSTRATES PACKAGE ONE
(HANDED BY SEAT LEFT)

Sanitary Grade Polyester Gelcoat Three Year Warranty

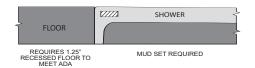
Primary Applications:

- Healthcare
- College Dormitory
- Hospitality
- Schools
- Assisted Living

ADA Transfer Shower Threshold Requirements:

NO CURB ALLOWED

1.25" RECESS THRESHOLD



711A rev. 09/25/07

G 6037 I 3P

OD: 64" x 35" x 75.25"

ID: 60" x 32" CENTER POINT

WEIGHT: 230

LOAD FACTOR: 1.88

HANDED BY: CENTER DRAIN OR SEAT L/R

Special Notes: This unit complies with ANSI Z124.2, ICC/ ANSI A117.1, UPC, HUD, ASTM F462, ASTM E84, ADA, ABA, SBCCI, NAHB, UFAS.



Warranty: Gelcoat models have a 3 year limited warranty. Acrylic models have a 5 year limited warranty. Pumps, parts, and accessories 1 year limited warranty. For further details please refer to the complete warranty section. Due to the nature of the materials, dimensions may vary +/- 1/2" DRAWING REQUEST MUST BE MADE FOR PACKAGE 2 DRAWING AND BULIT TO ORDER UNITS.

Hamilton Bathware/Praxis Companies, LLC.

435 Industrial Road, Savannah • Tennessee 38372 • Customer Service: 800.326.5489 • Fax: 888.246.0466 • www.hamiltonbathware.com

Product Availability
Hamilton Northeast
XLT-EXTENDED LEADT Download

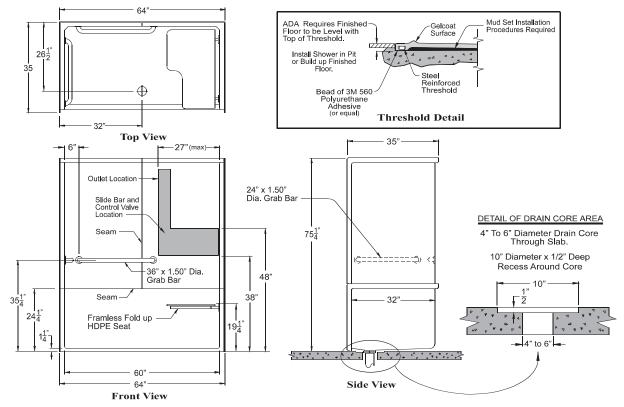
Product Availability
Hamilton Mid-America

Product Availability
Hamilton South

pad. STD-STANDARD LEADTIME

PACKAGE ONE - ADA/ANSI G 6037 IBS 3P

No modifications accepted (Packaged units only)

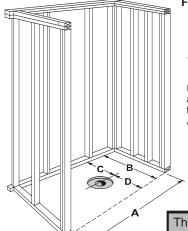


NOTE: Due to the nature of the materials dimension may vary + - 1/2".

NOTE: Back wall grab bar must be un-bolted during shower installation.

ADA COMPLIANCE REQUIREMENTS

For ADA compliance with seat: Installed accessories must include: L-shaped fold up seat, 2 horizontal grab bars, pressure balancing mixing valve, hand held shower with slide bar (on back wall within reach of seated user), vacuum breaker and 60" hose. Unit and accessories must be installed per ADA and Praxis guidelines.



FRAMING DIMENSIONS

Α	В	С	D
644	35"	$26\frac{1}{2}^{"}$	8 <u>1</u> "

10" Diameter x 1/2" Deep Recess Around Drain Core

Unit must be installed into a recessed pit -or- build up finished floor to comply with ADA threshold guidelines.

STANDARD FEATURES

- High gloss gelcoat finish
- Low threshold entry
- Three piece design
- HDPE fold up seat
- Stainless steel grab bars

STANDARD CODES

- ANSI Z124.2
- ASTM F463
- ASTM E84
- SBCCI
- · ODCCI
- NAHBUPC

ICC/ANSI A117.1 HUD/ADA

ADA CODES

- HUD/ADA
- UFAS

(when fully equipped)

Unit configured with standard features, pressure balanced control valve and hand held shower package.

Confirm any requested loose accessories desired by circling the items on page one. Submittal drawing required for Prepackaged model. **NO MODIFICATIONS ACCEPTED.**

All built to order model configurations and submittal drawings must be ordered.

UPC/SKU NUMBERS Left Hand Valve: _____ Right Hand Valve: ____

This model included in the **PRAXIS QUALITY INSTALLATION ASSURANCE PROGRAM.**Important installation procedures **MUST** be followed for the fixture to be granted a warranty.

ATTENTION PLUMBING CONTRACTOR!!! THIS ORDER WILL NOT BE PROCESSED UNLESS THIS DOCUMENT IS SIGNED, DATED AND A CONTACT PHONE NUMBER OF THE PLUMBING CONTRACTOR IS PROVIDED. FOR ORDERS OF FOUR OR MORE UNITS, PARTICIPATION IN THE PRAXIS QUALITY INSTALLATION ASSURANCE PROGRAM IS MANDATORY FOR ACTIVATION OF PRODUCT WARRANTY.

Signed: CONTRACTOR Date: Contact Phone Number: CONTRACTOR

Praxis Quality Installation Assurance Program Information: Phone: (800)-759-7744 ext: 29. Customer Service: (800)-443-7269 Fax: (731)-925-0379

64" Gelcoat Remodel Shower



Hamilton

MAS Roll-In Showers SECTIONAL GELCOAT

711B- NO MODIFICATIONS TO PACKAGES. FOR BUILT TO ORDER UNIT, SELECT BASE UNIT AND ACCESSOR	RIES.
PKG ONE-MAS: G 6037 IBS 3P MAS List: \$2429	
1.25" NO RECESS BF THRESHOLD MUDSET	
Handed by SEAT L/R WHITE POLYESTER GELCOAT FINISH	
Factory Installed Accessories (VALVE/SHOWER KIT NOT INCLUDED IN PKG1)	
S-BAR 24" X 1.25" PEENED SS	
S-BAR 36" X 1.25" PEENED SS	
SEAT 28.5" X 21" FRAMELESS WHITE PADDED	
LOOSE SELF-LOCKING PUSH PINS	
FOR MAS COMPLIANCE WITH SEAT: NO CURB ALLOWED, INSTALLED ACCESSORIES MUST INCLUDE: PEEN	NED OR

TEXTURED L-BAR, PADDED L-SEAT, PRESSURE BALANCING MIXING VALVE, HAND HELD SHOWER WITH SLIDE BAR (BACK WALL, WITH IN REACH OF SEATED USER), VACUUM BREAKER AND 60" HOSE. UNIT AND ACCESSORIES INSTALLED PER MAS & PRAXIS INSTALLATION & WARRANTY GUIDELINES.

BUILD TO ORDER BASE PLUS ACCESSORIES BASE UNIT 1: G 6037 13P MAS List: \$1432 SPECIFY THRESHOLD HEIGHT MUDSET Handed by CENTER DRAIN OR SEAT SIDE Reinforced for Standard Accessories LOOSE SELF-LOCKING PUSH PINS BASE UNIT OPTIONAL ACCESSORIES List: FINISHES STANDARD FINISH- POLYESTER GELCOAT FINISH: WHITE, BONE, BISCUIT SO GRAB BARS S-BAR 24" x 1.25" PEENED SS \$136 S-BAR 24" x 1.25" PEENED SS \$136 S-BAR 36" x 1.25" PEENED SS \$138 S-BAR 36" x 1.25" PEENED SS \$138 S-BAR 36" x 1.25" PEENED SS \$138 S-BAR 36" x 1.25" TEXTURED WHITE \$176 INSIDE CURTAIN LINE SEATS (REVISED ADA-ABA 2004) SEAT 28.5" X 21" FRAMELESS WHITE PADDED \$723 FACTORY MODIFICATIONS MOD VALVE DRILLING - SPECIFY HOLE SIZE \$56 MOD 1.25" NO RECESS BF THRESHOLD \$111 MOD 2" THRESHOLD \$0 MOD INSTALL 30" SLIDE BAR / HS KIT \$411 MOD INSTALL 30" SLIDE BAR / HS KIT \$411 MOD INSTALL 30" SLIDE BAR / HS KIT \$411 MOD INSTALL ANS GROHE THERMOSTATIC VALVE PACKAGE (XLT) \$501 MOD INSTALL POWERS VALVE PACKAGE (XLT) \$551 ROD CURTAIN RODS ROD CURTAIN ROD U CUP HOLDER PAIR \$14 ROD 1" OD 20 GAUGE SS \$71 ROD 1" OD 20 GAUGE SS \$71 ROD 1" OD 20 GAUGE WHITE \$138 FIELD INSTALLED ACCESSORIES LOOSE CURTAIN HEAVY DUTY 66" X 72" WHITE NYLON WTD \$180 LOOSE CURTAIN PREMIUM 66" X 72" WHITE NYLON WTD \$180 LOOSE CURTAIN PREMIUM 66" X 72" WHITE NYLON WTD \$119 LOOSE TUBGUARD P3 PRO FIELD INST 60" X 30" ADA \$74 ADDITIONAL ACCESSORIES AND SERVICES MAY BE AVAILABLE UPON REQUEST		AS & PRAXIS INSTALLATION & WARRANTT GUIDELINES.	
SPECIFY THRESHOLD HEIGHT MUDSET Handed by CENTER DRAIN OR SEAT SIDE Reinforced for Standard Accessories LOOSE SELF-LOCKING PUSH PINS BASE UNIT OPTIONAL ACCESSORIES List: FINISHES STANDARD FINISH- POLYESTER GELCOAT FINISH: WHITE, BONE, BISCUIT \$0 GRAB BARS S-BAR 24" x 1.25" PEENED SS \$136 S-BAR 24" x 1.25" TEXTURED WHITE \$157 S-BAR 36" x 1.25" TEXTURED WHITE \$157 S-BAR 36" x 1.25" TEXTURED WHITE \$176 INSIDE CURTAIN LINE SEATS (REVISED ADA-ABA 2004) SEAT 28.5" X 21" FRAMELESS WHITE PADDED \$723 FACTORY MODIFICATIONS MOD VALVE DRILLING - SPECIFY HOLE SIZE \$56 MOD 1.25" NO RECESS BF THRESHOLD \$111 MOD 2" THRESHOLD \$0 MOD INSTALL 30" SLIDE BAR / HS KIT \$411 MOD 2" THRESHOLD \$0 MOD INSTALL STANDARD SYMMONS VALVE PACKAGE \$633 MOD INSTALL STANDARD SYMMONS VALVE PACKAGE \$633 MOD INSTALL HANS GROHE THERMOSTATIC VALVE PACKAGE (XLT) \$501 MOD INSTALL POWERS VALVE PACKAGE (XLT) \$656 CURTAIN RODS ROD CURTAIN ROD U CUP HOLDER PAIR \$14 ROD 1" OD 20 GAUGE SS \$71 ROD 1" OD 20 GAUGE SS \$71 ROD 1" OD 20 GAUGE WHITE \$138 FIELD INSTALLED ACCESSORIES LOOSE CURTAIN HEAVY DUTY 66" X 72" WHITE NYLON WTD \$180 LOOSE CURTAIN HEAVY DUTY 66" X 72" WHITE NYLON WTD \$119 LOOSE TUBGUARD P3 PRO FIELD INST 60" X 30" ADA \$74	BUILD TO	ORDER BASE PLUS ACCESSORIES	
Reinforced for Standard Accessories LOOSE SELF-LOCKING PUSH PINS BASE UNIT OPTIONAL ACCESSORIES List: FINISHES STANDARD FINISH- POLYESTER GELCOAT FINISH: WHITE, BONE, BISCUIT SO GRAB BARS S-BAR 24" x 1.25" PEENED SS \$136 S-BAR 24" x 1.25" TEXTURED WHITE \$157 S-BAR 36" x 1.25" TEXTURED WHITE \$157 S-BAR 36" x 1.25" TEXTURED WHITE \$176 INSIDE CURTAIN LINE SEATS (REVISED ADA-ABA 2004) SEAT 28.5" X 21" FRAMELESS WHITE PADDED \$723 FACTORY MODIFICATIONS MOD VALVE DRILLING - SPECIFY HOLE SIZE \$56 MOD 1.25" NO RECESS BF THRESHOLD \$111 MOD 2" THRESHOLD \$0 MOD INSTALL 30" SLIDE BAR / HS KIT \$411 MOD INSTALL 30" SLIDE BAR / HS KIT \$411 MOD INSTALL STANDARD SYMMONS VALVE PACKAGE \$633 MOD INSTALL HANS GROHE THERMOSTATIC VALVE PACKAGE (XLT) \$501 MOD INSTALL HANS GROHE THERMOSTATIC VALVE PACKAGE (XLT) \$551 ROD CURTAIN ROD U CUP HOLDER PAIR \$14 ROD 1" OD 20 GAUGE SS \$71 ROD 1" OD 20 GAUGE SS \$71 ROD 1" OD 20 GAUGE WHITE \$138 FIELD INSTALLED ACCESSORIES LOOSE CURTAIN PREMIUM 66" X 72" WHITE NYLON WTD \$180 LOOSE CURTAIN PREMIUM 66" X 72" WHITE NYLON WTD \$119 LOOSE CURTAIN PREMIUM 66" X 72" WHITE NYLON WTD \$119 LOOSE CURTAIN PREMIUM 66" X 72" WHITE VINYL WTD \$119 LOOSE TUBGUARD P3 PRO FIELD INST 60" X 30" ADA \$74	BASE UNIT 1:		
BASE UNIT OPTIONAL ACCESSORIES FINISHES STANDARD FINISH- POLYESTER GELCOAT FINISH: WHITE, BONE, BISCUIT GRAB BARS S-BAR 24" x 1.25" PEENED SS S-BAR 24" x 1.25" TEXTURED WHITE S-BAR 36" x 1.25" PEENED SS S-BAR 36" x 1.25" PEENED SS S-BAR 36" x 1.25" TEXTURED WHITE INSIDE CURTAIN LINE SEATS (REVISED ADA-ABA 2004) SEAT 28.5" X 21" FRAMELESS WHITE PADDED SEAT 28.5" X 21" FRAMELESS WHITE PADDED S-FACTORY MODIFICATIONS MOD VALVE DRILLING - SPECIFY HOLE SIZE MOD 1.25" NO RECESS BF THRESHOLD MOD 1.25" NO RECESS BF THRESHOLD MOD INSTALL 30" SLIDE BAR / HS KIT MOD 2" THRESHOLD MOD INSTALL 30" SLIDE BAR / HS KIT MOD INSTALL STANDARD SYMMONS VALVE PACKAGE S-GASS MOD INSTALL HANS GROHE THERMOSTATIC VALVE PACKAGE (XLT) S-SOI MOD INSTALL POWERS VALVE PACKAGE (XLT) S-SOI ROD CURTAIN ROD U CUP HOLDER PAIR ROD 1" OD 20 GAUGE SS FIELD INSTALLED ACCESSORIES LOOSE CURTAIN PREMIUM 66" X 72" WHITE NYLON WTD S-180 LOOSE CURTAIN HEAVY DUTY 66" X 72" WHITE VINYL WTD S-119 LOOSE TUBGUARD P3 PRO FIELD INST 60" X 30" ADA S-74		RESHOLD HEIGHT MUDSET Handed by CENTER DI	RAIN OR SEAT SIDE
FINISHES STANDARD FINISH- POLYESTER GELCOAT FINISH: WHITE, BONE, BISCUIT GRAB BARS S-BAR 24" x 1.25" PEENED SS S-BAR 24" x 1.25" TEXTURED WHITE S-BAR 36" x 1.25" PEENED SS S-BAR 36" x 1.25" TEXTURED WHITE S-BAR 36" x 1.25" TEXTURED WHITE	Reinforced		
FINISHES STANDARD FINISH- POLYESTER GELCOAT FINISH: WHITE, BONE, BISCUIT GRAB BARS S-BAR 24" x 1.25" PEENED SS S-BAR 24" x 1.25" TEXTURED WHITE S-BAR 36" x 1.25" PEENED SS S-BAR 36" x 1.25" PEENED SS S-BAR 36" x 1.25" TEXTURED WHITE S-BAR 36" x 1.25" TEXTURED WHITE NOW WH	LOOSE	SELF-LOCKING PUSH PINS	
STANDARD FINISH- POLYESTER GELCOAT FINISH: WHITE, BONE, BISCUIT GRAB BARS S-BAR 24" x 1.25" PEENED SS S-BAR 24" x 1.25" TEXTURED WHITE S-BAR 36" x 1.25" PEENED SS S-BAR 36" x 1.25" PEENED SS S-BAR 36" x 1.25" TEXTURED WHITE INSIDE CURTAIN LINE SEATS (REVISED ADA-ABA 2004) SEAT 28.5" X 21" FRAMELESS WHITE PADDED S-723 FACTORY MODIFICATIONS MOD VALVE DRILLING - SPECIFY HOLE SIZE MOD 1.25" NO RECESS BF THRESHOLD MOD 1.25" NO RECESS BF THRESHOLD MOD INSTALL 30" SLIDE BAR / HS KIT MOD INSTALL 30" SLIDE BAR / HS KIT MOD INSTALL STANDARD SYMMONS VALVE PACKAGE MOD INSTALL STANDARD SYMMONS VALVE PACKAGE S-633 MOD INSTALL HANS GROHE THERMOSTATIC VALVE PACKAGE (XLT) MOD INSTALL POWERS VALVE PACKAGE (XLT) S-656 CURTAIN RODS ROD CURTAIN ROD U CUP HOLDER PAIR ROD 1" OD 20 GAUGE SS S-71 ROD 1" OD 20 GAUGE WHITE S-138 FIELD INSTALLED ACCESSORIES LOOSE CURTAIN PREMIUM 66" X 72" WHITE NYLON WTD S-119 LOOSE TUBGUARD P3 PRO FIELD INST 60" X 30" ADA S-74	BASE UNIT OPT	FIONAL ACCESSORIES	List:
S-BAR 24" x 1.25" PEENED SS \$136 S-BAR 24" x 1.25" TEXTURED WHITE \$157 S-BAR 36" x 1.25" PEENED SS \$138 S-BAR 36" x 1.25" TEXTURED WHITE \$176 INSIDE CURTAIN LINE SEATS (REVISED ADA-ABA 2004) SEAT 28.5" X 21" FRAMELESS WHITE PADDED \$723 FACTORY MODIFICATIONS MOD VALVE DRILLING - SPECIFY HOLE SIZE \$56 MOD 1.25" NO RECESS BF THRESHOLD \$111 MOD 2" THRESHOLD \$0 MOD INSTALL 30" SLIDE BAR / HS KIT \$411 MOD INSTALL STANDARD SYMMONS VALVE PACKAGE \$633 MOD INSTALL STANDARD SYMMONS VALVE PACKAGE \$633 MOD INSTALL HANS GROHE THERMOSTATIC VALVE PACKAGE (XLT) \$501 MOD INSTALL POWERS VALVE PACKAGE (XLT) \$656 CURTAIN RODS ROD CURTAIN ROD U CUP HOLDER PAIR \$14 ROD 1" OD 20 GAUGE SS \$71 ROD 1" OD 20 GAUGE WHITE \$138 FIELD INSTALLED ACCESSORIES LOOSE CURTAIN PREMIUM 66" X 72" WHITE NYLON WTD \$180 LOOSE CURTAIN HEAVY DUTY 66" X 72" WHITE VINYL WTD \$119 LOOSE TUBGUARD P3 PRO FIELD INST 60" X 30" ADA \$74	FINISHES		
GRAB BARS S-BAR 24" x 1.25" PEENED SS \$136 S-BAR 24" x 1.25" TEXTURED WHITE \$157 S-BAR 36" x 1.25" PEENED SS \$138 S-BAR 36" x 1.25" TEXTURED WHITE \$176 INSIDE CURTAIN LINE SEATS (REVISED ADA-ABA 2004) SEAT 28.5" X 21" FRAMELESS WHITE PADDED \$723 FACTORY MODIFICATIONS MOD VALVE DRILLING - SPECIFY HOLE SIZE \$56 MOD 1.25" NO RECESS BF THRESHOLD \$111 MOD 2" THRESHOLD \$0 MOD INSTALL 30" SLIDE BAR / HS KIT \$411 MOD INSTALL 30" SLIDE BAR / HS KIT \$411 MOD INSTALL STANDARD SYMMONS VALVE PACKAGE \$633 MOD INSTALL HANS GROHE THERMOSTATIC VALVE PACKAGE (XLT) \$501 MOD INSTALL POWERS VALVE PACKAGE (XLT) \$656 CURTAIN RODS ROD CURTAIN ROD U CUP HOLDER PAIR \$14 ROD 1" OD 20 GAUGE SS \$71 ROD 1" OD 20 GAUGE WHITE \$138 FIELD INSTALLED ACCESSORIES LOOSE CURTAIN PREMIUM 66" X 72" WHITE NYLON WTD \$180 LOOSE CURTAIN PREMIUM 66" X 72" WHITE NYLON WTD \$119 LOOSE TUBGUARD P3 PRO FIELD INST 60" X 30" ADA \$74	STANDARD	FINISH- POLYESTER GELCOAT FINISH: WHITE, BONE, BISCUIT	\$0
SBAR 24" x 1.25" TEXTURED WHITE \$157		,	
S-BAR 36" x 1.25" PEENED SS \$138 S-BAR 36" x 1.25" TEXTURED WHITE \$176 INSIDE CURTAIN LINE SEATS (REVISED ADA-ABA 2004) SEAT 28.5" X 21" FRAMELESS WHITE PADDED \$723 FACTORY MODIFICATIONS MOD VALVE DRILLING - SPECIFY HOLE SIZE \$56 MOD 1.25" NO RECESS BF THRESHOLD \$111 MOD 2" THRESHOLD \$0 MOD INSTALL 30" SLIDE BAR / HS KIT \$411 MOD INSTALL STANDARD SYMMONS VALVE PACKAGE \$633 MOD INSTALL STANDARD SYMMONS VALVE PACKAGE \$633 MOD INSTALL HANS GROHE THERMOSTATIC VALVE PACKAGE (XLT) \$501 MOD INSTALL POWERS VALVE PACKAGE (XLT) \$656 CURTAIN RODS ROD CURTAIN ROD U CUP HOLDER PAIR \$14 ROD 1" OD 20 GAUGE SS \$71 ROD 1" OD 20 GAUGE WHITE \$138 FIELD INSTALLED ACCESSORIES LOOSE CURTAIN PREMIUM 66" X 72" WHITE NYLON WTD \$180 LOOSE CURTAIN HEAVY DUTY 66" X 72" WHITE VINYL WTD \$119 LOOSE TUBGUARD P3 PRO FIELD INST 60" X 30" ADA \$74	S-BAR		\$136
S-BAR 36" x 1.25" TEXTURED WHITE \$176 INSIDE CURTAIN LINE SEATS (REVISED ADA-ABA 2004) SEAT 28.5" X 21" FRAMELESS WHITE PADDED \$723 FACTORY MODIFICATIONS MOD VALVE DRILLING - SPECIFY HOLE SIZE \$56 MOD 1.25" NO RECESS BF THRESHOLD \$111 MOD 2" THRESHOLD \$0 MOD INSTALL 30" SLIDE BAR / HS KIT \$411 MOD INSTALL STANDARD SYMMONS VALVE PACKAGE \$633 MOD INSTALL STANDARD SYMMONS VALVE PACKAGE \$633 MOD INSTALL HANS GROHE THERMOSTATIC VALVE PACKAGE (XLT) \$501 MOD INSTALL POWERS VALVE PACKAGE (XLT) \$656 CURTAIN RODS ROD CURTAIN ROD U CUP HOLDER PAIR \$14 ROD 1" OD 20 GAUGE SS \$71 ROD 1" OD 20 GAUGE WHITE \$138 FIELD INSTALLED ACCESSORIES LOOSE CURTAIN PREMIUM 66" X 72" WHITE NYLON WTD \$180 LOOSE CURTAIN HEAVY DUTY 66" X 72" WHITE VINYL WTD \$119 LOOSE TUBGUARD P3 PRO FIELD INST 60" X 30" ADA \$74	S-BAR	24" x 1.25" TEXTURED WHITE	
INSIDE CURTAIN LINE SEATS (REVISED ADA-ABA 2004) SEAT 28.5" X 21" FRAMELESS WHITE PADDED \$723 FACTORY MODIFICATIONS MOD VALVE DRILLING - SPECIFY HOLE SIZE \$56 MOD 1.25" NO RECESS BF THRESHOLD \$111 MOD 2" THRESHOLD \$0 MOD INSTALL 30" SLIDE BAR / HS KIT \$411 MOD INSTALL STANDARD SYMMONS VALVE PACKAGE \$633 MOD INSTALL STANDARD SYMMONS VALVE PACKAGE \$633 MOD INSTALL HANS GROHE THERMOSTATIC VALVE PACKAGE (XLT) \$501 MOD INSTALL POWERS VALVE PACKAGE (XLT) \$656 CURTAIN RODS ROD CURTAIN ROD U CUP HOLDER PAIR \$14 ROD 1" OD 20 GAUGE SS \$71 ROD 1" OD 20 GAUGE WHITE \$138 FIELD INSTALLED ACCESSORIES LOOSE CURTAIN PREMIUM 66" X 72" WHITE NYLON WTD \$180 LOOSE CURTAIN HEAVY DUTY 66" X 72" WHITE VINYL WTD \$119 LOOSE TUBGUARD P3 PRO FIELD INST 60" X 30" ADA \$74	S-BAR	36" x 1.25" PEENED SS	\$138
FACTORY MODIFICATIONS MOD VALVE DRILLING - SPECIFY HOLE SIZE \$56 MOD 1.25" NO RECESS BF THRESHOLD \$111 MOD 2" THRESHOLD \$0 MOD INSTALL 30" SLIDE BAR / HS KIT \$411 MOD INSTALL STANDARD SYMMONS VALVE PACKAGE \$633 MOD INSTALL STANDARD SYMMONS VALVE PACKAGE \$633 MOD INSTALL HANS GROHE THERMOSTATIC VALVE PACKAGE (XLT) \$501 MOD INSTALL POWERS VALVE PACKAGE (XLT) \$656 CURTAIN RODS ROD CURTAIN ROD U CUP HOLDER PAIR \$14 ROD 1" OD 20 GAUGE SS \$71 ROD 1" OD 20 GAUGE WHITE \$138 FIELD INSTALLED ACCESSORIES LOOSE CURTAIN PREMIUM 66" X 72" WHITE NYLON WTD \$180 LOOSE CURTAIN HEAVY DUTY 66" X 72" WHITE VINYL WTD \$119 LOOSE TUBGUARD P3 PRO FIELD INST 60" X 30" ADA \$74		36" x 1.25" TEXTURED WHITE	\$176
FACTORY MODIFICATIONS MOD VALVE DRILLING - SPECIFY HOLE SIZE \$56 MOD 1.25" NO RECESS BF THRESHOLD \$111 MOD 2" THRESHOLD \$0 MOD INSTALL 30" SLIDE BAR / HS KIT \$411 MOD INSTALL STANDARD SYMMONS VALVE PACKAGE \$633 MOD INSTALL STANDARD SYMMONS VALVE PACKAGE \$633 MOD INSTALL HANS GROHE THERMOSTATIC VALVE PACKAGE (XLT) \$501 MOD INSTALL POWERS VALVE PACKAGE (XLT) \$656 CURTAIN RODS ROD CURTAIN ROD U CUP HOLDER PAIR \$14 ROD 1" OD 20 GAUGE SS \$71 ROD 1" OD 20 GAUGE WHITE \$138 FIELD INSTALLED ACCESSORIES LOOSE CURTAIN PREMIUM 66" X 72" WHITE NYLON WTD \$180 LOOSE CURTAIN HEAVY DUTY 66" X 72" WHITE VINYL WTD \$119 LOOSE TUBGUARD P3 PRO FIELD INST 60" X 30" ADA \$74	INSIDE CURTAI	N LINE SEATS (REVISED ADA-ABA 2004)	
MOD VALVE DRILLING - SPECIFY HOLE SIZE \$56 MOD 1.25" NO RECESS BF THRESHOLD \$111 MOD 2" THRESHOLD \$0 MOD INSTALL 30" SLIDE BAR / HS KIT \$411 MOD INSTALL STANDARD SYMMONS VALVE PACKAGE \$633 MOD INSTALL HANS GROHE THERMOSTATIC VALVE PACKAGE (XLT) \$501 MOD INSTALL POWERS VALVE PACKAGE (XLT) \$656 CURTAIN RODS ROD CURTAIN ROD U CUP HOLDER PAIR \$14 ROD 1" OD 20 GAUGE SS \$71 ROD 1" OD 20 GAUGE WHITE \$138 FIELD INSTALLED ACCESSORIES LOOSE CURTAIN PREMIUM 66" X 72" WHITE NYLON WTD \$180 LOOSE CURTAIN HEAVY DUTY 66" X 72" WHITE VINYL WTD \$119 LOOSE TUBGUARD P3 PRO FIELD INST 60" X 30" ADA \$74		28.5" X 21" FRAMELESS WHITE PADDED	\$723
MOD 1.25" NO RECESS BF THRESHOLD \$111 MOD 2" THRESHOLD \$0 MOD INSTALL 30" SLIDE BAR / HS KIT \$411 MOD INSTALL STANDARD SYMMONS VALVE PACKAGE \$633 MOD INSTALL HANS GROHE THERMOSTATIC VALVE PACKAGE (XLT) \$501 MOD INSTALL POWERS VALVE PACKAGE (XLT) \$656 CURTAIN RODS ROD CURTAIN ROD U CUP HOLDER PAIR \$14 ROD 1" OD 20 GAUGE SS \$71 ROD 1" OD 20 GAUGE WHITE \$138 FIELD INSTALLED ACCESSORIES LOOSE CURTAIN PREMIUM 66" X 72" WHITE NYLON WTD \$180 LOOSE CURTAIN HEAVY DUTY 66" X 72" WHITE VINYL WTD \$119 LOOSE TUBGUARD P3 PRO FIELD INST 60" X 30" ADA \$74	FACTORY MOD		
MOD 2" THRESHOLD \$0 MOD INSTALL 30" SLIDE BAR / HS KIT \$411 MOD INSTALL STANDARD SYMMONS VALVE PACKAGE \$633 MOD INSTALL HANS GROHE THERMOSTATIC VALVE PACKAGE (XLT) \$501 MOD INSTALL POWERS VALVE PACKAGE (XLT) \$656 CURTAIN RODS ROD CURTAIN ROD U CUP HOLDER PAIR \$14 ROD 1" OD 20 GAUGE SS \$71 ROD 1" OD 20 GAUGE WHITE \$138 FIELD INSTALLED ACCESSORIES LOOSE CURTAIN PREMIUM 66" X 72" WHITE NYLON WTD \$180 LOOSE CURTAIN HEAVY DUTY 66" X 72" WHITE VINYL WTD \$119 LOOSE TUBGUARD P3 PRO FIELD INST 60" X 30" ADA \$74			
MOD INSTALL 30" SLIDE BAR / HS KIT \$411 MOD INSTALL STANDARD SYMMONS VALVE PACKAGE \$633 MOD INSTALL HANS GROHE THERMOSTATIC VALVE PACKAGE (XLT) \$501 MOD INSTALL POWERS VALVE PACKAGE (XLT) \$656 CURTAIN RODS ROD CURTAIN ROD U CUP HOLDER PAIR \$14 ROD 1" OD 20 GAUGE SS \$71 ROD 1" OD 20 GAUGE WHITE \$138 FIELD INSTALLED ACCESSORIES LOOSE CURTAIN PREMIUM 66" X 72" WHITE NYLON WTD \$180 LOOSE CURTAIN HEAVY DUTY 66" X 72" WHITE VINYL WTD \$119 LOOSE TUBGUARD P3 PRO FIELD INST 60" X 30" ADA \$74			
MOD INSTALL STANDARD SYMMONS VALVE PACKAGE \$633 MOD INSTALL HANS GROHE THERMOSTATIC VALVE PACKAGE (XLT) \$501 MOD INSTALL POWERS VALVE PACKAGE (XLT) \$656 CURTAIN RODS ROD CURTAIN ROD U CUP HOLDER PAIR \$14 ROD 1" OD 20 GAUGE SS \$71 ROD 1" OD 20 GAUGE WHITE \$138 FIELD INSTALLED ACCESSORIES LOOSE CURTAIN PREMIUM 66" X 72" WHITE NYLON WTD \$180 LOOSE CURTAIN HEAVY DUTY 66" X 72" WHITE VINYL WTD \$119 LOOSE TUBGUARD P3 PRO FIELD INST 60" X 30" ADA \$74			
MOD INSTALL HANS GROHE THERMOSTATIC VALVE PACKAGE (XLT) \$501 MOD INSTALL POWERS VALVE PACKAGE (XLT) \$656 CURTAIN RODS ROD CURTAIN ROD U CUP HOLDER PAIR \$14 ROD 1" OD 20 GAUGE SS \$71 ROD 1" OD 20 GAUGE WHITE \$138 FIELD INSTALLED ACCESSORIES LOOSE CURTAIN PREMIUM 66" X 72" WHITE NYLON WTD \$180 LOOSE CURTAIN HEAVY DUTY 66" X 72" WHITE VINYL WTD \$119 LOOSE TUBGUARD P3 PRO FIELD INST 60" X 30" ADA \$74		INSTALL 30" SLIDE BAR / HS KIT	
MOD INSTALL POWERS VALVE PACKAGE (XLT) \$656 CURTAIN RODS ROD CURTAIN ROD U CUP HOLDER PAIR \$14 ROD 1" OD 20 GAUGE SS \$71 ROD 1" OD 20 GAUGE WHITE \$138 FIELD INSTALLED ACCESSORIES LOOSE CURTAIN PREMIUM 66" X 72" WHITE NYLON WTD \$180 LOOSE CURTAIN HEAVY DUTY 66" X 72" WHITE VINYL WTD \$119 LOOSE TUBGUARD P3 PRO FIELD INST 60" X 30" ADA \$74	MOD	INSTALL STANDARD SYMMONS VALVE PACKAGE	
CURTAIN RODS ROD CURTAIN ROD U CUP HOLDER PAIR \$14 ROD 1" OD 20 GAUGE SS \$71 ROD 1" OD 20 GAUGE WHITE \$138 FIELD INSTALLED ACCESSORIES LOOSE CURTAIN PREMIUM 66" X 72" WHITE NYLON WTD \$180 LOOSE CURTAIN HEAVY DUTY 66" X 72" WHITE VINYL WTD \$119 LOOSE TUBGUARD P3 PRO FIELD INST 60" X 30" ADA \$74	MOD		\$501
ROD CURTAIN ROD U CUP HOLDER PAIR \$14 ROD 1" OD 20 GAUGE SS \$71 ROD 1" OD 20 GAUGE WHITE \$138 FIELD INSTALLED ACCESSORIES LOOSE CURTAIN PREMIUM 66" X 72" WHITE NYLON WTD \$180 LOOSE CURTAIN HEAVY DUTY 66" X 72" WHITE VINYL WTD \$119 LOOSE TUBGUARD P3 PRO FIELD INST 60" X 30" ADA \$74			\$656
ROD 1" OD 20 GAUGE SS \$71 ROD 1" OD 20 GAUGE WHITE \$138 FIELD INSTALLED ACCESSORIES LOOSE CURTAIN PREMIUM 66" X 72" WHITE NYLON WTD \$180 LOOSE CURTAIN HEAVY DUTY 66" X 72" WHITE VINYL WTD \$119 LOOSE TUBGUARD P3 PRO FIELD INST 60" X 30" ADA \$74			
ROD 1" OD 20 GAUGE WHITE \$138 FIELD INSTALLED ACCESSORIES LOOSE CURTAIN PREMIUM 66" X 72" WHITE NYLON WTD \$180 LOOSE CURTAIN HEAVY DUTY 66" X 72" WHITE VINYL WTD \$119 LOOSE TUBGUARD P3 PRO FIELD INST 60" X 30" ADA \$74	ROD		
FIELD INSTALLED ACCESSORIES LOOSE CURTAIN PREMIUM 66" X 72" WHITE NYLON WTD \$180 LOOSE CURTAIN HEAVY DUTY 66" X 72" WHITE VINYL WTD \$119 LOOSE TUBGUARD P3 PRO FIELD INST 60" X 30" ADA \$74			
LOOSE CURTAIN PREMIUM 66" X 72" WHITE NYLON WTD \$180 LOOSE CURTAIN HEAVY DUTY 66" X 72" WHITE VINYL WTD \$119 LOOSE TUBGUARD P3 PRO FIELD INST 60" X 30" ADA \$74			\$138
LOOSE CURTAIN HEAVY DUTY 66" X 72" WHITE VINYL WTD \$119 LOOSE TUBGUARD P3 PRO FIELD INST 60" X 30" ADA \$74			
LOOSE TUBGUARD P3 PRO FIELD INST 60" X 30" ADA \$74			
ADDITIONAL ACCESSORIES AND SERVICES MAY BE AVAILABLE UPON REQUEST			\$74
	ADDITIONAL ACCE	ESSORIES AND SERVICES MAY BE AVAILABLE UPON REQUEST	

G 6037 IBS 3P MAS

PHOTOGRAPH AT LEFT **ILLUSTRATES PACKAGE ONE** (HANDED BY SEAT LEFT)

Sanitary Grade **Polyester Gelcoat Three Year Warranty**

Primary Applications:

- Healthcare
- College Dormitory
- Hospitality
- Schools
- Assisted Living

MAS Roll-In Shower Threshold Requirements:

NO CURB ALLOWED 1.25" RECESS THRESHOLD





711B	rev. 09/25/07
G 6037 I 3P MAS	
OD: 64" x 35" x 75.25"	
ID: 60" x 32" CENTER POINT	
WEIGHT: 230	
LOAD FACTOR: 1.88	
HANDED BY: CENTER DRAIN O	R SEAT L/R

Special Notes: This unit complies with MAS, ANSI Z124.2, NAHB, UPC, ASTM F462, ASTM E84.

Warranty: Gelcoat models have a 3 year limited warranty. Acrylic models have a 5 year limited warranty. Pumps, parts, and accessories 1 year limited warranty. For further details please refer to the complete warranty section.

Due to the nature of the materials, dimensions may vary +/- 1/2"

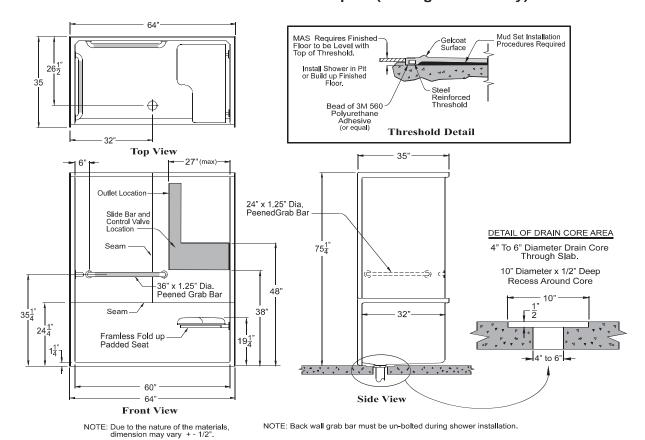
DRAWING REQUEST MUST BE MADE FOR PACKAGE 2 DRAWING AND BULIT TO ORDER UNITS.



Hamilton Bathware/Praxis Companies, LLC.

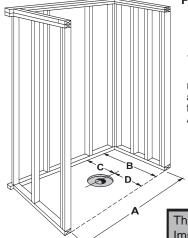
PACKAGE ONE - MAS G 6037 IBS 3P MAS

No modifications accepted (Packaged units only)



MAS COMPLIANCE REQUIREMENTS

For ADA compliance with seat: Installed accessories must include: L-shaped padded fold up seat, two horizontal grab bars, pressure balancing mixing valve, hand held shower with slide bar (on back wall within reach of seated user), vacuum breaker and 60" hose. Unit and accessories must be installed per MAS and Praxis guidelines.



FRAMING DIMENSIONS

Α	В	С	D
64 <u>1</u> "	35"	$26\frac{1}{2}$	8 <u>1</u> "

10" Diameter x 1/2" Deep Recess Around Drain Core

Unit must be installed into a recessed pit -or- build up finished floor to comply with ADA threshold guidelines.

STANDARD FEATURES

- · High gloss gelcoat finish
- Low threshold entry
- Three piece design
- White padded fold up seat
- Stainless steel grab bars

STANDARD CODES

- ANSI Z124.2
- ASTM F463
- ASTM E84
- SBCCI
- NAHB
- UPC
- HB

(when fully equipped)

MASSACHUSETTS ARCHITECTURAL

ACCESS BOARD

MAS

Unit configured with standard features, pressure balanced control valve and hand held shower package.

Confirm any requested loose accessories desired by circling the items on page one. Submittal drawing required for Prepackaged model. **NO MODIFICATIONS ACCEPTED.**

All built to order model configurations and submittal drawings must be ordered.

UPC/SKU NUMBERS Left Hand Valve: Right Hand Valve:

This model included in the **PRAXIS QUALITY INSTALLATION ASSURANCE PROGRAM.**Important installation procedures **MUST** be followed for the fixture to be granted a warranty.

ATTENTION PLUMBING CONTRACTOR!!! THIS ORDER WILL NOT BE PROCESSED UNLESS THIS DOCUMENT IS SIGNED, DATED AND A CONTACT PHONE NUMBER OF THE PLUMBING CONTRACTOR IS PROVIDED. FOR ORDERS OF FOUR OR MORE UNITS, PARTICIPATION IN THE PRAXIS QUALITY INSTALLATION ASSURANCE PROGRAM IS MANDATORY FOR ACTIVATION OF PRODUCT WARRANTY.

Signed: CONTRACTOR Date: Contact Phone Number: CONTRACTOR

Praxis Quality Installation Assurance Program Information: Phone: (800)-759-7744 ext: 29. Customer Service: (800)-443-7269 Fax: (731)-925-0379

40" Gelcoat Remodel Shower



Hamilton

ADA/ANSI Transfer Showers SECTIONAL GELCOAT

712A- NO MODIFICATIONS TO PACKAGES. FOR BUIL	LT TO ORDER UNIT, SELECT BASE UNIT AND ACCESSORIES.
PKG ONE-ADA/ANSI: G 3637 IBS 3P	List: \$2043
.5" NO RECESS BF THRESHOLD MUDS	
Handed by Valve Wall L/R WHITE	
Factory Installed Accessories (VALVE/SHOWE	R KIT NOT INCLUDED IN PKG1)
L-BAR 33.5" X 20" X 1.5" SMOOTH SS	
S-BAR 24" x 1.5" SMOOTH SS	
SEAT 32" X 21" FRAMELESS WHITE H	DPE FOLD UP
LOOSE SELF-LOCKING PUSH PINS	
FOR ADA/ANSI COMPLIANCE: 0.5" CURB ALLOWED, I	
VERTICAL GRAB BAR, SEAT, PRESSURE BALANCING MI	
VACUUM BREAKER AND 60" HOSE. UNIT AND ACCESS	ORIES INSTALLED PER ADA/ANSI & PRAXIS
INSTALLATION & WARRANTY GUIDELINES.	
BUILD TO ORDER BASE PLUS	SACCESSORIES

INSTALLATION 8	WARRANTY GUIDELINES.	
BUILD TO	ORDER BASE PLUS ACCESSORIES	
BASE UNIT 1:	G 3637 I 3P	List: \$961
SPECIFY T	THRESHOLD HEIGHT MUDSET	·
	y Valve Wall L/R	
Reinforce	d for Standard Accessories	
LOOSE	SELF-LOCKING PUSH PINS	
BASE UNIT O	PTIONAL ACCESSORIES	List:
FINISHES		
STANDAR	D FINISH- POLYESTER GELCOAT FINISH: WHITE, BONE, BISCUIT	\$0
GRAB BARS		
S-BAR	24" x 1.5" SMOOTH SS	\$128
S-BAR	24" x 1.25" SMOOTH WHITE	\$154
L-BAR	33.5" X 20" X 1.5" SMOOTH SS	\$182
L-BAR	33.5" X 20" X 1.25" SMOOTH WHITE	\$284
INSIDE CURTA	AIN LINE SEATS (REVISED ADA-ABA 2004)	
SEAT	32" X 21" FRAMELESS WHITE HDPE FOLD UP	\$747
SEAT	32" X 21" FRAMELESS WHITE PADDED FOLD UP	\$747
SEAT	32" X 21" FRAMELESS WOODGRAIN PHENOLIC FOLD UP	\$747
FACTORY MO		
MOD	VALVE DRILLING - SPECIFY HOLE SIZE	\$56
MOD	.5" NO RECESS BF THRESHOLD	\$111
MOD	INSTALL STANDARD SYMMONS VALVE PACKAGE	\$633
MOD	INSTALL HANS GROHE THERMOSTATIC VALVE PACKAGE (XLT)	\$501
MOD	INSTALL POWERS VALVE PACKAGE (XLT)	\$656
MOD	INSTALL 30" SLIDE BAR / HS KIT	\$411
MOD	ARMORSHIELD P3 PROTECTION	\$149
CURTAIN ROD		
ROD	CURTAIN ROD U CUP HOLDER PAIR	\$14
ROD	1" OD 20 GAUGE SS	\$71
ROD	1" OD 20 GAUGE WHITE	\$138
	LED ACCESSORIES	
LOOSE	CURTAIN PREMIUM 42" X 72" WHITE NYLON WTD	\$118
LOOSE	CURTAIN HEAVY DUTY 42" X 72" WHITE VINYL WTD	\$96
LOOSE	TUBGUARD P3 PRO FIELD INST 36" ADA	\$74
ADDITIONAL AC	CESSORIES AND SERVICES MAY BE AVAILABLE UPON REQUEST	

G 3637 IBS 3P

PHOTOGRAPH AT LEFT
ILLUSTRATES PACKAGE ONE
(HANDED BY VALVE WALL RIGHT)

Sanitary Grade Polyester Gelcoat Three Year Warranty

Primary Applications:

- Healthcare
- College Dormitory
- Hospitality
- Assisted Living

ADA Transfer Shower Threshold Requirements:

.50" NO RECESS THRESHOLD



712A	rev. 09/25/07
G 3637 I 3P	
OD: 40.25" x 39.5" x 77.25"	
ID: 36" x 36" CENTER POINT	
WEIGHT: 165	
LOAD FACTOR: 1.06	
HANDED BY: VALVE WALL L/R	

*UNIT IS NOT AVAILABLE IN NORTHEAST MARKET. SEE COMPARABLE UNIT 713 G 3636 IBS 3P.

Special Notes: This unit complies with ANSI Z124.2, ICC/ ANSI A117.1, UPC, HUD, ASTM F462, ASTM E84, ADA, ABA, SBCCI, NAHB, UFAS.

Warranty: Gelcoat models have a 3 year limited warranty. Acrylic models have a 5 year limited warranty. Pumps, parts, and accessories 1 year limited warranty. For further details please refer to the complete warranty section.

Due to the nature of the materials, dimensions may vary +/- 1/2".

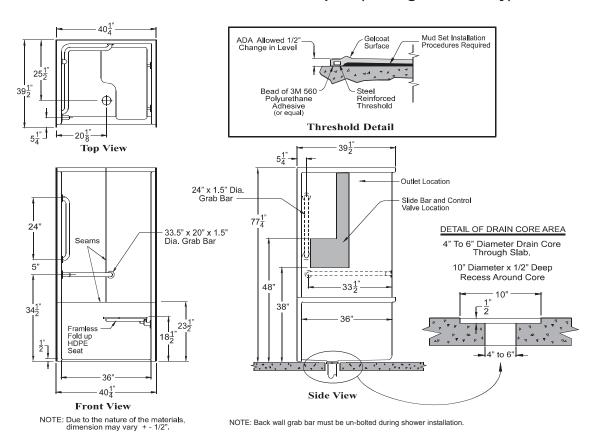
DRAWING REQUEST MUST BE MADE FOR PACKAGE 2 DRAWING AND BULIT TO ORDER UNITS.



Hamilton Bathware/Praxis Companies, LLC.

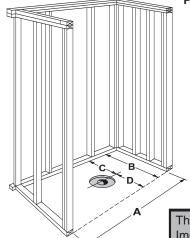
PACKAGE ONE - ADA/ANSI G 3637 IBS 3P

No modifications accepted (Packaged units only)



ADA COMPLIANCE REQUIREMENTS

For ADA compliance Installed accessories must include: L-shaped fold up seat, horizontal L-grab bar, vertical grab bar near the entry, pressure balancing mixing valve, hand held shower with slide bar, vacuum breaker and 60" hose. Unit and accessories must be installed per ADA and Praxis guidelines.



FRAMING DIMENSIONS

Α	В	С	D
4017	39 <u>1</u> "	$25\frac{1}{2}$	14"

10" Diameter x 1/2" Deep Recess Around Drain Core

STANDARD FEATURES

- · High gloss gelcoat finish
- Low threshold entry
- · Three piece design
- HDPE fold up seat
- Stainless steel grab bars

STANDARD CODES

- ANSI Z124.2
 - ASTM F463
 - ASTM E84
 - SBCCI

 - UPC
 - NAHB

(when fully equipped)

Unit configured with standard features, pressure balanced control valve and hand held shower package.

ADA CODES ICC/ANSI A117.1

HUD/ADA

UFAS

Confirm any requested loose accessories desired by circling the items on page one. Submittal drawing required for Prepackaged model. NO MODIFICATIONS ACCEPTED.

All built to order model configurations and submittal drawings must be ordered.

UPC/SKU NUMBERS Left Hand Valve: Right Hand Valve:

This model included in the PRAXIS QUALITY INSTALLATION ASSURANCE PROGRAM. Important installation procedures MUST be followed for the fixture to be granted a warranty.

ATTENTION PLUMBING CONTRACTOR!!! THIS ORDER WILL NOT BE PROCESSED UNLESS THIS DOCUMENT IS SIGNED, DATED AND A CONTACT PHONE NUMBER OF THE PLUMBING CONTRACTOR IS PROVIDED. FOR ORDERS OF FOUR OR MORE UNITS, PARTICIPATION IN THE PRAXIS QUALITY INSTALLATION ASSURANCE PROGRAM IS MANDATORY FOR ACTIVATION OF PRODUCT WARRANTY.

Signed: CONTRACTOR Date: Contact Phone Number: CONTRACTOR

Praxis Quality Installation Assurance Program Information: Phone: (800)-759-7744 ext: 29. Customer Service: (800)-443-7269 Fax: (731)-925-0379

40" Gelcoat Remodel Shower



Hamilton

MAS Transfer Showers SECTIONAL GELCOAT

WAS Irans	ster Snowers Sectional Gelcoal	
712B- NO N	NODIFICATIONS TO PACKAGES. FOR BUILT TO ORDER UNIT, SELECT BAS	SE UNIT AND ACCESSORIES.
		t: \$1930
	ECESS BF THRESHOLD MUDSET	
	by Valve Wall L/R WHITE POLYESTER GELCOAT FINI	
	nstalled Accessories (VALVE/SHOWER KIT NOT INCLUDED IN P	KG1)
L-BAR	33.5" X 20" X 1.25" PEENED SS	
SEAT	32" X 21" FRAMELESS WHITE PADDED FOLD UP	
LOOSE	SELF-LOCKING PUSH PINS	
	LIANCE INSTALLED ACCESSORIES MUST INCLUDE PEENED OR TEXT	
PRESSURE BALAI	NCING MIXING VALVE, HAND HELD SHOWER WITH SLIDE BAR, VA	CUUM BREAKER AND 60"
HOSE. UNIT AND	ACCESSORIES INSTALLED PER MAS & PRAXIS INSTALLATION & V	WARRANTY GUIDELINES.
BUILD TO	O ORDER BASE PLUS ACCESSORIES	5
BASE UNIT 1:		List: \$951
SPECIFY T	THRESHOLD HEIGHT MUDSET	
Handed b	by Valve Wall L/R	
Reinforce	ed for Standard Accessories	
LOOSE	SELF-LOCKING PUSH PINS	
BASE UNIT O	PTIONAL ACCESSORIES	List: \$
FINISHES		
STANDAR	D FINISH- POLYESTER GELCOAT FINISH: WHITE, BONE, BISCUIT	Γ \$0
GRAB BARS		
L-BAR	33.5" X 20" X 1.25" PEENED SS	\$232
L-BAR	33.5" X 20" X 1.25" TEXTURED WHITE	\$290
INSIDE CURTA	AIN LINE SEATS (REVISED ADA-ABA 2004)	
SEAT	32" X 21" FRAMELESS WHITE PADDED FOLD UP	\$747
SEAT	32" X 14.5" WHITE PADDED W/LEGS (Bariatrics)	\$1281
FACTORY MO		
MOD	VALVE DRILLING - SPECIFY HOLE SIZE	\$56
MOD	.5" NO RECESS BF THRESHOLD	\$111
MOD	INSTALL STANDARD SYMMONS VALVE PACKAGE	\$633
MOD	INSTALL HANS GROHE THERMOSTATIC VALVE PACKAGE (XL	T) \$501
MOD	INSTALL POWERS VALVE PACKAGE (XLT)	\$656
MOD	INSTALL 30" SLIDE BAR / HS KIT	\$411
CURTAIN ROD)S	
ROD	CURTAIN ROD U CUP HOLDER PAIR	\$14
ROD	1" OD 20 GAUGE SS	\$71
ROD	1" OD 20 GAUGE WHITE	\$138
	LED ACCESSORIES	·
LOOSE	CURTAIN PREMIUM 42" X 72" WHITE NYLON WTD	\$118
LOOSE	TUBGUARD P3 PRO FIELD INST 36" ADA	\$74
	CESSORIES AND SERVICES MAY BE AVAILABLE UPON REQUEST	

^{*}UNIT IS NOT AVAILABLE IN NORTHEAST MARKET. SEE COMPARABLE UNIT G 3636 IBS 3P MAS.

G 3637 IBS 3P MAS PHOTOGRAPH AT LEFT

ILLUSTRATES PACKAGE ONE
(HANDED BY VALVE WALL RIGHT)

Sanitary Grade Polyester Gelcoat Three Year Warranty

Primary Applications:

- Healthcare
- College Dormitory
- Hospitality
- Assisted Living

MAS Transfer Shower Threshold Requirements:

.50" NO RECESS THRESHOLD



710D

/ 12B	rev. 09/25/0/
G 3637 I 3P MAS	
OD: 40.25" x 39.5" x 77.25"	
ID: 36" x 36" CENTER POINT	
WEIGHT: 165	
LOAD FACTOR: 1.06	
HANDED BY: VALVE WALL L/R	

Special Notes: This unit complies with MAS, ANSI Z124.2, NAHB, UPC, ASTM F462, ASTM E84.

Warranty: Gelcoat models have a 3 year limited warranty. Acrylic models have a 5 year limited warranty. Pumps, parts, and accessories 1 year limited warranty. For further details please refer to the complete warranty section.

Due to the nature of the materials, dimensions may vary +/- 1/2".

DRAWING REQUEST MUST BE MADE FOR PACKAGE 2 DRAWING AND BULIT TO ORDER UNITS.

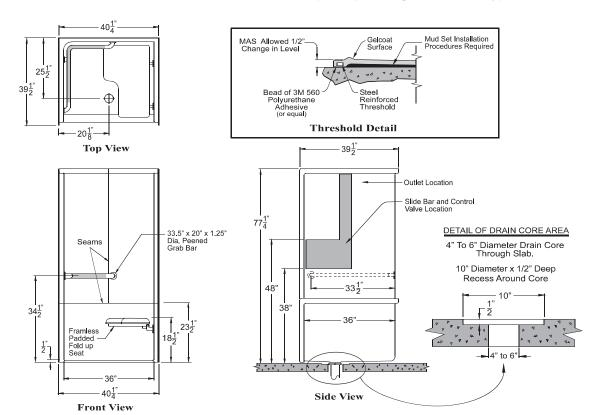


00 /05 /07

Hamilton Bathware/Praxis Companies, LLC.

PACKAGE ONE - MAS G 3637 IBS 3P MAS

No modifications accepted (Packaged units only)



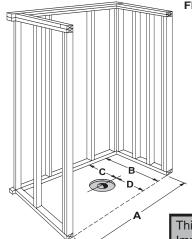
NOTE: Due to the nature of the materials, dimension may vary + - 1/2".

NOTE: Back wall grab bar must be un-bolted during shower installation.

MAS COMPLIANCE REQUIREMENTS

For MAS compliance Installed accessories must include: peened L-grab bar, padded L-shaped fold up seat, pressure balancing mixing valve, hand held shower with 30" slide bar, vacuum breaker and 60" hose.

Unit and accessories must be installed per MAS and Praxis guidelines.



FRAMING DIMENSIONS

Α	В	С	D
4017	39 <u>1</u> "	$25\frac{1}{2}$	14"

10" Diameter x 1/2" Deep Recess Around Drain Core

STANDARD FEATURES

- High gloss gelcoat finish
- Low threshold entry
- Three piece design
- White padded fold up seat
- Stainless steel grab bar

STANDARD CODES

- ANSI Z124.2
- ASTM F463
- ASTM E84
- SBCCI
- NAHB
- NAHE

UPC

MASSACHUSETTS ARCHITECTURAL ACCESS BOARD

MAS

(when fully equipped)
Unit configured with standard
features, pressure balanced
control valve and hand held
shower package.

Confirm any requested loose accessories desired by circling the items on page one. Submittal drawing required for Prepackaged model. **NO MODIFICATIONS ACCEPTED.**

All built to order model configurations and submittal drawings must be ordered.

UPC/SKU NUMBERS Left Hand Valve: _____ Right Hand Valve:____

This model included in the **PRAXIS QUALITY INSTALLATION ASSURANCE PROGRAM.**Important installation procedures **MUST** be followed for the fixture to be granted a warranty.

ATTENTION PLUMBING CONTRACTOR!!! THIS ORDER WILL NOT BE PROCESSED UNLESS THIS DOCUMENT IS SIGNED, DATED AND A CONTACT PHONE NUMBER OF THE PLUMBING CONTRACTOR IS PROVIDED. FOR ORDERS OF FOUR OR MORE UNITS, PARTICIPATION IN THE PRAXIS QUALITY INSTALLATION ASSURANCE PROGRAM IS MANDATORY FOR ACTIVATION OF PRODUCT WARRANTY.

Signed:	CONTRACTOR	Date:		Contact Phone Number:	CONTRACTOR
---------	------------	-------	--	-----------------------	------------

Praxis Quality Installation Assurance Program Information: Phone: (800)-759-7744 ext: 29.

Customer Service: (800)-443-7269 Fax: (731)-925-0379

40" Gelcoat Remodel Shower



Hamilton

ADA/ANSI Transfer Showers SECTIONAL GELCOAT

713A- NO MODIFICATIONS TO PACKAGES. FOR BUILT TO ORDER UNIT, SELECT BASE UNIT AND ACCESSORIES.
PKG ONE-ADA/ANSI: G 3636 IBS 3P List: \$1953
.5" NO RECESS BF THRESHOLD MUDSET
Handed by Valve Wall L/R WHITE POLYESTER GELCOAT FINISH
Factory Installed Accessories (VALVE/SHOWER KIT NOT INCLUDED IN PKG1)
L-BAR 33.5" X 18" X 1.5" SMOOTH SS
S-BAR 24" x 1.5" SMOOTH SS
SEAT 32" X 21" FRAMELESS WHITE HDPE FOLD UP
LOOSE SELF-LOCKING PUSH PINS
FOR ADA/ANSI COMPLIANCE: 0.5" CURB ALLOWED, INSTALLED ACCESSORIES MUST INCLUDE: L-BAR AND
VERTICAL GRAB BAR, L-SEAT, PRESSURE BALANCING MIXING VALVE, HAND HELD SHOWER WITH SLIDE BAR,
VACUUM BREAKER AND 60" HOSE. UNIT AND ACCESSORIES INSTALLED PER ADA/ANSI & PRAXIS
INSTALLATION & WARRANTY GUIDELINES.
BUILD TO ORDER BASE PLUS ACCESSORIES

BUILD TO	ORDER BASE PLUS ACCESSORIES	
BASE UNIT 1:		List: \$883
	THRESHOLD HEIGHT MUDSET	LISI: 3003
	y Valve Wall L/R	
	d for Standard Accessories	
LOOSE	SELF-LOCKING PUSH PINS	
	PTIONAL ACCESSORIES	List:
FINISHES	TIONAL ACCESSORIES	LISI.
	D FINISH- POLYESTER GELCOAT FINISH: WHITE, BONE, BISCUIT	\$0
GRAB BARS	D TIMISH TOLILSTER OLLCOAT TIMISH. WHITE, DONE, DISCOIL	- Ju
S-BAR	24" x 1.5" SMOOTH SS	\$128
S-BAR	24" x 1.25" SMOOTH WHITE	\$154
L-BAR	33.5" X 18" X 1.5" SMOOTH SS	\$198
L-BAR	33.5" X 18" X 1.25" SMOOTH WHITE	\$313
INSIDE CURTA	IN LINE SEATS (REVISED ADA-ABA 2004)	
SEAT	32" X 21" FRAMELESS WHITE HDPE FOLD UP	\$747
SEAT	32" X 21" FRAMELESS WHITE PADDED FOLD UP	\$747
SEAT	32" X 21" FRAMELESS WOODGRAIN PHENOLIC FOLD UP	\$747
FACTORY MO	DIFICATIONS	
MOD	VALVE DRILLING - SPECIFY HOLE SIZE	\$56
MOD	.5" NO RECESS BF THRESHOLD	\$111
MOD	INSTALL STANDARD SYMMONS VALVE PACKAGE	\$633
MOD	INSTALL HANS GROHE THERMOSTATIC VALVE PACKAGE (XLT)	\$501
MOD	INSTALL POWERS VALVE PACKAGE (XLT)	\$656
MOD	INSTALL 30" SLIDE BAR / HS KIT	\$411
CURTAIN ROD		
ROD	CURTAIN ROD U CUP HOLDER PAIR	\$14
ROD	1" OD 20 GAUGE SS	\$71
ROD	1" OD 20 GAUGE WHITE	\$138
	LED ACCESSORIES	
LOOSE	CURTAIN PREMIUM 42" X 72" WHITE NYLON WTD	\$118
LOOSE	CURTAIN HEAVY DUTY 42" X 72" WHITE VINYL WTD	\$96
LOOSE	TUBGUARD P3 PRO FIELD INST 36" ADA	\$74
ADDITIONAL AC	CESSORIES AND SERVICES MAY BE AVAILABLE UPON REQUEST	

G 3636 IBS 3P PHOTOGRAPH AT LEFT ILLUSTRATES PACKAGE ONE

(HANDED BY VALVE WALL LEFT)

Sanitary Grade

Sanitary Grade Polyester Gelcoat Three Year Warranty

Primary Applications:

- Healthcare
- College Dormitory
- Hospitality
- Schools
- Assisted Living

ADA Transfer Shower Threshold Requirements:

.50" NO RECESS THRESHOLD



713A	rev. 09/25/07
G 3636 I 3P	
OD: 39.75" x 39.5" x 77.25"	
ID: 36" x 36" CENTER POINT	
WEIGHT: 150	
LOAD FACTOR: 1.06	
HANDED BY: VALVE WALL L/R	

*UNIT IS NOT AVAILABLE IN SOUTH OR MID-AMERICA MARKET. SEE COMPARABLE UNIT 712A G 3637 IBS 3P.

Special Notes: This unit complies with ANSI Z124.2, ICC/ ANSI A117.1, UPC, HUD, ASTM F462, ASTM E84, ADA, ABA, SBCCI, NAHB, UFAS.

Warranty: Gelcoat models have a 3 year limited warranty. Acrylic models have a 5 year limited warranty. Pumps, parts, and accessories 1 year limited warranty. For further details please refer to the complete warranty section.

Due to the nature of the materials, dimensions may vary +/- 1/2".

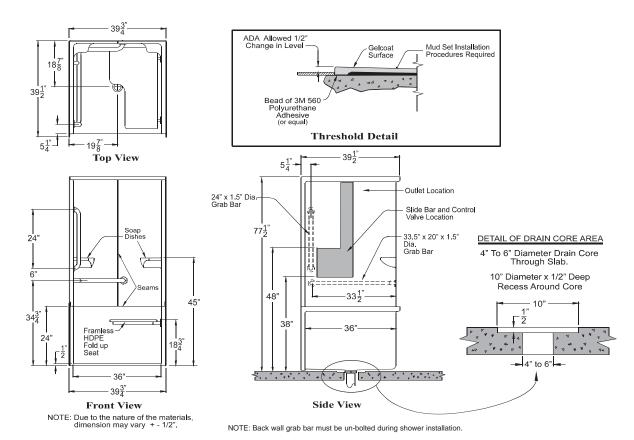
DRAWING REQUEST MUST BE MADE FOR PACKAGE 2 DRAWING AND BULIT TO ORDER UNITS.



Hamilton Bathware/Praxis Companies, LLC.

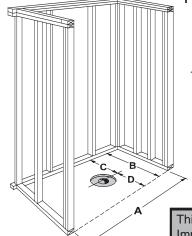
PACKAGE ONE - ADA/ANSI G 3636 IBS 3P

No modifications accepted (Packaged units only)



ADA COMPLIANCE REQUIREMENTS

For ADA compliance Installed accessories must include: L-shaped fold up seat, horizontal L-grab bar, vertical grab bar near the entry, pressure balancing mixing valve, hand held shower with slide bar, vacuum breaker and 60" hose. Unit and accessories must be installed per ADA and Praxis guidelines.



FRAMING DIMENSIONS

Α	В	С	D
40"	39 <u>1</u> "	$18\frac{7}{8}$	20 <u>5</u> "

10" Diameter x 1/2" Deep Recess Around Drain Core

STANDARD FEATURES

- High gloss gelcoat finish
- Low threshold entry
- Three piece design
- HDPE fold up seat
- Stainless steel grab bars

STANDARD CODES

- ANSI Z124.2
- ASTM F463
- ASTM E84
- SBCCI
- NAHB
- UPC

ICC/AN

- ADA CODES
 ICC/ANSI A117.1
- HUD/ADA
- UFAS

(when fully equipped)

Unit configured with standard features, pressure balanced control valve and hand held shower package.

Confirm any requested loose accessories desired by circling the items on page one. Submittal drawing required for Prepackaged model. **NO MODIFICATIONS ACCEPTED.**

All built to order model configurations and submittal drawings must be ordered.

UPC/SKU NUMBERS Left Hand Valve: Right Hand Valve:____

This model included in the **PRAXIS QUALITY INSTALLATION ASSURANCE PROGRAM**. Important installation procedures **MUST** be followed for the fixture to be granted a warranty.

ATTENTION PLUMBING CONTRACTOR!!! THIS ORDER WILL NOT BE PROCESSED UNLESS THIS DOCUMENT IS SIGNED, DATED AND A CONTACT PHONE NUMBER OF THE PLUMBING CONTRACTOR IS PROVIDED. FOR ORDERS OF FOUR OR MORE UNITS, PARTICIPATION IN THE PRAXIS QUALITY INSTALLATION ASSURANCE PROGRAM IS MANDATORY FOR ACTIVATION OF PRODUCT WARRANTY.

Signed: CONTRACTOR Date: Contact Phone Number: CONTRACTOR

Praxis Quality Installation Assurance Program Information: Phone: (800)-759-7744 ext: 29. Customer Service: (800)-443-7269 Fax: (731)-925-0379

40" Gelcoat Remodel Shower



Hamilton

MAS Transfer Showers SECTIONAL GELCOAT

713B- NO M	ODIFICATIONS TO PACKAGES. FOR BUILT TO ORDER UNIT, SELECT BASE UN	IIT AND ACCESSORIES.
	S: G 3636 IBS 3P MAS List: \$	
.5" NO RI	ECESS BF THRESHOLD MUDSET	
Handed b	y Valve Wall L/R WHITE POLYESTER GELCOAT FINISH	
Factory Ir	nstalled Accessories (VALVE/SHOWER KIT NOT INCLUDED IN PKG1)	
L-BAR	33.5" X 18" X 1.25" PEENED SS	
SEAT	32" X 21" FRAMELESS WHITE PADDED FOLD UP	
LOOSE	SELF-LOCKING PUSH PINS	
	IANCE INSTALLED ACCESSORIES MUST INCLUDE PEENED OR TEXTUREI	
PRESSURE BALAI	NCING MIXING VALVE, HAND HELD SHOWER WITH SLIDE BAR, VACUUN	A BREAKER AND 60"
	ACCESSORIES INSTALLED PER MAS & PRAXIS INSTALLATION & WARF	RANTY GUIDELINES.
BUILD TO	ORDER BASE PLUS ACCESSORIES	
	G 3636 I 3P MAS	List: \$861
	HRESHOLD HEIGHT MUDSET	
	y Valve Wall L/R	
Reinforce	d for Standard Accessories	
LOOSE		
BASE UNIT OF	PTIONAL ACCESSORIES	List:
FINISHES		
STANDARI	D FINISH- POLYESTER GELCOAT FINISH: WHITE, BONE, BISCUIT	\$0
GRAB BARS		
L-BAR	33.5" X 18" X 1.25" PEENED SS	\$168
L-BAR	33.5" X 18" X 1.25" TEXTURED WHITE	\$318
INSIDE CURTA	IN LINE SEATS (REVISED ADA-ABA 2004)	
SEAT	32" X 21" FRAMELESS WHITE PADDED FOLD UP	\$747
FACTORY MO		
MOD	VALVE DRILLING - SPECIFY HOLE SIZE	\$56
MOD	.5" NO RECESS BF THRESHOLD	\$111
MOD	INSTALL STANDARD SYMMONS VALVE PACKAGE	\$633
MOD	INSTALL HANS GROHE THERMOSTATIC VALVE PACKAGE (XLT)	\$501
MOD	INSTALL POWERS VALVE PACKAGE (XLT)	\$656
MOD	INSTALL 30" SLIDE BAR / HS KIT	\$411
CURTAIN ROD	S	
ROD	CURTAIN ROD U CUP HOLDER PAIR	\$14
ROD	1" OD 20 GAUGE SS	\$71
ROD	1" OD 20 GAUGE WHITE	\$138
FIELD INSTALL	.ED ACCESSORIES	
LOOSE	CURTAIN PREMIUM 42" X 72" WHITE NYLON WTD	\$118
LOOSE	CURTAIN HEAVY DUTY 42" X 72" WHITE VINYL WTD	\$96
LOOSE	TUBGUARD P3 PRO FIELD INST 36" ADA	\$74



G 3636 IBS 3P MAS

PHOTOGRAPH AT LEFT ILLUSTRATES PACKAGE ONE (HANDED BY VALVE WALL LEFT)

Sanitary Grade Polyester Gelcoat **Three Year Warranty**

Primary Applications:

- Healthcare
- College Dormitory
- Hospitality
- Schools
- Assisted Living

MAS Transfer Shower Threshold Requirements:

.50" NO RECESS THRESHOLD



713B	rev. 09/25/07
G 3636 I 3P MAS	
OD: 39.75" x 39.5" x 77.25"	
ID: 36" x 36" CENTER POINT	
WEIGHT: 150	
LOAD FACTOR: 1.06	
HANDED BY: VALVE WALL L/R	

*UNIT IS NOT AVAILABLE IN SOUTH OR MID-AMERICA MARKET. SEE COMPARABLE UNIT 712B G 3637 IBS 3P MAS.

Special Notes: This unit complies with MAS, ANSI Z124.2, NAHB, UPC, ASTM F462, ASTM E84.

ADDITIONAL ACCESSORIES AND SERVICES MAY BE AVAILABLE UPON REQUEST

Warranty: Gelcoat models have a 3 year limited warranty. Acrylic models have a 5 year limited warranty. Pumps, parts, and accessories 1 year limited warranty. For further details please refer to the complete warranty section.

Due to the nature of the materials, dimensions may vary +/- 1/2".

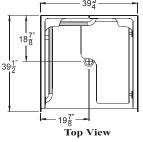
DRAWING REQUEST MUST BE MADE FOR PACKAGE 2 DRAWING AND BULIT TO ORDER UNITS.

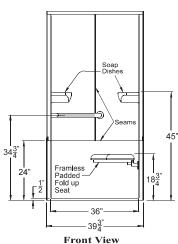


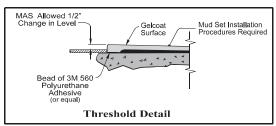
Hamilton Bathware/Praxis Companies, LLC.

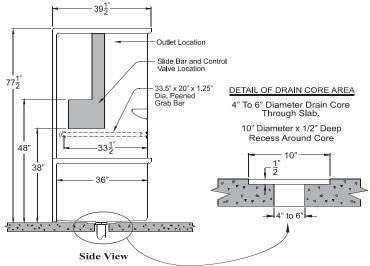
PACKAGE ONE - MAS G 3636 IBS 3P MAS

No modifications accepted (Packaged units only)









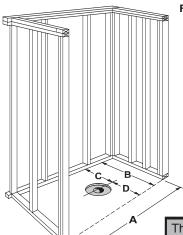
NOTE: Back wall grab bar must be un-bolted during shower installation

MAS COMPLIANCE REQUIREMENTS

NOTE: Due to the nature of the materials, dimension may vary + - 1/2".

For MAS compliance Installed accessories must include: peened L-grab bar, padded L-shaped fold up seat, pressure balancing mixing valve, hand held shower with 30" slide bar, vacuum breaker and 60" hose.

Unit and accessories must be installed per MAS and Praxis guidelines.



FRAMING DIMENSIONS

Α	В	С	D
40"	39 <u>1</u> "	18 <u>7</u> "	20 <u>5</u> "

10" Diameter x 1/2" Deep Recess Around Drain Core

STANDARD FEATURES

- · High gloss gelcoat finish
- Low threshold entry
- Three piece design
- White padded fold up seat
- Stainless steel grab bar

STANDARD CODES

- ANSI Z124.2
- ASTM F463
- ASTM E84
- SBCCI
- NAHB
- UPC

MASSACHUSETTS ARCHITECTURAL ACCESS BOARD

MAS

(when fully equipped)
Unit configured with standard features, pressure balanced control valve and hand held shower package.

Confirm any requested loose accessories desired by circling the items on page one. Submittal drawing required for Prepackaged model. **NO MODIFICATIONS ACCEPTED.**

All built to order model configurations and submittal drawings must be ordered.

UPC/SKU NUMBERS Left Hand Valve: _____ Right Hand Valve: ____

This model included in the **PRAXIS QUALITY INSTALLATION ASSURANCE PROGRAM.**Important installation procedures **MUST** be followed for the fixture to be granted a warranty.

ATTENTION PLUMBING CONTRACTOR!!! THIS ORDER WILL NOT BE PROCESSED UNLESS THIS DOCUMENT IS SIGNED, DATED AND A CONTACT PHONE NUMBER OF THE PLUMBING CONTRACTOR IS PROVIDED. FOR ORDERS OF FOUR OR MORE UNITS, PARTICIPATION IN THE PRAXIS QUALITY INSTALLATION ASSURANCE PROGRAM IS MANDATORY FOR ACTIVATION OF PRODUCT WARRANTY.

Signed: CONTRACTOR Date: Contact Phone Number: CONTRACTOR

Praxis Quality Installation Assurance Program Information: Phone: (800)-759-7744 ext: 29. Customer Service: (800)-443-7269 Fax: (731)-925-0379

60" Gelcoat Shower



Hamilton

Accessible Showers ONE-PIECE GELCOAT

714- NO MODI	FICATIONS TO PACKAGES. FOR BUILT TO ORDER UNIT, SELECT BASE UNIT AN	ID VCCESCUBIES
	ESSIBLE: G 3760 IBS	List: \$2722
1.75" THRI		LISI. JZ/ZZ
	Y SEAT L/R WHITE POLYESTER GELCOAT FINISH	
	stalled Accessories (VALVE/SHOWER KIT NOT INCLUDED IN PKG1)	
S-BAR	24" x 1.5" SMOOTH SS	
S-BAR	24" x 1.5" SMOOTH SS	
S-BAR	30" x 1.5" SMOOTH SS	
SEAT	28.5" X 21" FRAMELESS WHITE HDPE RAD	
	ORDER BASE PLUS ACCESSORIES	
BASE UNIT 1:	G 3760 I	List: \$2428
SPECIFY TH	IRESHOLD HEIGHT MUDSET	
HANDED B'	Y CENTER DRAIN OR SEAT SIDE	
Reinforced	for Standard Accessories	
BASE UNIT OP	TIONAL ACCESSORIES	List:
FINISHES		
STANDARD	FINISH- POLYESTER GELCOAT FINISH: WHITE, BONE, BISCUIT	\$0
GRAB BARS		
S-BAR	24" x 1.5" SMOOTH SS	\$117
S-BAR	24" x 1.25" SMOOTH WHITE	\$154
S-BAR	24" x 1.25" PEENED SS	\$136
S-BAR	30" x 1.5" SM00TH SS	\$121
S-BAR	30" x 1.25" SMOOTH WHITE	\$158
S-BAR	30" x 1.25" PEENED SS	\$129
STANDARD SEA		
SEAT	28.5" X 21" FRAMELESS WHITE HDPE	\$723
SEAT	28.5" X 21" FRAMELESS WHITE PADDED	\$723
SEAT	28.5" X 21" FRAMELESS WOODGRAIN PHENOLIC	\$723
FACTORY MOD		
MOD	.75" BF THRESHOLD	\$111
MOD	1.75" THRESHOLD	\$111
MOD	VALVE DRILLING - SPECIFY HOLE SIZE	\$56
MOD	ARMORSHIELD P3 PROTECTION	\$149
MOD	INSTALL 30" SLIDE BAR / HS KIT	\$411
MOD	INSTALL STANDARD SYMMONS VALVE PACKAGE	\$633
MOD	INSTALL HANS GROHE VALVE PACKAGE (XLT)	\$501
MOD	INSTALL POWERS VALVE PACKAGE (XLT)	\$656
CURTAIN RODS		Ć14
ROD ROD	CURTAIN ROD U CUP HOLDER PAIR 1" OD 20 GAUGE SS	\$14 \$71
ROD	1" OD 20 GAUGE WHITE	\$138
	CUDTAIN DECAULA (4" V 72" WHITE NVI ON WTD	Ċ100
LOOSE	CURTAIN PREMIUM 66" X 72" WHITE NYLON WTD	\$180
LOOSE	CURTAIN HEAVY DUTY 66" X 72" WHITE VINYL WTD	\$119
AUDITIONAL ACC	ESSORIES AND SERVICES MAY BE AVAILABLE UPON REQUEST	



G 3760 IBS

PHOTOGRAPH AT LEFT ILLUSTRATES PACKAGE ONE (HANDED BY CENTER DRAIN)

Sanitary Grade **Polyester Gelcoat Three Year Warranty**

Primary Applications:

- Healthcare
- Hospitality
- Assisted Living

714
G 3760 I
OD: 60" x 37.75" x 78.25"
WEIGHT: 170
LOAD FACTOR: 1.26
HANDED BY: CENTER DRAIN OR SEAT SIDE

Special Notes: This unit complies with ANSI Z124.2, UPC, HUD, ASTM F462, ASTM E84, ABA, SBCCI, NAHB, UFAS.

Warranty: Gelcoat models have a 3 year limited warranty. Acrylic models have a 5 year limited warranty. Pumps, parts, and accessories 1 year limited warranty. For further details please refer to the complete warranty section.

Due to the nature of the materials, dimensions may vary +/- 1/2".

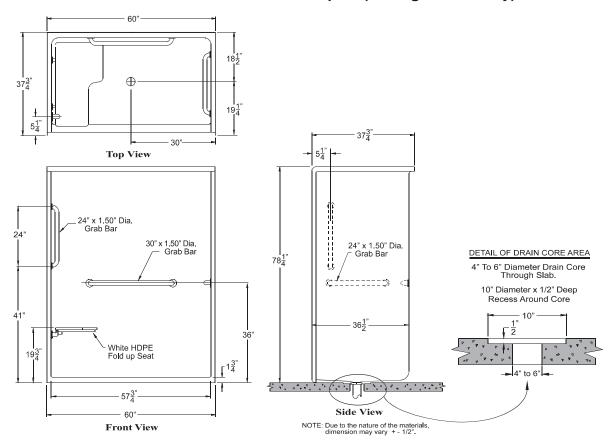
DRAWING REQUEST MUST BE MADE FOR PACKAGE 2 DRAWING AND BULIT TO ORDER UNITS.



Hamilton Bathware/Praxis Companies, LLC.

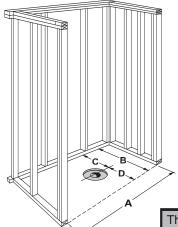
PACKAGE ONE - ACCESSIBLE MODEL G 3760 IBS

No modifications accepted (Packaged units only)



INSTALLATION REQUIREMENTS

Unit is designed to accommodate special needs of accessibility for commercial or residential. Unit requires mud set installation procedures. Unit must be installed per warranty and Praxis guidlines.



FRAMING DIMENSIONS

Α	В	C	D
60 <u>1</u> "	37 <u>3</u> "	18 <u>1</u> "	19 <u>1</u> "

10" Diameter x 1/2" Deep Recess Around Drain Core

STANDARD FEATURES

- High gloss gelcoat finish
- Low threshold entry
- White fold up seat
- Stainless steel grab bars

STANDARD CODES PRI

- ANSI Z124.2
- ASTM F463
- ASTM E84
- SBCCINAHB
- UPC

DDES PRIMARY APPLICATIONS

- Public Buildings
- Healthcare
- College Dormitory
- Hospitality
- Schools

Confirm any requested loose accessories desired by circling the items on page one. Submittal drawing required for Prepackaged model. **NO MODIFICATIONS ACCEPTED.**

All built to order model configurations and submittal drawings must be ordered.

UPC/SKU NUMBERS Left Hand Valve: _____ Right Hand Valve:_____

This model included in the **PRAXIS QUALITY INSTALLATION ASSURANCE PROGRAM.**Important installation procedures **MUST** be followed for the fixture to be granted a warranty.

ATTENTION PLUMBING CONTRACTOR!!! THIS ORDER WILL NOT BE PROCESSED UNLESS THIS DOCUMENT IS SIGNED, DATED AND A CONTACT PHONE NUMBER OF THE PLUMBING CONTRACTOR IS PROVIDED. FOR ORDERS OF FOUR OR MORE UNITS, PARTICIPATION IN THE PRAXIS QUALITY INSTALLATION ASSURANCE PROGRAM IS MANDATORY FOR ACTIVATION OF PRODUCT WARRANTY.

Signed: CONTRACTOR Date: Contact Phone Number: CONTRACTOR

Praxis Quality Installation Assurance Program Information: Phone: (800)-759-7744 ext: 29. Customer Service: (800)-443-7269 Fax: (731)-925-0379

60" Gelcoat Shower



Hamilton

Accessible Showers ONE-PIECE GELCOAT

	IFICATIONS TO PACKAGES. FOR BUILT TO ORDER UNIT, SELECT BASE UNIT	
	ESSIBLE: G 6096 SH 1S	List: \$969
4" THRESI		
	y SEAT L/R	
	stalled Accessories (VALVE/SHOWER KIT NOT INCLUDED IN PKG1)	
S-BAR	24" X 1.5" SMOOTH SS	
SEAT	MOLDED 21" H	
	ORDER BASE PLUS ACCESSORIES	
BASE UNIT 1:	G 6096 SH 1S	List: \$852
	HRESHOLD HEIGHT	
	y SEAT L/R	
	for Standard Accessories	
	TIONAL ACCESSORIES	List:
FINISHES		
) FINISH- POLYESTER GELCOAT FINISH: WHITE, BONE, BISCUIT	\$0
GRAB BARS		
S-BAR	24" X 1.5" SMOOTH SS	\$117
S-BAR	24" X 1.25" SMOOTH WHITE	\$154
S-BAR	24" X 1.25" PEENED SS	\$136
FACTORY MOD		
MOD	VALVE DRILLING - SPECIFY HOLE SIZE	\$56
MOD	4" THRESHOLD	\$111
MOD	ARMORSHIELD P3 PROTECTION	\$149
MOD	INSTALL 30" SLIDE BAR / HS KIT	\$411
MOD	INSTALL STANDARD SYMMONS VALVE PACKAGE	\$633
MOD	INSTALL HANS GROHE VALVE PACKAGE (XLT)	\$501
MOD	INSTALL POWERS VALVE PACKAGE (XLT)	\$656
MOD	TUBGUARD P3 PROTECTION 60" X 36" SH	\$86
CURTAIN ROD		
ROD	CURTAIN ROD U CUP HOLDER PAIR	\$14
ROD	1" OD 20 GAUGE SS	\$71
ROD	1" OD 20 GAUGE WHITE	\$138
	ED ACCESSORIES	
LOOSE	CURTAIN PREMIUM 66" X 72" WHITE NYLON WTD	\$180
LOOSE	CURTAIN HEAVY DUTY 66" X 72" WHITE VINYL WTD	\$119
LOOSE	TUBGUARD P3 PROTECTION 60" X 36" SH	\$74

NOT ALLOW FOR FULL ENCLOSURE OF THE BOLTS THAT ARE USED TO SECURE THE BARS MORE THAN 3/4" ON EITHER SIDE. THIS SHOULD NOT CREATE ANY TYPE OF INSTALLATION WOULD NOT ALLOW FOR ANY VARIATIONS. IN A STANDARD STUD / OPENING INSTALLATION THE EXTENSION OF THE HARDWARE SHOULD NOT CAUSE ANY TYPE OF PROBLEM.

G 6096 SH 1S

PHOTOGRAPH AT LEFT ILLUSTRATES PACKAGE ONE (HANDED BY SEAT LEFT)

Sanitary Grade **Polyester Gelcoat Three Year Warranty**

Primary Applications:

- Healthcare
- College Dormitory
- Multi-Family
- Assisted Living

THIS UNIT FEATURES THE OUTSIDE DIMENSIONS OF 60" OF OVERALL WIDTH. THIS DOES AND SEAT IN PLACE. THE BOLT AND NUT COMBINATION SHOULD NOT PROTRUDE ANY PROBLEMS EXCEPT FOR A DRY WALL ENCLOSED FIRE WALL INSTALLATION AREA THAT

	715
	G 6096 SH 1S
	OD: 60" X 35" X 73"
	WEIGHT: 180
	LOAD FACTOR: 1.26
	HANDED BY: SEAT L/R
_	·

Special Notes: This unit complies with ANSI Z124.2, ASTM F462, ASTM E84, UPC, SBCCI, NAHB.

Warranty: Gelcoat models have a 3 year limited warranty. Acrylic models have a 5 year limited warranty. Pumps, parts, and accessories 1 year limited warranty. For further details please refer to the complete warranty section.

Due to the nature of the materials, dimensions may vary +/- 1/2".

DRAWING REQUEST MUST BE MADE FOR PACKAGE 2 DRAWING AND BULIT TO ORDER UNITS.



Hamilton Bathware/Praxis Companies, LLC.

435 Industrial Road, Savannah • Tennessee 38372 • Customer Service: 800.326.5489 • Fax: 888.246.0466 • www.hamiltonbathware.com

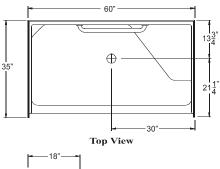
Product Availability Hamilton Northeast STD-STANDARD LEADTD 6 WE load

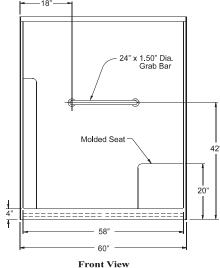
Hamilton Mid-America

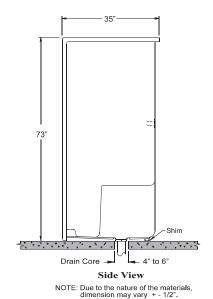
Product Availability Hamilton South oad. STD-STANDARD LEADTIME

PACKAGE ONE - ACCESSIBLE MODEL G 6096 SH 1S

No modifications accepted (Packaged units only)

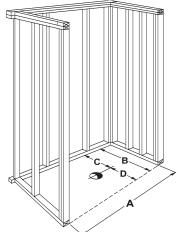






INSTALLATION REQUIREMENTS

Unit is designed to accomodate special needs of accessibillity for commercial or residential. Unit must be installed per warranty and Praxis guidlines.



FRAMING DIMENSIONS

Α	В	С	D
60 <u>1</u> "	35"	$13\frac{3}{4}$	21 <u>1</u> "

STANDARD FEATURES

- · High gloss gelcoat finish
- One piece design
- Molded corner shelf
- Molded seat
- Stainless steel grab bars

STANDARD CODES

- ANSI Z124.2
- ASTM F463
- ASTM E84
- SBCCI
- NAHB
- UPC

PRIMARY APPLICATIONS

- Public Buildings
- Healthcare
- College Dormitory
- Hospitality
- Schools

Confirm any requested loose accessories desired by circling the items on page one. Submittal drawing required for Prepackaged model. **NO MODIFICATIONS ACCEPTED.**

All built to order model configurations and submittal drawings must be ordered.

UPC/SKU NUMBERS Left Hand Valve: _____ Right Hand Valve: _____

ATTENTION PLUMBING CONTRACTOR!!! THIS ORDER WILL NOT BE PROCESSED UNLESS THIS DOCUMENT IS SIGNED, DATED AND A CONTACT PHONE NUMBER OF THE PLUMBING CONTRACTOR IS PROVIDED.

Signed: CONTRACTOR Date: Contact Phone Number: CONTRACTOR

Customer Service: (800)-443-7269 Fax: (731)-925-0379

48" Gelcoat Shower



Hamilton

Accessible Showers OPEN TOP GELCOAT

10005511510	SHOWERS OF ENTION OF ECOAL	
716- NO MOD	DIFICATIONS TO PACKAGES. FOR BUILT TO ORDER UNIT, SELECT BASE UNI	T AND ACCESSORIES.
	ESSIBLE: G 4897 IB	List: \$1232
	EQUIRED- 2" BF THRESHOLD MUDSET	
	y CENTER DRAIN WHITE POLYESTER G	GFLCOAT
Factory In	istalled Accessories (VALVE/SHOWER KIT NOT INCLUDED IN PKG)	1)
S-BAR	20" X 1.5" SMOOTH SS	1
S-BAR	20" X 1.5" SMOOTH SS	
S-BAR		
	CESSIBLE: G 4897 IBS	List: \$1892
	EQUIRED- 2" BF THRESHOLD MUDSET	LISI: \$1072
	y VALVE WALL L/R WHITE POLYESTER G	CLCOAT
	y valve wall L/k	
	Signed Accessories (VALVE/ SHOWER KIT NOT INCLUDED IN FROZ	4
S-BAR	20" X 1.5" SMOOTH SS	
S-BAR	20" X 1.5" SMOOTH SS	
SEAT	28.5" X 21" WHITE HDPE FOLD UP	
	ORDER BASE PLUS ACCESSORIES	
BASE UNIT 1:		List: \$891
	HRESHOLD HEIGHT MUDSET	
	y CENTER DRAIN OR VALVE WALL L/R	
Reinforced	d for Standard Accessories	
BASE UNIT OP	PTIONAL ACCESSORIES	List:
FINISHES		
STANDARD	FINISH- POLYESTER GELCOAT FINISH: WHITE, BONE, BISCUIT	\$0
GRAB BARS		**
S-BAR	20" X 1.5" SMOOTH SS	\$110
S-BAR	20" X 1.25" SMOOTH WHITE	\$151
S-BAR	20" X 1.25" PEENED SS	\$113
S-BAR	30" X 1.5" SMOOTH SS	\$121
S-BAR	30" X 1.25" SMOOTH WHITE	\$158
S-BAR	30" X 1.25" PEENED SS	\$129
STANDARD SE		\$127
SEAT	28.5" X 21" FRAMELESS WHITE HDPE	\$723
SEAT	28.5" X 21" FRAMELESS WHITE PADDED	\$723 \$723
	28.5" X 21" FRAMELESS WOODGRAIN PHENOLIC	<u> </u>
SEAT		\$723
	DIFICATIONS	Ċ.C./
MOD	VALVE DRILLING - SPECIFY HOLE SIZE	\$56
MOD MOD	VALVE DRILLING - SPECIFY HOLE SIZE 1.75" THRESHOLD	\$111
MOD MOD MOD	VALVE DRILLING - SPECIFY HOLE SIZE 1.75" THRESHOLD RECESS REQUIRED- 2" BF THRESHOLD	\$111 \$0
MOD MOD MOD MOD	VALVE DRILLING - SPECIFY HOLE SIZE 1.75" THRESHOLD RECESS REQUIRED- 2" BF THRESHOLD INSTALL STANDARD SYMMONS VALVE PACKAGE	\$111 \$0 \$633
MOD MOD MOD MOD MOD	VALVE DRILLING - SPECIFY HOLE SIZE 1.75" THRESHOLD RECESS REQUIRED- 2" BF THRESHOLD INSTALL STANDARD SYMMONS VALVE PACKAGE INSTALL HANS GROHE VALVE PACKAGE (XLT)	\$111 \$0 \$633 \$501
MOD MOD MOD MOD MOD MOD	VALVE DRILLING - SPECIFY HOLE SIZE 1.75" THRESHOLD RECESS REQUIRED- 2" BF THRESHOLD INSTALL STANDARD SYMMONS VALVE PACKAGE INSTALL HANS GROHE VALVE PACKAGE (XLT) INSTALL POWERS VALVE PACKAGE(XLT)	\$111 \$0 \$633 \$501 \$656
MOD MOD MOD MOD MOD MOD MOD	VALVE DRILLING - SPECIFY HOLE SIZE 1.75" THRESHOLD RECESS REQUIRED- 2" BF THRESHOLD INSTALL STANDARD SYMMONS VALVE PACKAGE INSTALL HANS GROHE VALVE PACKAGE (XLT) INSTALL POWERS VALVE PACKAGE(XLT) INSTALL 30" SLIDE BAR / HS KIT	\$111 \$0 \$633 \$501 \$656 \$411
MOD MOD MOD MOD MOD MOD MOD MOD	VALVE DRILLING - SPECIFY HOLE SIZE 1.75" THRESHOLD RECESS REQUIRED- 2" BF THRESHOLD INSTALL STANDARD SYMMONS VALVE PACKAGE INSTALL HANS GROHE VALVE PACKAGE (XLT) INSTALL POWERS VALVE PACKAGE(XLT) INSTALL 30" SLIDE BAR / HS KIT ARMORSHIELD P3 PROTECTION	\$111 \$0 \$633 \$501 \$656 \$411 \$149
MOD	VALVE DRILLING - SPECIFY HOLE SIZE 1.75" THRESHOLD RECESS REQUIRED- 2" BF THRESHOLD INSTALL STANDARD SYMMONS VALVE PACKAGE INSTALL HANS GROHE VALVE PACKAGE (XLT) INSTALL POWERS VALVE PACKAGE(XLT) INSTALL 30" SLIDE BAR / HS KIT ARMORSHIELD P3 PROTECTION TUBGUARD P3 PROTECTION 48" BF	\$111 \$0 \$633 \$501 \$656 \$411
MOD	VALVE DRILLING - SPECIFY HOLE SIZE 1.75" THRESHOLD RECESS REQUIRED- 2" BF THRESHOLD INSTALL STANDARD SYMMONS VALVE PACKAGE INSTALL HANS GROHE VALVE PACKAGE (XLT) INSTALL POWERS VALVE PACKAGE(XLT) INSTALL 30" SLIDE BAR / HS KIT ARMORSHIELD P3 PROTECTION TUBGUARD P3 PROTECTION 48" BF	\$111 \$0 \$633 \$501 \$656 \$411 \$149 \$
MOD	VALVE DRILLING - SPECIFY HOLE SIZE 1.75" THRESHOLD RECESS REQUIRED- 2" BF THRESHOLD INSTALL STANDARD SYMMONS VALVE PACKAGE INSTALL HANS GROHE VALVE PACKAGE (XLT) INSTALL POWERS VALVE PACKAGE(XLT) INSTALL 30" SLIDE BAR / HS KIT ARMORSHIELD P3 PROTECTION TUBGUARD P3 PROTECTION 48" BF S CURTAIN ROD U CUP HOLDER PAIR	\$111 \$0 \$633 \$501 \$656 \$411 \$149 \$
MOD	VALVE DRILLING - SPECIFY HOLE SIZE 1.75" THRESHOLD RECESS REQUIRED- 2" BF THRESHOLD INSTALL STANDARD SYMMONS VALVE PACKAGE INSTALL HANS GROHE VALVE PACKAGE (XLT) INSTALL POWERS VALVE PACKAGE(XLT) INSTALL 30" SLIDE BAR / HS KIT ARMORSHIELD P3 PROTECTION TUBGUARD P3 PROTECTION 48" BF S CURTAIN ROD U CUP HOLDER PAIR 1" OD 20 GAUGE SS	\$111 \$0 \$633 \$501 \$656 \$411 \$149 \$
MOD	VALVE DRILLING - SPECIFY HOLE SIZE 1.75" THRESHOLD RECESS REQUIRED- 2" BF THRESHOLD INSTALL STANDARD SYMMONS VALVE PACKAGE INSTALL HANS GROHE VALVE PACKAGE (XLT) INSTALL POWERS VALVE PACKAGE(XLT) INSTALL 30" SLIDE BAR / HS KIT ARMORSHIELD P3 PROTECTION TUBGUARD P3 PROTECTION 48" BF S CURTAIN ROD U CUP HOLDER PAIR 1" OD 20 GAUGE SS 1" OD 20 GAUGE WHITE	\$111 \$0 \$633 \$501 \$656 \$411 \$149 \$
MOD	VALVE DRILLING - SPECIFY HOLE SIZE 1.75" THRESHOLD RECESS REQUIRED- 2" BF THRESHOLD INSTALL STANDARD SYMMONS VALVE PACKAGE INSTALL HANS GROHE VALVE PACKAGE (XLT) INSTALL POWERS VALVE PACKAGE(XLT) INSTALL 30" SLIDE BAR / HS KIT ARMORSHIELD P3 PROTECTION TUBGUARD P3 PROTECTION 48" BF S CURTAIN ROD U CUP HOLDER PAIR 1" OD 20 GAUGE SS	\$111 \$0 \$633 \$501 \$656 \$411 \$149 \$
MOD	VALVE DRILLING - SPECIFY HOLE SIZE 1.75" THRESHOLD RECESS REQUIRED- 2" BF THRESHOLD INSTALL STANDARD SYMMONS VALVE PACKAGE INSTALL HANS GROHE VALVE PACKAGE (XLT) INSTALL POWERS VALVE PACKAGE(XLT) INSTALL 30" SLIDE BAR / HS KIT ARMORSHIELD P3 PROTECTION TUBGUARD P3 PROTECTION 48" BF S CURTAIN ROD U CUP HOLDER PAIR 1" OD 20 GAUGE SS 1" OD 20 GAUGE WHITE	\$111 \$0 \$633 \$501 \$656 \$411 \$149 \$
MOD	VALVE DRILLING - SPECIFY HOLE SIZE 1.75" THRESHOLD RECESS REQUIRED- 2" BF THRESHOLD INSTALL STANDARD SYMMONS VALVE PACKAGE INSTALL HANS GROHE VALVE PACKAGE (XLT) INSTALL POWERS VALVE PACKAGE(XLT) INSTALL 30" SLIDE BAR / HS KIT ARMORSHIELD P3 PROTECTION TUBGUARD P3 PROTECTION 48" BF S CURTAIN ROD U CUP HOLDER PAIR 1" OD 20 GAUGE SS 1" OD 20 GAUGE WHITE ED ACCESSORIES CURTAIN PREMIUM 54" X 72" WHITE NYLON WTD	\$111 \$0 \$633 \$501 \$656 \$411 \$149 \$
MOD	VALVE DRILLING - SPECIFY HOLE SIZE 1.75" THRESHOLD RECESS REQUIRED- 2" BF THRESHOLD INSTALL STANDARD SYMMONS VALVE PACKAGE INSTALL HANS GROHE VALVE PACKAGE (XLT) INSTALL POWERS VALVE PACKAGE(XLT) INSTALL 30" SLIDE BAR / HS KIT ARMORSHIELD P3 PROTECTION TUBGUARD P3 PROTECTION 48" BF S CURTAIN ROD U CUP HOLDER PAIR 1" OD 20 GAUGE SS 1" OD 20 GAUGE WHITE ED ACCESSORIES	\$111 \$0 \$633 \$501 \$656 \$411 \$149 \$ \$



G 4897 IB

PHOTOGRAPH AT LEFT
ILLUSTRATES PACKAGE ONE
(HANDED BY CENTER DRAIN)

Sanitary Grade Polyester Gelcoat Three Year Warranty

Primary Applications:

- Healthcare
- Assisted Living

716
G 4897 I
OD: 47.875" x 37" x 77.75"
WEIGHT: 170
LOAD FACTOR: 1.06
HANDED BY: CENTER DRAIN OR VALVE WALL L/R

Special Notes: This unit complies with ANSI Z124.2, ASTM F462, ASTM E84, UPC, SBCCI, NAHB.

Warranty: Gelcoat models have a 3 year limited warranty. Acrylic models have a 5 year limited warranty. Pumps, parts, and accessories 1 year limited warranty. For further details please refer to the complete warranty section.

Due to the nature of the materials, dimensions may vary +/- 1/2".

DRAWING REQUEST MUST BE MADE FOR PACKAGE 2 DRAWING AND BULIT TO ORDER UNITS.

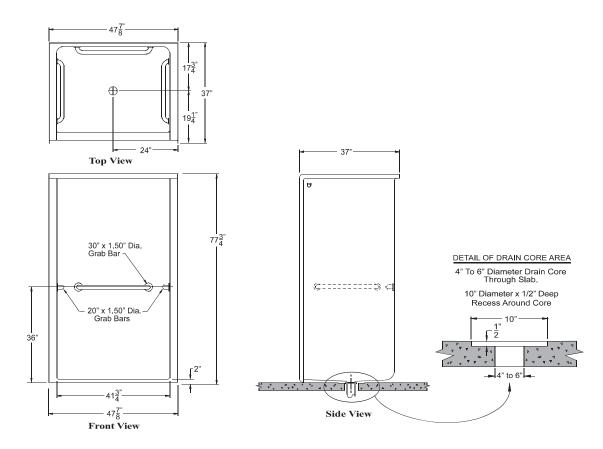


*UNIT IS NOT AVAILABLE IN THE NORTHERN MARKET OR MID-AMERICA MARKET. SEE COMPARABLE UNIT G 4836 IBS.

Hamilton Bathware/Praxis Companies, LLC.

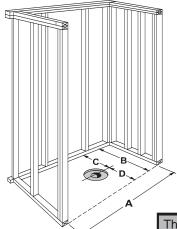
PACKAGE ONE - ACCESSIBLE MODEL G 4897 IB

No modifications accepted (Packaged units only)



INSTALLATION REQUIREMENTS

Unit is designed to accomodate special needs of accessibillity for commercial or residential. Unit requires mud set installation procedures. Unit must be installed per warranty and Praxis guidlines.



FRAMING DIMENSIONS

Α	В	С	D
48"	37"	$17\frac{3}{4}$	19 <u>1</u> "

10" Diameter x 1/2" Deep Recess Around Drain Core

STANDARD FEATURES

- High gloss gelcoat finish
- Low threshold entry
- Stainless steel grab bars

STANDARD CODES

- ANSI Z124.2
- ASTM F463
- ASTM E84
- SBCCI
- NAHB
- UPC

PRIMARY APPLICATIONS

- Public Buildings
- Healthcare
- College Dormitory
- Hospitality
- Schools

Confirm any requested loose accessories desired by circling the items on page one. Submittal drawing required for Prepackaged model. **NO MODIFICATIONS ACCEPTED.**

All built to order model configurations and submittal drawings must be ordered.

UPC/SKU NUMBERS Left Hand Valve: Right Hand Valve:

This model included in the **PRAXIS QUALITY INSTALLATION ASSURANCE PROGRAM.**Important installation procedures **MUST** be followed for the fixture to be granted a warranty.

ATTENTION PLUMBING CONTRACTOR!!! THIS ORDER WILL NOT BE PROCESSED UNLESS THIS DOCUMENT IS SIGNED, DATED AND A CONTACT PHONE NUMBER OF THE PLUMBING CONTRACTOR IS PROVIDED. FOR ORDERS OF FOUR OR MORE UNITS, PARTICIPATION IN THE PRAXIS QUALITY INSTALLATION ASSURANCE PROGRAM IS MANDATORY FOR ACTIVATION OF PRODUCT WARRANTY.

Signed: CONTRACTOR Date: Contact Phone Number: CONTRACTOR

Praxis Quality Installation Assurance Program Information: Phone: (800)-759-7744 ext: 29. Customer Service: (800)-443-7269 Fax: (731)-925-0379

48" Gelcoat Shower



Hamilton

Accessible Showers ONE-PIECE GELCOAT

74440551810	SHOWOIS OTHER DEE		
717 - NO MODI	FICATIONS TO PACKAGES. FOR BUILT TO ORD	ER UNIT, SELECT BASE UNIT	AND ACCESSORIES.
PKG ONE-ACCE	SSIBLE: G 4836 IB		List: \$1693
1.75" BF TI	HRESHOLD	MUDSET	
Handed by	CENTER DRAIN OR VALVE WALL L/R	WHITE POLYESTER G	ELCOAT FINISH
Factory Ins	talled Accessories (VALVE/SHOWER KIT	NOT INCLUDED IN PKG1	
S-BAR	20" X 1.5" SMOOTH SS		
S-BAR	20" X 1.5" SMOOTH SS		
S-BAR	30" X 1.5" SMOOTH SS		
PKG TWO-ACC	ESSIBLE: G 4836 IBS		List: \$2411
1.75" BF TI		MUDSET	
Handed by	VALVE WALL L/R	WHITE POLYESTER G	ELCOAT
	talled Accessories (VALVE/SHOWER KIT	NOT INCLUDED IN PKG2	
S-BAR	20" X 1.5" SMOOTH SS		
S-BAR	20" X 1.5" SMOOTH SS		
SEAT	28.5" X 21" FRAMELESS WHITE HDPE		
	ORDER BASE PLUS A	CESSORIES	
BASE UNIT 1:			List: \$1456
SPECIFY TH	RESHOLD HEIGHT	MUDSET	
Handed by	CENTER DRAIN OR VALVE WALL L/R		
Reinforced	for Standard Accessories		
BASE UNIT OP	FIONAL ACCESSORIES		List:
FINISHES			
STANDARD	FINISH- POLYESTER GELCOAT FINISH: WI	HITE, BONE, BISCUIT	\$0
GRAB BARS			
S-BAR	20" X 1.5" SMOOTH SS		\$110
S-BAR	20" X 1.25" SMOOTH WHITE		\$151
S-BAR	20" X 1.25" PEENED SS		\$113
S-BAR	30" X 1.5" SMOOTH SS		\$121
S-BAR	30" X 1.25" SMOOTH WHITE		\$158
S-BAR	30" X 1.25" PEENED SS		\$129
STANDARD SEA			7.2.
SEAT	28.5" X 21" FRAMELESS WHITE HDPE		\$723
SEAT	28.5" X 21" FRAMELESS WHITE PADDI	:D	\$723
SEAT	28.5" X 21" FRAMELESS WOODGRAIN		\$723
FACTORY MOD		THEROLIC	Ų, <u>20</u>
MOD	VALVE DRILLING - SPECIFY HOLE SIZE		\$56
MOD	1.75" THRESHOLD		\$111
MOD	INSTALL STANDARD SYMMONS VALVE I	PACKAGE	\$633
MOD	INSTALL HANS GROHE VALVE PACKAGE		\$501
MOD	INSTALL POWERS VALVE PACKAGE (XLT		\$656
MOD	INSTALL 30" SLIDE BAR / HS KIT		\$411
MOD	ARMORSHIELD P3 PROTECTION		\$149
MOD	TUBGUARD P3 PROTECTION 48" BF		\$56
CURTAIN RODS			330
ROD	CURTAIN ROD U CUP HOLDER PAIR		\$14
ROD	1" OD 20 GAUGE SS		\$71
ROD	1" OD 20 GAUGE WHITE		\$138
	D ACCESSORIES		2130
LOOSE	CURTAIN PREMIUM 54" X 72" WHITE	NVI ON WTD	\$180
LOOSE			\$100 \$111
	CURTAIN HEAVY DUTY 54" X 72" WHI Tubguard P3 Pro Field Inst 48" BF		\$111 \$74
LOOSE			\$/4
AUUIIIUNAL ACCE	SSORIES AND SERVICES MAY BE AVAILA	SLE UPUN KEUUESI	



G 4836 IB

PHOTOGRAPH AT LEFT
ILLUSTRATES PACKAGE ONE
(HANDED BY CENTER DRAIN OR
VALVE WALL)

Sanitary Grade Polyester Gelcoat Three Year Warranty

Primary Applications:

- Healthcare
- Assisted Living

717
G 4836 I
OD: 48" x 37.25" x 78"
WEIGHT: 170
LOAD FACTOR: 1.06
HANDED BY: CENTER DRAIN OR VALVE WALL

Special Notes: This unit complies with ANSI Z124.2, ASTM F462, ASTM E84, UPC, SBCCI, NAHB.

Warranty: Gelcoat models have a 3 year limited warranty. Acrylic models have a 5 year limited warranty. Pumps, parts, and accessories 1 year limited warranty. For further details please refer to the complete warranty section.

Due to the nature of the materials, dimensions may vary +/- 1/2".

DRAWING REQUEST MUST BE MADE FOR PACKAGE 2 DRAWING AND BULIT TO ORDER UNITS.



*UNIT IS NOT AVAILABLE IN THE SOUTHERN MARKET. SEE COMPARABLE UNIT G 4897 IB.

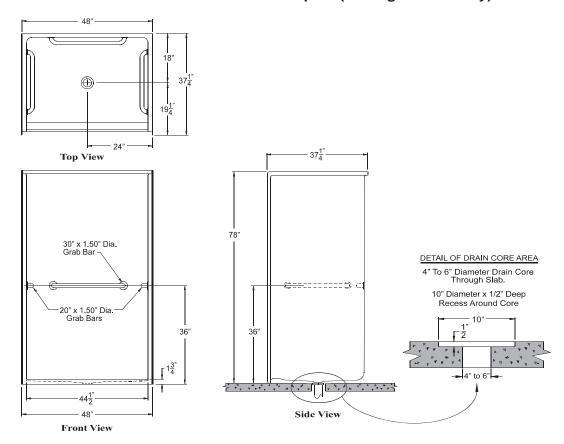
Hamilton Bathware/Praxis Companies, LLC.

435 Industrial Road, Savannah • Tennessee 38372 • Customer Service: 800.326.5489 • Fax: 888.246.0466 • www.hamiltonbathware.com

Product Availability
Hamilton Northeast
STD-STANDARD LEADTROWRload

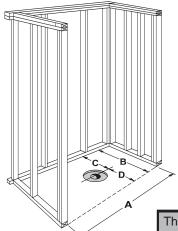
PACKAGE ONE - ACCESSIBLE MODEL G 4836 IB

No modifications accepted (Packaged units only)



INSTALLATION REQUIREMENTS

Unit is designed to accomodate special needs of accessibillity for commercial or residential. Unit requires mud set installation procedures. Unit must be installed per warranty and Praxis guidlines.



FRAMING DIMENSIONS

Α	В	С	D
48 <u>1</u> "	37 <u>1</u> "	18"	19 <u>1</u> "

10" Diameter x 1/2" Deep Recess Around Drain Core

STANDARD FEATURES

- High gloss gelcoat finish
- Low threshold entry
- Stainless steel grab bars

STANDARD CODES

- ANSI Z124.2
- ASTM F463
- ASTM E84
- SBCCINAHB
- NAHB
- UPC

PRIMARY APPLICATIONS

- Public Buildings
- Healthcare
- College Dormitory
- Hospitality
- Schools

Confirm any requested loose accessories desired by circling the items on page one. Submittal drawing required for Prepackaged model. **NO MODIFICATIONS ACCEPTED.**

All built to order model configurations and submittal drawings must be ordered.

UPC/SKU NUMBERS Left Hand Valve: Right Hand Valve:

This model included in the **PRAXIS QUALITY INSTALLATION ASSURANCE PROGRAM**. Important installation procedures **MUST** be followed for the fixture to be granted a warranty.

ATTENTION PLUMBING CONTRACTOR!!! THIS ORDER WILL NOT BE PROCESSED UNLESS THIS DOCUMENT IS SIGNED, DATED AND A CONTACT PHONE NUMBER OF THE PLUMBING CONTRACTOR IS PROVIDED. FOR ORDERS OF FOUR OR MORE UNITS, PARTICIPATION IN THE PRAXIS QUALITY INSTALLATION ASSURANCE PROGRAM IS MANDATORY FOR ACTIVATION OF PRODUCT WARRANTY.

Signed: CONTRACTOR Date: Contact Phone Number: CONTRACTOR

Praxis Quality Installation Assurance Program Information: Phone: (800)-759-7744 ext: 29.

Customer Service: (800)-443-7269 Fax: (731)-925-0379

48" Gelcoat Shower



Accessible Showers ONE-PIECE GELCOAT

	FICATIONS TO PACKAGES. FOR BUILT TO ORDER UNIT, SELECT BASE UNIT A	ND ACCESSORIES.
	SSIBLE: G 4837 SH 1S	List: \$1057
4" THRESH		
Handed by	SEAT L/R WHITE POLYESTER GELCOAT FINISH	
Factory Ins	stalled Accessories (VALVE/SHOWER KIT NOT INCLUDED IN PKG1)	
S-BAR	16" X 1.5" SMOOTH SS	
S-BAR	20" X 1.5" SMOOTH SS	
SEAT	MOLDED 18" H	
	ORDER BASE PLUS ACCESSORIES	
BASE UNIT 1:		List: \$835
SPECIFY TH	IRESHOLD HEIGHT SHIM	
Handed by		
	for Standard Accessories	
BASE UNIT OPT	TIONAL ACCESSORIES	List:
FINISHES		
STANDARD	FINISH- POLYESTER GELCOAT FINISH: WHITE, BONE, BISCUIT	\$0
GRAB BARS		
S-BAR	16" X 1.5" SMOOTH SS	\$112
S-BAR	16" X 1.25" SMOOTH WHITE	\$173
S-BAR	16" X 1.25" PEENED SS	\$111
S-BAR	20" X 1.5" SMOOTH SS	\$110
S-BAR	20" X 1.25" SMOOTH WHITE	\$151
S-BAR	20" X 1.25" PEENED SS	\$113
FACTORY MOD		
MOD	VALVE DRILLING - SPECIFY HOLE SIZE	\$56
MOD	3.25" THRESHOLD	\$111
MOD	4" THRESHOLD	\$111
MOD	ARMORSHIELD P3 PROTECTION	\$149
MOD	INSTALL 30" SLIDE BAR / HS KIT	\$411
MOD	INSTALL STANDARD SYMMONS VALVE PACKAGE	\$633
MOD	INSTALL HANS GROHE VALVE PACKAGE (XLT)	\$501
MOD	INSTALL POWERS VALVE PACKAGE (XLT)	\$656
CURTAIN RODS		
ROD	CURTAIN ROD U CUP HOLDER PAIR	\$14
ROD	1" OD 20 GAUGE SS	\$71
ROD	1" OD 20 GAUGE WHITE	\$138
FIELD INSTALLE	D ACCESSORIES	
LOOSE	CURTAIN PREMIUM 54" X 72" WHITE NYLON WTD	\$180
LOOSE	CURTAIN HEAVY DUTY 54" X 72" WHITE VINYL WTD	\$111
ADDITIONAL ACCE	ESSORIES AND SERVICES MAY BE AVAILABLE UPON REQUEST	



G 4837 SH 1S

PHOTOGRAPH AT LEFT
ILLUSTRATES PACKAGE ONE
(HANDED BY SEAT LEFT)

Sanitary Grade Polyester Gelcoat Three Year Warranty

Primary Applications:

- Healthcare
- College Dormitory
- Hospitality
- Multi-Family
- Assisted Living

718	
G 4837 SH 1S	
OD: 48" x 37" x 78"	
WEIGHT: 155	
LOAD FACTOR: 1.06	
HANDED BY: SEAT L/R	

Special Notes: This unit complies with ANSI Z124.2, ASTM F462, ASTM E84, UPC, SBCCI, NAHB.

Warranty: Gelcoat models have a 3 year limited warranty. Acrylic models have a 5 year limited warranty. Pumps, parts, and accessories 1 year limited warranty. For further details please refer to the complete warranty section.

Due to the nature of the materials, dimensions may vary +/- 1/2".

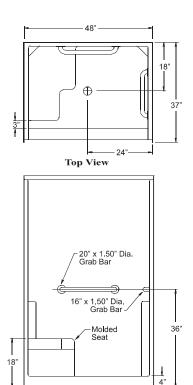
DRAWING REQUEST MUST BE MADE FOR PACKAGE 2 DRAWING AND BULIT TO ORDER UNITS.

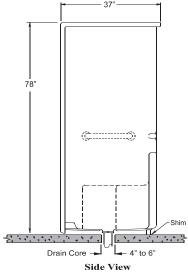


Hamilton Bathware/Praxis Companies, LLC.

PACKAGE ONE - ACCESSIBLE MODEL G 4837 SH 1S

No modifications accepted (Packaged units only)





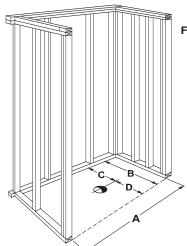
NOTE: Due to the nature of the materials, dimension may vary + - 1/2".

INSTALLATION REQUIREMENTS

48'

Front View

Unit is designed to accomodate special needs of accessibillity for commercial or residential. Unit must be installed per warranty and Praxis guidlines.



FRAMING DIMENSIONS

Α	В	С	D
48 <u>1</u> "	37"	18"	19"

STANDARD FEATURES

- · High gloss gelcoat finish
- One piece design
- Molded soap dishes
- Molded seat, right or left
- Stainless steel grab bars

STANDARD CODES

- ANSI Z124.2
- ASTM F463
- ASTM E84
- SBCCI
- NAHB
- UPC

PRIMARY APPLICATIONS

- Public Buildings
- Healthcare
- College Dormitory
- Hospitality
- Schools

Confirm any requested loose accessories desired by circling the items on page one. Submittal drawing required for Prepackaged model. NO MODIFICATIONS ACCEPTED.

All built to order model configurations and submittal drawings must be ordered.

UPC/SKU NUMBERS Left Hand Valve: __ _____ Right Hand Valve:

PLUMBING CONTRACTOR!!! THIS ORDER WILL NOT BE PROCESSED UNLESS THIS DOCUMENT IS SIGNED, DATED AND A CONTACT PHONE NUMBER OF THE PLUMBING CONTRACTOR IS PROVIDED.

Signed: CONTRACTOR Date: Contact Phone Number: CONTRACTOR

Customer Service: (800)-443-7269 Fax: (731)-925-0379

48" Acrylic Shower

Hamilton

Accessible Showers DOME TOP ACRYLIC

710- NO MODI	IFICATIONS TO PACKAGES. FOR BUILT TO ORDER UNIT, SELECT BASE UNIT AN	D ACCESCODIES
	ESSIBLE: H 4836 IBS	List: \$1986
2" THRESH		LISI. \$1700
	v Valve Wall L/R WHITE PREMIUM CAST ACRYLIC	
Factory Inc	stalled Accessories (VALVE/SHOWER KIT NOT INCLUDED IN PKG1)	
S-BAR	24" X 1.5" SMOOTH SS	
L-BAR	25" X 20" X 1.5" SMOOTH SS RADIUS	
SEAT	ACRYLIC MOLDED SEAT L/R	
ROD	1" OD 20 GAUGE SS GROMMET STYLE	
BUILD TO		
BASE UNIT 1:		List: \$1604
	IRESHOLD HEIGHT MUDSET	21311 91001
	v Valve Wall L/R	
	for Standard Accessories	
	TIONAL ACCESSORIES	List:
FINISHES		
	FINISH- PREMIUM CAST ACRYLIC: WHITE, BONE, BISCUIT	\$0
GRAB BARS		, .
S-BAR	24" X 1.5" SMOOTH SS	\$117
S-BAR	24" X 1.25" SMOOTH WHITE	\$154
S-BAR	24" X 1.25" PEENED SS	\$136
L-BAR	25" X 20" X 1.5" SMOOTH SS RADIUS	\$195
L-BAR	25" X 20" X 1.25" SMOOTH WHITE RADIUS	\$298
L-BAR	25" X 20" X 1.25" PEENED SS RADIUS	\$220
STANDARD SEA	ATS	
SEAT	ACRYLIC MOLDED SEAT L/R	\$100
SEAT	28.5" X 21" FRAMELESS WHITE HDPE RAD	\$723
SEAT	28.5" X 21" FRAMELESS WHITE PADDED RAD	\$723
SEAT	28.5" X 21" FRAMELESS WOODGRAIN PHENOLIC RAD	\$723
FACTORY MOD		
MOD	MODIFIED DRAIN LOCATION-SPECIFY LOCATION	\$500
MOD	VALVE DRILLING - SPECIFY HOLE SIZE	\$56
MOD	.75" THRESHOLD (EASYBASE)	\$111
MOD	2" THRESHOLD	\$0
MOD	INSTALL 30" SLIDE BAR / HS KIT	\$411
MOD	INSTALL STANDARD SYMMONS VALVE PACKAGE	\$633
MOD	INSTALL HANS GROHE VALVE PACKAGE (XLT)	\$501
MOD	INSTALL POWERS VALVE PACKAGE (XLT)	\$656
CURTAIN RODS		
ROD	1" OD 20 GAUGE SS GROMMET STYLE	\$71
ROD	1" OD 20 GAUGE WHITE GROMMET STYLE	\$138
	ED ACCESSORIES	
LOOSE	CURTAIN PREMIUM 54" X 72" WHITE NYLON WTD	\$180
LOOSE	CURTAIN HEAVY DUTY 54" X 72" WHITE VINYL WTD	\$111
ADDITIONAL ACCI	ESSORIES AND SERVICES MAY BE AVAILABLE UPON REQUEST	



H 4836 IBS

PHOTOGRAPH AT LEFT
ILLUSTRATES PACKAGE ONE
(HANDED BY VALVE WALL RIGHT)

Premium Cast Acrylic

Five Year Warranty

Primary Applications:

- Public Buildings
- Healthcare
- College Dormitory
- Hospitality
- Schools

719	
H 4836 I	
OD: 48" x 35.5" x 84"	
WEIGHT: 200	
LOAD FACTOR: 1.06	
HANDED BY: VALVE WALL L/R	

Special Notes: This unit complies with ANSI Z124.2, ASTM F462, ASTM E84, UPC, SBCCI, NAHB.

Warranty: Gelcoat models have a 3 year limited warranty. Acrylic models have a 5 year limited warranty. Pumps, parts, and accessories 1 year limited warranty. For further details please refer to the complete warranty section.

Due to the nature of the materials, dimensions may vary +/- 1/2".

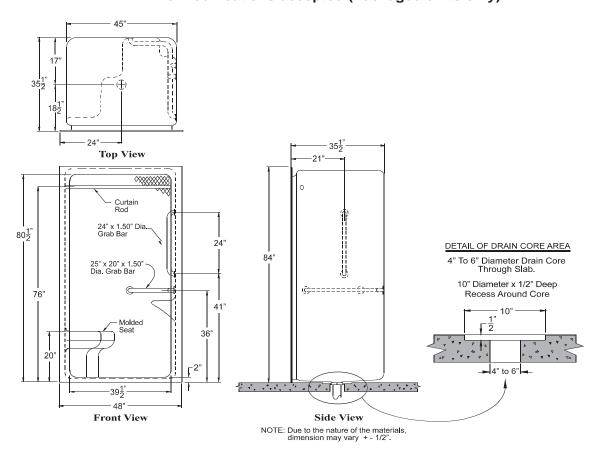
DRAWING REQUEST MUST BE MADE FOR PACKAGE 2 DRAWING AND BULIT TO ORDER UNITS.



Hamilton Bathware/Praxis Companies, LLC.

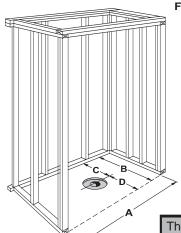
PACKAGE ONE - ACCESSIBLE MODEL H 4836 IBS

No modifications accepted (Packaged units only)



INSTALLATION REQUIREMENTS

Unit is designed to accomodate special needs of accessibillity for commercial or residential. Unit requires mud set installation procedures. Unit must be installed per warranty and Praxis guidlines.



FRAMING DIMENSIONS

Α	В	ပ	D
48 <u>1</u> "	35 <u>1</u> "	17"	18 <u>1</u> "

10" Diameter x 1/2" Deep Recess Around Drain Core

STANDARD FEATURES

- Durable acrylic finish
- Low threshold entry
- Integral dome
- Molded seat
- Stainless steel grab bars
- Stainless steel curtain rod

STANDARD CODES

- ANSI Z124.2
- ASTM F463
- ASTM E84
- SBCCI
- NAHB
- UPC

PRIMARY APPLICATIONS

- Public Buildings
- Healthcare
- College Dormitory
- Hospitality
- Schools

Confirm any requested loose accessories desired by circling the items on page one. Submittal drawing required for Prepackaged model. **NO MODIFICATIONS ACCEPTED.**

All built to order model configurations and submittal drawings must be ordered.

UPC/SKU NUMBERS Left Hand Valve: ______ Right Hand Valve: _____

This model included in the **PRAXIS QUALITY INSTALLATION ASSURANCE PROGRAM.**Important installation procedures **MUST** be followed for the fixture to be granted a warranty.

ATTENTION PLUMBING CONTRACTOR!!! THIS ORDER WILL NOT BE PROCESSED UNLESS THIS DOCUMENT IS SIGNED, DATED AND A CONTACT PHONE NUMBER OF THE PLUMBING CONTRACTOR IS PROVIDED. FOR ORDERS OF FOUR OR MORE UNITS, PARTICIPATION IN THE PRAXIS QUALITY INSTALLATION ASSURANCE PROGRAM IS MANDATORY FOR ACTIVATION OF PRODUCT WARRANTY.

Signed: CONTRACTOR Date: Contact Phone Number: CONTRACTOR

Praxis Quality Installation Assurance Program Information: Phone: (800)-759-7744 ext: 29.

Customer Service: (800)-443-7269 Fax: (731)-925-0379

36" Gelcoat Shower



Hamilton

Accessible Showers OPEN TOP GELCOAT

Accessible	Showers Open for Gelcoal	
	DIFICATIONS TO PACKAGES. FOR BUILT TO ORDER UNIT, SELECT BASE UNI	
PKG ONE-ACC	ESSIBLE: G 3636 SH	List: \$1565
4" THRES	HOLD SHIM	
	BY VALVE WALL L/R WHITE POLYESTER GELCOAT FINISH	
Factory Ir	nstalled Accessories (VALVE/SHOWER KIT NOT INCLUDED IN PKG)	1)
S-BAR	18" X 1.5" SMOOTH SS	
S-BAR	18" X 1.5" SMOOTH SS	
SEAT	16" X 14.5" WHITE PADDED FOLD-UP	
THIS UNIT IS DES	SIGNED TO ACCOMMODATE SPECIAL NEEDS OF ACCESSIBILITY FOR M	ANY COMMERCIAL OR
RESIDENTIAL APP		
BUILD TO	ORDER BASE PLUS ACCESSORIES	
BASE UNIT 1:		List: \$878
	HRESHOLD HEIGHT SHIM	
	y Valve Wall L/R	
	d for Standard Accessories	
BASE UNIT OF	PTIONAL ACCESSORIES	List:
FINISHES		
	D FINISH- POLYESTER GELCOAT FINISH: WHITE, BONE, BISCUIT	\$0
GRAB BARS		
S-BAR	18" X 1.5" SMOOTH SS	\$109
S-BAR	18" X 1.25" SMOOTH WHITE	\$140
S-BAR	18" X 1.25" PEENED SS	\$118
STANDARD SE	EATS (FRAME STYLE)	
SEAT	16" X 14.5" WHITE PADDED FOLD-UP	\$470
FACTORY MO	DIFICATIONS	
MOD	VALVE DRILLING - SPECIFY HOLE SIZE	\$56
MOD	INSTALL STANDARD SYMMONS VALVE PACKAGE	\$633
MOD	INSTALL HANS GROHE VALVE PACKAGE (XLT)	\$501
MOD	INSTALL POWERS VALVE PACKAGE (XLT)	\$656
MOD	4" THRESHOLD	\$111
MOD	INSTALL 30" SLIDE BAR / HS KIT	\$411
MOD	ARMORSHIELD P3 PROTECTION	\$149
MOD	TUBGUARD P3 PROTECTION - STANDARD 36"	\$86

1	c-		
		7	
		1	4

G 3636 SH

PHOTOGRAPH AT LEFT ILLUSTRATES PACKAGE ONE (HANDED BY VALVE WALL LEFT)

Sanitary Grade **Polyester Gelcoat Three Year Warranty**

Primary Applications:

- Healthcare
- College Dormitory
- Multi-Family
- Assisted Living

720	
G 3636 SH	
OD: 35.75" x 37.25" x 77.5"	
WEIGHT: 150	
LOAD FACTOR: 1.06	
HANDED BY: VALVE WALL L/R	

Special Notes: This unit complies with ANSI Z124.2, ASTM F462, ASTM E84, UPC, SBCCI, NAHB.

CURTAIN PREMIUM 42" X 72" WHITE NYLON WTD

TUBGUARD P3 PRO FIELD INST - STANDARD 36" ADDITIONAL ACCESSORIES AND SERVICES MAY BE AVAILABLE UPON REQUEST

CURTAIN HEAVY DUTY 42" X 72" WHITE VINYL WTD

Warranty: Gelcoat models have a 3 year limited warranty. Acrylic models have a 5 year limited warranty. Pumps, parts, and accessories 1 year limited warranty. For further details please refer to the complete warranty section.

Due to the nature of the materials, dimensions may vary +/- 1/2".

CURTAIN ROD U CUP HOLDER PAIR

1" OD 20 GAUGE SS

1" OD 20 GAUGE WHITE

CURTAIN RODS

ROD

ROD

ROD

LOOSE

LOOSE

LOOSE

FIELD INSTALLED ACCESSORIES

DRAWING REQUEST MUST BE MADE FOR PACKAGE 2 DRAWING AND BULIT TO ORDER UNITS.



Hamilton Bathware/Praxis Companies, LLC.

435 Industrial Road, Savannah • Tennessee 38372 • Customer Service: 800.326.5489 • Fax: 888.246.0466 • www.hamiltonbathware.com

\$14

\$71

\$138

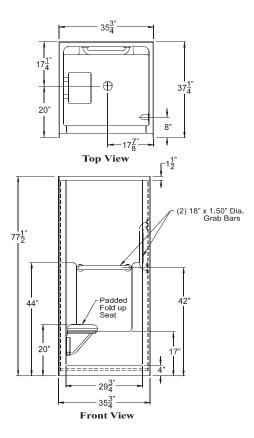
\$118

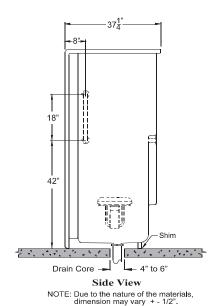
\$96

\$74

PACKAGE ONE - ACCESSIBLE MODEL G 3636 SH

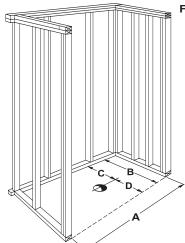
No modifications accepted (Packaged units only)





INSTALLATION REQUIREMENTS

Unit is designed to accomodate special needs of accessibillity for commercial or residential. Unit must be installed per warranty and Praxis guidlines.



FRAMING DIMENSIONS

Α	В	ပ	D
36"	$37\frac{1}{4}$	$17\frac{1}{4}$	20"

STANDARD FEATURES

- High gloss gelcoat finish
- One piece design
- Molded soap dishes
- Padded fold up seat
- Stainless steel grab bars

STANDARD CODES

- ANSI Z124.2
- ASTM F463
- ASTM E84
- SBCCI
- NAHB
- UPC

PRIMARY APPLICATIONS

- Public Buildings
 - Healthcare
 - College Dormitory
 - Hospitality
 - Schools

Confirm any requested loose accessories desired by circling the items on page one. Submittal drawing required for Prepackaged model. **NO MODIFICATIONS ACCEPTED.**

All built to order model configurations and submittal drawings must be ordered.

UPC/SKU NUMBERS Left Hand Valve: _____ Right Hand Valve: _____

ATTENTION PLUMBING CONTRACTOR!!! THIS ORDER WILL NOT BE PROCESSED UNLESS THIS DOCUMENT IS SIGNED, DATED AND A CONTACT PHONE NUMBER OF THE PLUMBING CONTRACTOR IS PROVIDED.

Signed: CONTRACTOR Date: Contact Phone Number: CONTRACTOR

Customer Service: (800)-443-7269 Fax: (731)-925-0379

Free Manuals Download Website

http://myh66.com

http://usermanuals.us

http://www.somanuals.com

http://www.4manuals.cc

http://www.manual-lib.com

http://www.404manual.com

http://www.luxmanual.com

http://aubethermostatmanual.com

Golf course search by state

http://golfingnear.com

Email search by domain

http://emailbydomain.com

Auto manuals search

http://auto.somanuals.com

TV manuals search

http://tv.somanuals.com