harman/kardon[®]



guide + play GPS-810NA

Portable Touchscreen Navigation System and A/V Media Player

Quick-Start Guide

Contents

English Instructions 3



The Harman Kardon[®] GPS-810 uses a lithium-polymer battery. Under normal operating conditions, the battery will provide superior service with a lifespan that is superior to those of other battery types. Please observe the following guidelines to protect the performance of your GPS-810 and its battery:

Do not operate the unit in ambient temperatures outside the following range: -10° C (14° F) to 55° C (131° F). Do not store the unit even for short periods in ambient temperatures outside the following range: -20° C (-4° F) to 60° C (140° F).

Do not store the unit for long periods in ambient temperatures outside the following range: 0° C (32° F) to 25° C (77° F).

The GPS-810 will not charge the battery at temperatures above 50° C (122° F).

Le Harman Kardon® GPS-810 utilise une pile au lithium-polymère. Dans des conditions d'utilisation normales, la pile offre une durée de vie et un rendement supérieurs à celui des autres types de piles. Veuillez observer les lignes directrices ci-dessous pour optimiser le rendement de votre GPS-810 et de sa pile:

Ne pas faire fonctionner l'unité à une température inférieure à –10° C (14° F) ou supérieure à 55° C (131° F). Ne pas ranger l'unité, même pour une courte période de temps, dans un endroit où la température ambiante est inférieure à -20° C (–4° F) ou supérieure à 60° C (140° F).

Ne pas ranger l'unité pendant une longue période de temps dans un endroit où la température ambiante est inférieure à 0° C (32° F) ou supérieure à 25° C (77° F).

La pile du GPS-810 ne se charge pas lorsque la température ambiante est supérieure à 50° C (122° F).

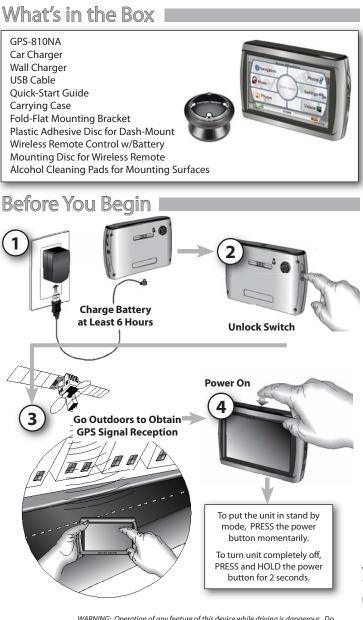
El GPS-810 de Harman Kardon[®] usa una batería de litio-polímero. Bajo condiciones normales de operación, la batería le brindará un servicio superior y una vida útil mucho más prolongada que cualquiera de los otros tipos de baterías. Siga las directrices siguientes para proteger el desempeño de su GPS-810 y de su batería: No utilice la unidad en entornos cuya temperatura está fuera de la gama siguiente: –10° C (14° F) a 55° C (131° F). No guarde la unidad en entornos cuya temperatura está fuera de la gama siguiente aún por periodos muy cortos: –20° C (–4° F) a 60° C (140° F).

No almacene la unidad por periodos prolongados en entornos cuya temperatura está fuera de la gama siguiente: 0° C (32° F) a 25° C (77° F).

El GPS-810 no cargará la batería en temperaturas arriba de 50°C (122°F).

harman/kardon[®]

www.guideandplay.com



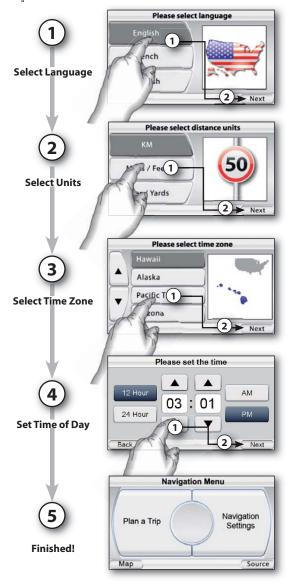


WARNING: Operation of any feature of this device while driving is dangerous. Do not operate this device while driving. Do not view or operate audio or video modes while driving.

For safety reasons, this device will cease navigation functions when the video mode is enabled. Do not attempt to disable any safety function incorporated in this device. Any alteration of this device may cause serious injury and shall void the warranty. m

guide + play GPS-810NA

Setup Wizard



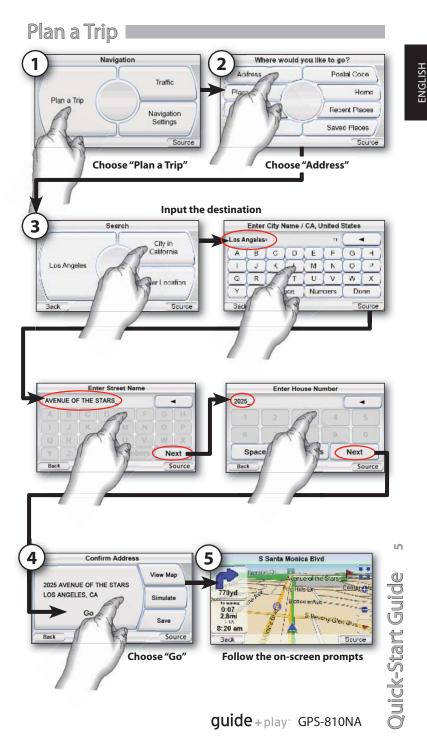


4

Quick-Start Guide

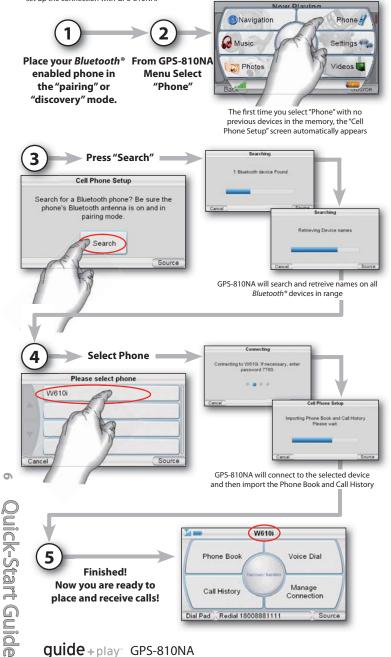
The geographic information provided by this device serves as a navigational aid only and does not include information pertaining to construction, road closures, speed restrictions, road or traffic conditions, or other circumstances relevant to public safety. The driver must always be aware of the actual road conditions and surroundings, and decide whether or not to follow the information provided by this device. Obey all traffic laws and observe safe driving practices. The manufacturer does not accept responsibility for any inaccurate or incomplete information provided by this device.

guide + play GPS-810NA



Connecting a Bluetooth Phone*

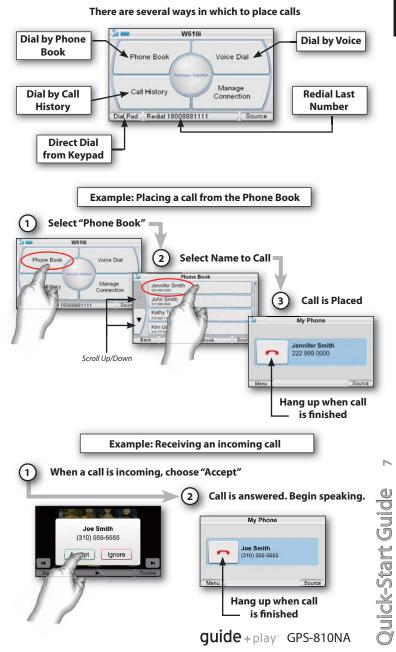
* A Bluetooth enabled phone is required operation with GPS-810NA calling features. Please read the instructions with your particular phone to determine how to place it into "pairing" or "discovery" mode to set up the connection with GPS-810NA.



guide + play⁻ GPS-810NA

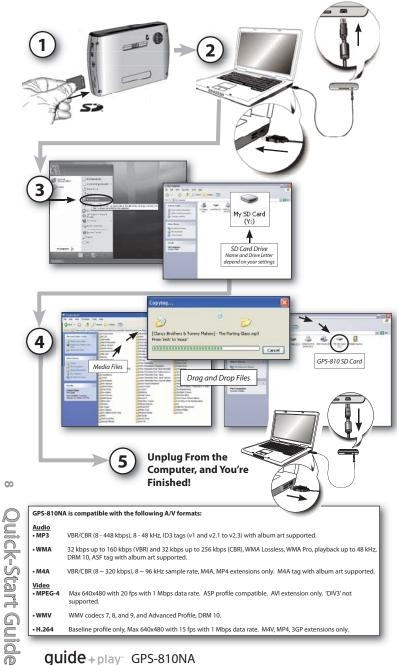
Placing and Receiving Calls

You can place and receive calls directly from the screen of GPS-810NA once a phone is paired **and** an external hands-free microphone has been connected (microphone not included).



Loading Media Files*

* An SD Memory Card is required for storage of audio and video files. This is not included with the unit and must be purchased separately.



guide + play GPS-810NA

00

Using the Multimedia Player



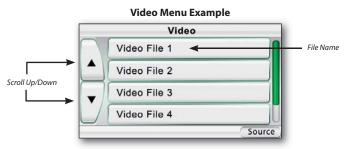
Main Music Menu Example



Choosing "**Music**" from the source menu brings up the Main Music Menu screen. You can select music by Artist, Album, Genre, Playlist or Song, using the appropriate button. Then, navigate through the list to choose your song.



For safety reasons, this device will cease navigation functions when the video mode is enabled. Do not attempt to disable any safety function incorporated in this device. Any alteration of this device may cause serious injury and shall void the warranty.



Choosing "**Video**" from the source menu brings up the "Video" screen. You can view all the video files stored on the SD card and select one to view by pressing that file name. Quick-Start Guide

guide + play GPS-810NA

In-Vehicle Installation



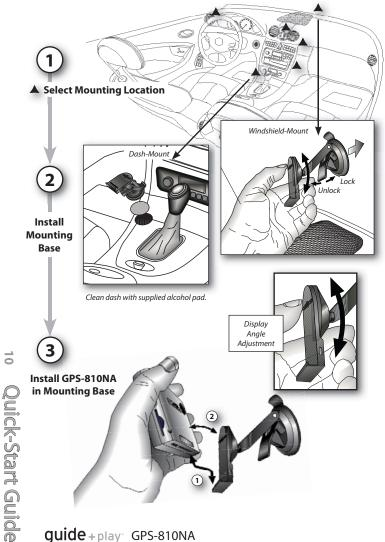
Do not install this device in any manner that impairs the safe operation of the vehicle. Do not install this device on any airbag panels or in the deployment field of any airbags. Do not place the device on the vehicle's dashboard unsecured. Failure to observe the installation or usage instructions may result in traffic accidents or personal injury.



10

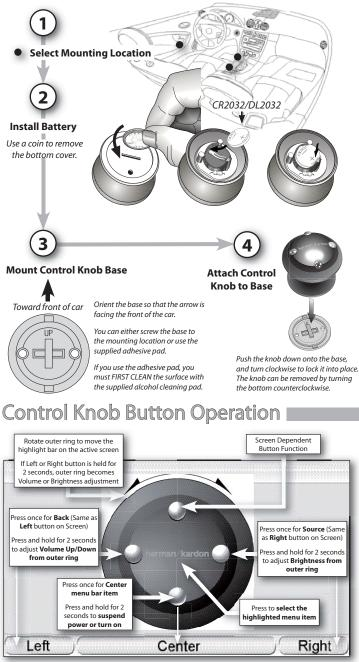
The installation of this device on the windshield, between the driver and the windshield, or otherwise in any manner that obstructs the driver's clear view of the road or traffic conditions is dangerous and may be prohibited by law. State laws in California and Minnesota (and possibly other states) prohibit the mounting of this device on the windshield, in which case other mounting methods should be used. Check your state and local laws before mounting.

Mounting the Unit



guide + play GPS-810NA

Mounting the Control Knob



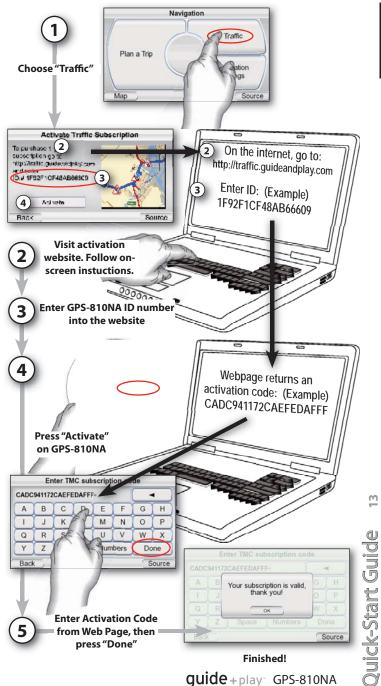
guide + play GPS-810NA

uick-Start Guide



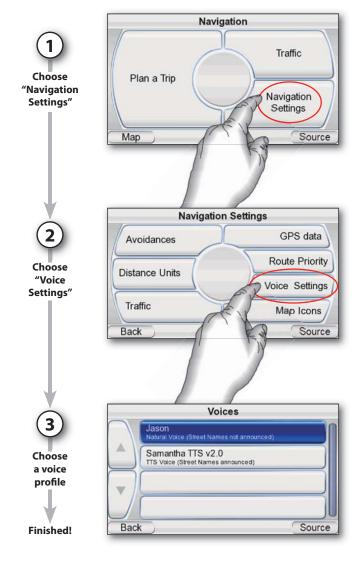
quide + play GPS-810NA

Activate Traffic Service



ENGLISH

GPS-810NA has a feature called "Text to Speech" in which navigation prompts that appear on the screen as text can be configured to be spoken in one of several voices (male or female). You can choose to have only directions announced or both directions and street names. For example, the voice would say: "In 500 feet, turn left on Lincoln Blvd."



guide + play^{*} GPS-810NA

14

Troubleshooting

| Problem/Symptom | Possible Solution |
|---|---|
| Unit does not turn on at all | Charge battery, check UNLOCK switch |
| Unit does not have a good GPS signal | Make sure unit has a clear and unobstructed view of the sky |
| Unit does not have songs/movies | Requires loading to SD card |
| Computer sees unit as "MTP Device" | Change preference in "Settings" menu |
| Screen is too bright or too dim | Adjust in "Settings" menu or press rotary wheel on the right side |
| Volume is too low for navigation prompts | Adjust volume using rotary wheel on the right side or adjust volume of navigation prompts in Volume Mixer (Settings Menu) |
| Output level is low or distorted when listening to headphones or when using the line output | Increase media player volume in Volume Mixer (Settings Menu) |
| Suction cup mount is loose | Reposition with moderate force |
| Screen is loose on mount | Make sure it is securely "clicked" into place on both the bottom and back |
| Unit is unresponsive, won't power off | Using a paper clip, press the reset button on the right side of the bottom panel |
| Unit does not show traffic information | Check antenna connection. Activate service. |
| Unit does not find the <i>Bluetooth®</i> phone or device | Ensure the device is enabled for "discovery" or "pairing". |
| Remote control knob is unresponsive | Try pressing the top, center and right buttons simultaneously for 2 seconds, then turn the outer ring until the highlight bar moves. If the control knob is still unresponsive, try a fresh CR2032 type battery. |

ENGLISH

guide + play GPS-810NA

This equipment has been tested and found to comply with the limits for a Class B digital device, pursuant to part 15 of the FCC rules. These limits are designed to provide reasonable protection against harmful interference in a residential installation. This equipment generates, uses and can radiate radio frequency energy and, if not installed and used in accordance with the instructions, may cause harmful interference to radio communications. However, there is no guarantee that interference will not occur in a particular installation. If this equipment does cause harmful interference to radio or television reception, which can be determined by turning the equipment off and on, the user is encouraged to try to correct the interference by one or more of the following measures:

-Reorient or relocate the receiving antenna.

-Increase the separation between the equipment and receiver.

-Connect the equipment into an outlet on a circuit different from that to which the receiver is connected.

-Consult the dealer or an experienced radio/TV technician for help.

This transmitter must not be co-located or operated in conjunction with any other antenna or transmitter.

You are cautioned that changes or modifications not expressly approved by the party responsible for compliance could void your authority to operate the equipment.

This Class B digital apparatus complies with Canadian ICES-003.

Cet appareil numérique de la classe B est conforme à la norme NMB-003 du Canada.

For customer and technical support, call **516.255.4545** (USA only).

Download the complete GPS-810NA User's Manual at **www.guideandplay.com.**

harman/kardon^{*} **guide +** play^{**}

250 Crossways Park Drive, Woodbury, New York 11797 www.harmankardon.com ©2007 Harman International Industries, Incorporated. All rights reserved. Harman Kardon is a trademark of Harman International Industries, Incorporated, registered in the United States and/or other countries. Guide + Play is a trademark of Harman International Industries, Incorporated.

Part No. 950-0223-001





Free Manuals Download Website <u>http://myh66.com</u> <u>http://usermanuals.us</u> <u>http://www.somanuals.com</u> <u>http://www.4manuals.cc</u> <u>http://www.4manuals.cc</u> <u>http://www.4manuals.cc</u> <u>http://www.4manuals.com</u> <u>http://www.404manual.com</u> <u>http://www.luxmanual.com</u> <u>http://aubethermostatmanual.com</u> Golf course search by state

http://golfingnear.com Email search by domain

http://emailbydomain.com Auto manuals search

http://auto.somanuals.com TV manuals search

http://tv.somanuals.com