

Venue Series

Key Features:

- ► Two-Way Mid-high Design, with hornloaded midrange for 90° x 50° pattern control to 500 Hz
- ► Very High Peak Output capability
- ► Trapezoidal enclosure for easy cluster arrangements
- DuraFlex finish, tough, weather resistant and paintable
- ▶ 12 Suspension points (M10 Thread)

The model VS2210-9 is a mid-high boxed system that provides maximum SPL, all in a single compact package that can be configured with other Venue Series systems. With nominal 90° coverage pattern, systems can be splayed together for increased coverage and/or SPL requirements. A newly designed 10" cone midrange driver loads the waveguide midrange horn, extending pattern control and giving exceptional clarity and projection. The proven Optimized Aperture™ HF horn completes this unique design.

The VS2210-9 is designed for bi-amplified use only, utilizing the DSC260 digital controller for crossover, signal alignment and equalization functions, provides optimum system performance. Additional equalization in the DSC260 is user adjustable for room tunings.

The VS2210-9 is part of the JBL Venue Series, a family of modular loudspeaker systems designed for fixed installation applications ranging from speech reinforcement to large scale music productions. All models are fitted with suspension points that accept M10 threads. The enclosures are coated with a hard wearing, weather resistant, textured finish DuraFlex. Premium 13 ply wood and an 18 gauge steel, foam backed grille enable the Venue Series system to comply with environmental test specifications.

Components:

The VS2210-9 utilizes the 2012H, a new 10" cone driver designed specifically for loading into the midrange horn, covering the midfrequency range. The transducer is rear loaded with Thermal Transfer™ chamber for maximum efficiency.

The 38mm (1.5 in) exit 2447J large format compression driver is coupled to an Optimized Aperture Bi-Radial* horn providing smooth even coverage. The Optimized Aperture horn provides lower throat distortion than its earlier predecessors while extending frequency response to nearly 20 kHz.



Specifications:

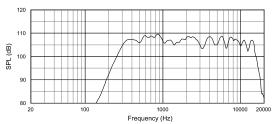
opecincations.	
System:	
Freq. Range (-10 dB):	230 Hz - 17 kHz
Freq. Response (-3 dB):	280 Hz - 16 kHz
Horz. Coverage Angle (-6 dB):	85° averaged 500 Hz to 16 kHz
	50° averaged 500 Hz to 16 kHz
Directivity Factor (Q):	10.0 averaged 500 Hz to 16 kHz
	10.0 dB averaged 500 Hz to 16 kHz
Recommended Controller:	DSC260
Transducers:	
Mid-Frequency:	2012H; 254 mm (10 in) dia., 76 mm (3 in)
	edgewound ribbon voice coil
Nominal Impedance:	8 Ohms
Input Power Rating:	
Sensitivity ¹ :	106 dB, 1 W @ 1m (3.3 ft)
Calculated Maximum SPL:	136 dB, @ 1 m (3.3 ft)
Recommended Amplifier ² :	600 W
High-Frequency:	2447J; 100 mm (4") diaphragm and voice coil dia.,
	38 mm (1.5") throat dia.
Nominal Impedance:	16 Ohms
Input Power Rating:	75 W, AES; 300 W Peak
Sensitivity ¹ :	111 dB, 1 W, @ 1 m (3.3 ft)
Calculated Maximum SPL:	136 dB, @ 1 m (3.3 ft)
Recommended Amplifier ² :	200 W
Physical:	
Enclosure:	
	Mil-Std 810, IPX4 per IEC 529
Suspension Attachment:	
Finish:	
Grille:	Black powder coated zinc treated 18 gauge
	perforated steel grille with foam backing
Input Connectors:	2 x NL8 Neutrik Speakon connectors
Dimensions:	759 mm x 572 mm x 572 mm (29.88 in x 22.50 in x 22.50 in)
Net Weight:	41.3 kg (91 lbs.)
	<u> </u>

'Measured on-axis in the far field with 1 watt (2.83 V RMS @ 8 ohms or 4.0 V RMS @ 16 ohms) input and referenced to 1 meter distance using the inverse square law. Listed sound pressure represents an average from 300 Hz to 16 kHz. 'Recommended Amplifier is a power capability value that should be taken as a guide.

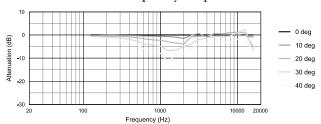
JBL continually engages in research related to product improvement. New materials, production methods, and design refinements are introduced into existing products without notice as a routine expression of that philosophy. For this reason, any current JBL product may differ in some respect from its published description, but will always equal or exceed the original design specifications unless otherwise stated.

► VS2210-9 2 way System

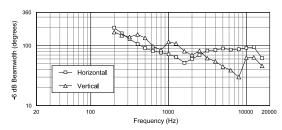
Frequency response is measured on-axis at a distance referenced to 1 meter at 1-watt using a recommended controller, shown as a half-space (2π) environment.



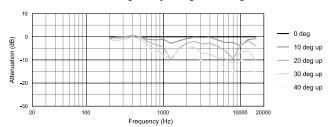
Horizontal Off-Axis Frequency Response



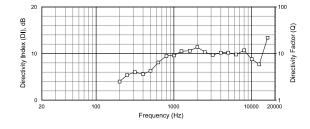
Beamwidth vs. Frequency



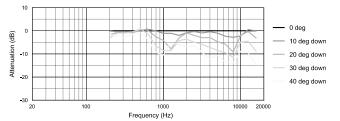
Vertical Off-Axis Frequency Response (up)

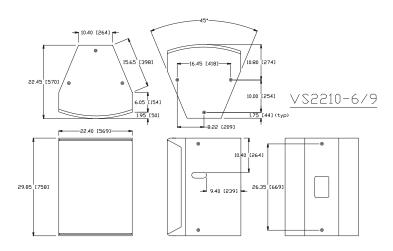


Directivity vs. Frequency

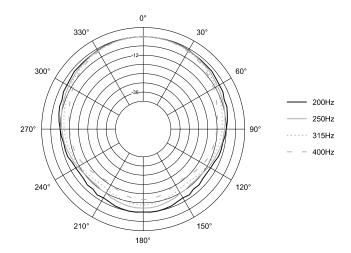


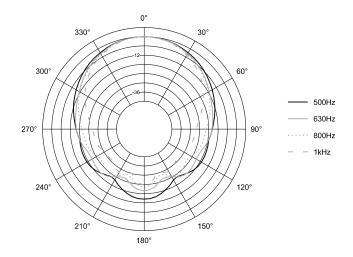
Vertical Off-Axis Frequency Response (down)

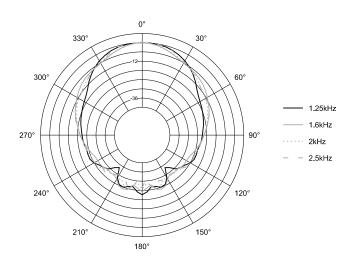


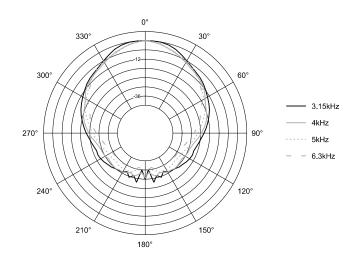


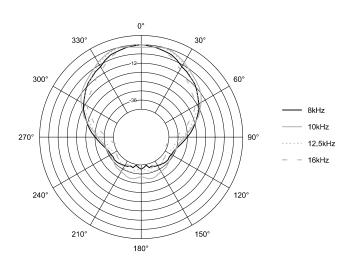
Horizontal 1/3 Octave Polars



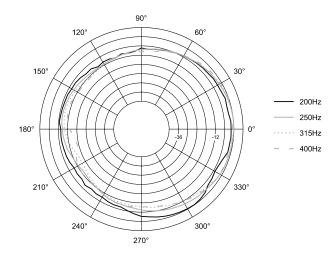


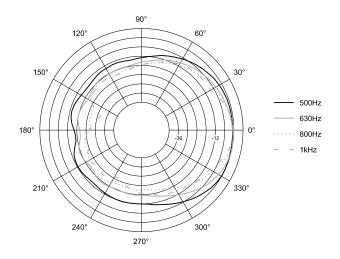


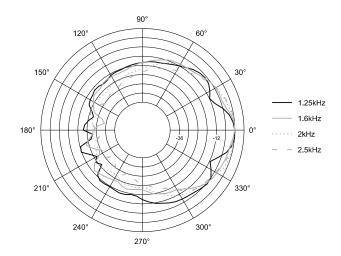


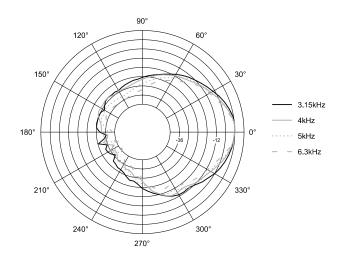


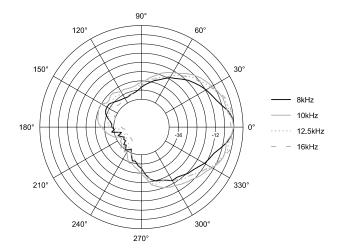
Vertical 1/3 Octave Polars













JBL Professional 8500 Balboa Boulevard, P.O. Box 2200 Northridge, California 91329 U.S.A. Free Manuals Download Website

http://myh66.com

http://usermanuals.us

http://www.somanuals.com

http://www.4manuals.cc

http://www.manual-lib.com

http://www.404manual.com

http://www.luxmanual.com

http://aubethermostatmanual.com

Golf course search by state

http://golfingnear.com

Email search by domain

http://emailbydomain.com

Auto manuals search

http://auto.somanuals.com

TV manuals search

http://tv.somanuals.com