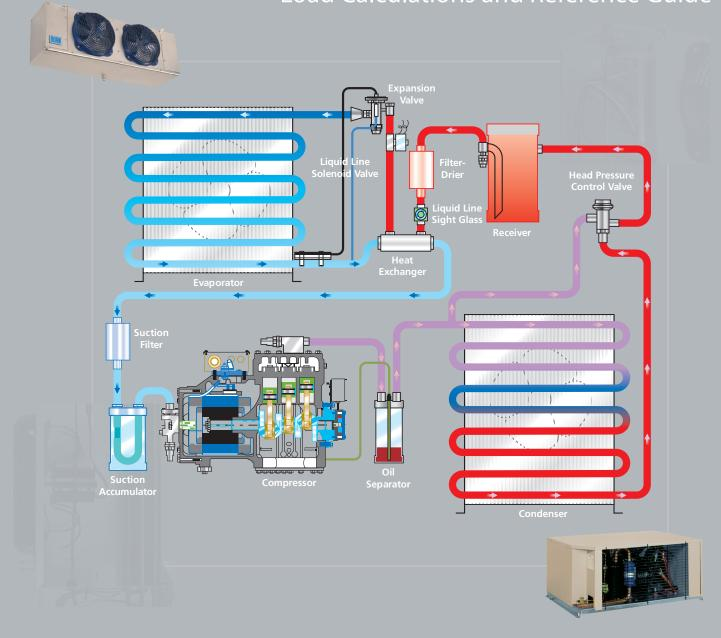


## H-ENGM0408, April 2008

(Replaces H-ENGM0806, August 2006)

# **Engineering Manual**

Commercial Refrigeration
Cooling and Freezing
Load Calculations and Reference Guide



## **Forward**

This edition of Heatcraft Refrigeration Products LLC's, Engineering Manual covering Commercial Refrigeration Cooling and Freezing Load Calculations has been prepared in the form of a condensed text and reference book.

The theory and principle of modern refrigeration has been omitted due to the many excellent publications currently available

on these subjects. The purpose of this reference book is to furnish the engineering, selling and servicing organizations with accurate and useful data to simplify load calculations.

No attempt has been made to specify a particular make of equipment. We sincerely hope that our efforts will be a tangible contribution to our rapidly growing industry.

## **Table of Contents**

Job Survey	4	Derating Factors	22
Refrigeration Load Calculations	4-6	General Guidelines	23
Sample Calculations:		Unit Cooler Coil Placement	24
Above 32°F. (0°C.)	7-9	Sizing of Refrigerant Lines	25-32
Sample Calculations:		Psychrometric Chart	37-39
Rooms Below 32°F. (0°C.)	10-12	Glossary of Refrigeration Terms	40
Refrigeration Equipment Selection	21	Quick Selection Guide	41
Type of Operation and Air Flow	22	Rapid Load Calculator for Large Coolers & Freezers	43

## Refrigeration Equipment References on the World Wide Web



History of Leadership, Service and Innovation Bohn has been the Supermarket Industry's leading brand of refrigeration products since 1946. With an emphasis on innovation and the environment, Bohn is the clear

choice for meeting the demanding needs of this industry both in the United States and globally.

www.thecoldstandard.com



History of Dependability, Technical Support and Product Choice Climate Control is the brand that revolutionized

convenience store refrigeration in the 1970's. Its reputation of dependability and products designed to reduce installation and operation costs still make it the number one choice of convenience store owners everywhere.

www.coldyoucancounton.com



History of High Performance, Innovation and Product Selection Larkin has been the most trusted brand of refrigeration products for clean environments since 1928. With its innovative products, it is uniquely qualified to meet the needs of foodservice applications as well as mission critical applications such as data centers.

www.larkinproducts.com



Serving the Cold Storage Industry with Engineered Solutions Chandler has been a

leading commercial refrigeration brand since 1933. Its emphasis on partnership allows customers to give input during the system design process, resulting in customized solutions that are precisely engineered to order.

www.chandlerref.com



www.interlinkparts.com

Right source. Right parts. Right now.
We are your link to a complete line of dependable and certified commercial refrigeration parts, accessories and innovative electronic controls. Dependable. Versatile. Courteous. Finally, one simple source for all of your parts needs from a name you can trust.

## Tables

Table No.		page No.	Table No.	pag No.	
1.	Wall heat loads.		18.	Rapid load selection for back bars	
2.	Insulated block K factors		19.	Refrigeration requirements for hardening	
3.	Allowance for sun effect	13		ice cream19	
4.	Average air changes per 24 hours for storage		20.	Glass door load	1
	rooms above 32°F. (0°C.) due to door openings and infiltration	14	21.	Summer outside air and ground temperature design conditions	)
5.	Average air changes per 24 hours for storage rooms below 32°F. (0°C.) due to door		22.	Suction and liquid line sizes for R-134A	
	openings and infiltration	14	23.	Suction and liquid line sizes for R-22	;
6.	Heat removed in cooling air to storage		24.	Suction & liquid line sizes for R-404A, R-507/AZ50	1
	room conditions (BTU per Cu. Ft.)	14	25.	Pressure drop of liquid refrigerants in	
7.	Storage requirements and properties of perishable products	15 16	26.	vertical risers	
8.	Heat of respiration		20.	valves and fittings31	
9.	Heat loads of keg and bottled beer		27.	Remote condenser line sizes for	
10.	Carcass weights			R-134A, R-22, R-507/AZ50 and R-404A32	
11.	Heat equivalent of electric motors		28.	L-type tubing – weight of refrigerants in copper lines of operating systems	
12.	Heat equivalent of occupancy		29.	Fahrenheit-Celsius temperature	
13.	General standards for insulation		23.	conversion chart34	
13.	thickness in storage rooms	18	30.	Conversion factors	j
14.	Heat gain due to operation of battery lift trucks	18	31.	Electrical formulas35	;
15.	Specific heats of various liquids and solids	18	32.	English conversion factors and data	j
16.	Banana room		33.	English to metric conversion factors	,
	refrigeration requirement				
17.	Meat cutting or preparation room	19			

## **Job Survey**

The person involved in a heat transfer calculation needs information in order to predict accurately the heat load on a refrigerated structure. The more complete the information, the better the calculation. Good calculations are the first step in assuring adequate refrigeration equipment is selected for the project.

The initial job survey should be as complete as possible and include the following:

## **Design Ambient Temperature**

This is the ambient surrounding the box necessary for the load calculations. Another ambient to be considered on air cooled projects is the one surrounding the condensing unit which will affect equipment selection.

## Storage Temperature and Humidity Requirements

Refrigeration equipment by its nature is a dehumidification process. We try to minimize or maximize the drying effect of the equipment by selecting the appropriate Temperature Difference (T.D.) between the saturated suction temperature of the evaporator and the room air. The T.D. selected approximates the desired relative humidity (see page 21).

## Dimensions, Insulation, Type of Construction, Exposure

This criterion lends itself to well established, straight forward calculations, but the information while elementary, is often omitted from the initial job survey. Transmission load for 4" Styrofoam is double the transmission load for 4" formed in place urethane.

### Infiltration or Air Changed Load

Heat, both sensible and latent, enters an enclosure through door openings whenever the air surrounding the enclosure is warmer than the box temperature. Knowing the location, size and number of the door openings and the temperature to which they are exposed will greatly aid in determining the heat load of the infiltration air.

## Product

- 1. Type storage requirements
- 2. Weight
- 3. Entering temperature
- 4. Pull down time

### Miscellaneous Loads

- 1. Lights
- 2. Motors including fan motors, fork lifts, conveyers
- 3. People
- 4. Glass doors

## Operations

- 1. Holding cooler or freezer
- 2. Blast cooling or freezing
- 3. Preparation, processing or cutting rooms
- 4. Distribution warehouses
- 5. Reach-in or walk-in boxes

## **Unusual Conditions**

Electrical Service and Type of Equipment Desired While not directly affecting refrigeration load calculations, this is essential in the job survey to select the proper equipment.

## **Refrigeration Load Calculations**

With the initial survey complete, the heat load calculation is separated into the following main sources of heat for a given 24 hour period:

- 1. Transmission load
- 2. Air change load
- 3. Miscellaneous load
- Product load

## Accuracy

Accuracy in calculation is the first step in having a satisfied customer. There are short cuts, based on averages, that may be taken and which must be used when the product load is indefinite or unknown (see Quick Selection Guide on page 41 and the Rapid Load Calculator on page 43). But when all the data necessary to calculate the four main sources of heat gain are available, the complete calculation should be made.

## Quick Selection Chart for Small and Medium Coolers and Freezers

The Quick Selection Guide on page 41 may be used for a quick comparison of heat load figured on Bulletins Above32-05 or Below32-05 or to obtain approximate heat loads for small and medium sized boxes. The loads are shown for a 95°F. outside temperature.

## Rapid Load Calculator for Large Coolers and Freezers

The Rapid Load Calculator on page 43 may be used for quick approximations of the heat load in large boxes and for a reasonable comparison of heat loads figured on Bulletins Above32-05 or Below32-05. The Calculator graph on page 43 is based on the following average daily product loadings for coolers and freezers:

Volume- Cu. Ft.	Average Daily Product Loads (lbs.) for Coolers	Average Daily Product Loads (lbs.) for Freezers
500 - 3,000 3,000 - 4,600 4,600 - 8,100 8,100 - 12,800 12,800 - 16,000 16,000 - 20,000 20,000 - 28,000 28,000 - 40,000 40,000 - 60,000 60,000 - 80,000 80,000 - up	6,200 - 8,000 8,000 - 11,000 11,000 - 17,000 17,000 - 26,000 26,000 - 33,000 33,000 - 40,000 40,000 - 56,000 56,000 - 66,000 66,000 - 110,000 110,000 - up	1,600 - 2,000 2,000 - 2,500 2,500 - 4,000 4,000 - 6,200 6,200 - 7,500 7,500 - 9,500 9,500 - 13,000 13,000 - 17,000 17,000 - 25,000 25,000 - 34,000 34,000 - up

## 1. Transmission Load

Methods of determining the amount of heat flow through walls, floor and ceiling are well established. This heat gain is directly proportional to the Temperature Difference (T.D.) between the two sides of the wall. The type and thickness of insulation used in the wall construction, the outside area of the wall and the T.D. between the two sides of the wall are the three factors that establish the wall load. Tables are provided to simplify the calculations (see Table 1, page 13). Some coolers for above freezing temperatures have been constructed with only a floor slab (no floor insulation). The factors shown in the wall heat gain (Table 1) are based on a concrete floor slab and the T.D. between the local ground temperature and the storage room temperature.

For freezers it becomes necessary to provide heat in the base slab to avoid freezing of the ground water and heaving of the floor. Minimum slab temperature should be at least 40°F. Normally, 55°F. should be used for freezer applications.

## 2. Air Change Load

- (a) Average Air Change- when the door to a refrigerated room is opened, warm outside air will enter the room. This air must be cooled to the refrigerated room temperature, resulting in an appreciable source of heat gain. This load is sometimes called the infiltration load. The probable number of air changes per day and the heat that must be removed from each cubic foot of the infiltrated air, are given in tables based on experience (see Table 4, 5 & 6, page 14). For heavy usage, the infiltration may be doubled or more.
- (b) Infiltration Through a Fixed Opening- As an alternate to the average air change method using the Psychrometric Chart (page 37), the following formulas may be used to calculate the infiltration resulting from natural ventilation (no wind) through external door openings.

[ (4.88) ( door height) (area/2) (minutes open) ( temps. diff. °F.) (enthalpy incoming air – enthaply warehouse air) ] [ (1–X)]

Specific Volume of Incoming Air

Where X = % of heat transmission blocked by thermal barrier.

The air change load can be substantial and every means should be taken to reduce the amount of infiltration entering the box. Some effective means of minimizing this load are:

- Automatic closing refrigerator doors
- •Vestibules or refrigerated anterooms
- Plastic strip curtains
- Air Curtains
- •Inflated bumpers on outside loading doors.

#### 3. Miscellaneous Loads

Although most of the heat load in a refrigerated room or freezer is caused by wall heat leakage, air changes and product cooling or freezing, there are three other heat sources that should not be overlooked prior to the selection of the refrigeration equipment. Since the equipment has to maintain temperature under design conditions, these loads are generally averaged to a 24 hour period to provide for capacity during these times.

- (a) Lights- typically storage requirements are 1 to 1-1/2 watt per square foot. Cutting or processing rooms can be double the wattage. Each watt is multiplied by 3.42 BTU/watt to obtain a BTUH figure. This is then multiplied by 24 to obtain a daily figure.
- (b) Motors- smaller motors are usually less efficient and tend to generate more heat per horsepower as compared to larger motors. For this reason Table 11, on page 18, is broken down in to H.P. groups. Also, motors inside the refrigerated area will reject all of their heat losses as shown in Table 11. However, motors that are located outside but do the work inside, like a conveyor, will reject less heat into the refrigerated space. If powered material handling equipment is used, such as forklift trucks, this must be included under Motor Heat Loads. Generally only battery operated lift trucks are used in refrigerated rooms, which represent a heat gain of 8,000 to 15,000 BTU/hr. or more over the period of operation. If motor or loading conditions are not known, then calculate one motor horsepower for each 16,000 cubic foot box in a storage

cooler and one HP for each 12,500 C.F. in a storage freezer which allows for fan motors and some forklift operations. These figures can be higher in a heavily used area, i.e. loading dock or distribution warehouse.

(c) Occupancy- People working in the refrigerated storage area dissipate heat at a rate depending on the room temperature (Table 12, page 18). Multiple occupancies for short periods should be averaged over a 24 hour period. If occupancy load is not known, allow one person per 24 hour for each 25,000 cubic foot space.

## 4. Product Load

Whenever a product having a higher temperature is placed in a refrigerator or freezer room, the product will lose its heat until it reaches the storage temperature. This heat load consists of three separate components: (see Table 7, page 15-16)

- (a) Specific Heat-The amount of heat that must be removed from one pound of product to reduce the temperature of this pound by 1°F., is called its specific heat. It has two values: one applies when the product is above freezing; the second is applicable after the product has reached its freezing point.
- (b) Latent Heat-The amount of heat that must be removed from one pound of product to freeze this pound is called the latent heat of fusion.

Most products have a freezing point in the range of 26°F. to 31°F. If the exact temperature is unknown, it may be assumed to be 28°F.

There is a definite relationship between the latent heat of fusion and the water content of the product and its specific and latent heats.

Estimating specific and latent heats: Sp. Ht. above freezing = 0.20 + (0.008 X % water) Sp. Ht. below freezing = 0.20 + (0.008 X % water) Latent Heat = 143.3 X % water

- (c) Respiration- Fresh fruits and vegetables are alive. Even in refrigerated storage they generate heat which is called the heat of respiration. They continually undergo a change in which energy is released in the form of heat, which varies with the type and temperature of the product. Tabulated values are usually in BTU/lb./24 hours (Table 8, page 17), and are applied to the total weight of product being stored and not just the daily turnover.
- (d) Pull down Time- When a product load is to be calculated at other than a 24 hour pull down, a correction factor must be multiplied to the product load.

#### 24 hours Pull down Time

Note: While product pull down can be calculated, no guarantee should be made regarding final product temperature due to many uncontrollable factors (i.e., type of packaging, position in the box, method of stacking, etc.)

### 5. Safety Factor

When all four of the main sources of heat are calculated, a safety factor of 10% is normally added to the total refrigeration load to allow for minor omissions and inaccuracies (additional safety or reserve may be available from the compressor running time and average loading).

## 6. Hourly Heat Load

The hourly heat load serves as the guide in selecting equipment. It is found by dividing the final BTU/24 hour load by the desired condensing unit run time.

35°F. rooms with no timer 16 hr.

35°F. rooms with timer 18 hr.

Blast coolers/Freezers with positive defrost 18 hr.

Storage Freezers 18-20 hr.

25°F. - 34°F. coolers with hot gas

or electric defrost 20-22 hr.

50°F. rooms and higher with coil temperature above 32°F. 20-22 hr.

### 7. Load Calculation Forms

To simplify the calculation and tabulation of refrigeration loads, there are two forms available:

Bulletin Above32-05 is used for all rooms above 32°F. (0°C.) Bulletin Below32-05 is used for all rooms below 32°F. (0°C.)

All data and tables necessary to fill in the Load Calculation Forms can be found in this manual.

A Word of Caution: The refrigeration load calculation methods presented in this manual are intended for use in selecting refrigeration equipment for rooms used for holding and sometimes pulling product temperature down. For process or unusual applications such as blast freezing or food processing situations, please contact our Application Engineering Department.



# Refrigeration Load Estimate Form (for rooms above 32°F) Bulletin Above32-05

Worldwide Herrigeration						
Estimate for:		Estimate by			Date:	
Example: 35°F Conver	nience Store C	ooler With Glass	Doors			
Basis for Estimate Room Dimensions: Widtl	ft. 28nç	gth8t.	Height	ft.	I	an be found in Manual, H-ENG-2
Volume: (L) <u>28</u> x (	W88	x (H) = 1792 =	Cl	u. ft.		
Ambient Temp 85	_ °F. (Corrected for	sun load) — 🌠 om Tem	ip50	°F. =	°F. T.C	).
$\mathbb{I}$	<del></del>		_		Insulation	
	<del>                                     </del>			Inches	Тур	e
			Ceiling	4	Styrene	
	<del></del>		Walls	4	Styrene	
<del>                                     </del>	<del>                                     </del>		Floor	6	Concrete	
Our desert I a and						
Product Load (a) <u>2000</u>	Ibs/daBeer	to	he reduced from	entering		
temp. of 85	°F. t35	°F.51@m	p. Drop	°F.		
(b) 200	lbs./da <b>l/libk</b>	to	be reduced from	entering		
temp. of <u>40</u>						
ha: II						
Miscellaneous Motors (including all blo	wer motors 2	ШD	60	ınd Temp	(	Table 21)
Lights (assume 1 watt/so	a.ft.) 224	Watts		ind lemp	\	lable 21)
No. of people 0			,			
· ·						
1. Transmission Loads	0 .	70		16120		
Ceiling: (L)2 <u>8</u>	x <b>Ø</b> W)	x	(Table 1)	16128	=	
North Wall: (L)2 <u>8</u> South Wall: (L)2 <u>8</u>				16128 16128	=	
East Wall: (W)3	x8H)	x 712-at Load	(Table 1)	4608	=	
West Wall: (W)3	x8H)	x <b>Me</b> at Load	(Table 1)	4608	=	
Floor: (L)28	x <b>&amp;</b> W)	x1 22 <del>5</del> at Load	(Table 1)	28000	=	
2. <b>Air Change Load</b> Volume: <u>1792</u> c	u. ft3x	Factor <b>1(7866</b> le 4) x	Factor (	(Table 6) 43331	=	
3. Additional Loads						
	HP x 75000	BTU/HP/24 hr.		15000	=	
Electrical Lights224	Watts x 82			18368	=	
People Load: 0			ole 12)	192000	=	
Glass Door Load! 0	Doors x 192	200 BTU/Door/24 hr.		192000	=	
4. Product Load: Sensible	(Product Load Figur	ed @ 24 hr. Pulldown*)				
(a) <u>2000</u> lbs./da (b) <u>200</u> lbs./da	y x <u>0.92</u> Sp	pec. Heat (Table 579 x	°F. Ter	mp Drop 9	2000 =	
					930 =	
*For product pulldown	time other than 24 h	hrs. figure 24 hr. load x	(24/Pulldown Tim	ne)		
E. Duodust Lond. Descineties *						
5. Product Load: Respiration* (a)	lbs. stored_	RTH/lb	s./24 hrs (Tahle 8)	_	_	
(b)					=	
*For consideration of pr						
product load (Line #4)						
Total Pofricoration I and	(1±2±2±4±E) DTI!"	24 hrs				447229
Total Refrigeration Load Add 10% Safety Fact		- <del></del>				44723
	Factor BTU/24 hrs.					491952
Divide by No. of Operat		ain BTUH Cooling Requ	irement			30747
		Equipment Select	tion			
Condensing U	nit	Unit Cooler	uon	System (	Capacity	
_	del No.		el No.	BTU		
-		-				



# Refrigeration Load Estimate Form (for rooms above 32°F) Bulletin Above32-05

Estimate for:	Est	imate by:		Date:	
Example: 35°F Beef Cooler				Face and	
Room Dimensions: Width4 Volume: (L) 16 x (W) Ambient Temp 95 °F. (Corre	ft. 16ength	8ft. Height	ft.	Note: Tables ca Engineering N	an be found in Ianual, H-ENG-2
Ambient Temp 95 °F. (Corre	$\frac{3}{179}$ cted for sun load) — $\frac{179}{189}$	com Temp 60	u. rt. °F. =	°F. T.D	
1				Insulation	
<u>N                                    </u>	+++++	┥	Inches	Тур	e
		Ceiling	4	Styrene	
		Walls	4	Styrene	
<del>                                     </del>	<del>                                      </del>	Floor	6	Concrete	
Product Load	Raef	to be reduced from	ontoring		
(a)1000lbs./da temp. of °F. \( \)	5	_°#.5remp. Drop	°F.		
(b)lbs./da	ı <del>y o</del> f	to be reduced fron	n entering		
temp. of °F.	<del>to</del>	_° <del>F. T</del> emp. Drop	°F.		
Miscellaneous  Motors (including all blower motor)	<u></u> 3)1	НР 6@rou	und Temp	(1	able 21)
Lights (assume 1 watt/sq.ft.) 224 No. of people 0	<u> </u>	_ Watts	·		
1. Transmission Loads					
Ceiling: (1)614(W	)x817eat Lo	ad (Table 1)	19488	=	
North Wall: (1)6	)x&Meat Lo	ad (Table 1)	11136 11136	=	
South Wall: (1)6	Name at Lo	add(lable 1)	9744	=	
West Wall: (W) 8 (H)	x8Fleat Lo	ad (Table 1)	9744	=	
Floor: (Ц)614(W	)1 <u>2</u> Heat Lo	ad(Table 1)	28000	=	
<b>2. Air Change Load</b> Volume 1792 cu.1 ft. x	Factor <b>2(149</b> 0)le 4	) x Factor	(Table 6) 58007	=	
3. Additional Loads					
	x 75000 BTU/HP/24 hr.		7500	=	
Electrical Light 224 Wat		. (= 1.1)	18368	=	
People Load.0Pe <del>op</del> le Glass Door LoadDo	xBTU/24		_	<del></del>	
	7013 X 13200 B107000172				
4. Product Load: Sensible (Product Lo	ad Figured @ 24 hr. Pull	down*)	1155	0	
(a) 1000 lbs./day 9.77	Spec. Heat (Table	97) x°F. Te	mp Drop 1155	_	
(b) lbs./day x *For product pulldown time other	Spec. Heat (lable than 24 hrs. figure 24 h	r. load x (24/Pulldown Tir	mp Drop — ne)	=	
5. Product Load: Respiration*			_		
(a) lbs. store (b) lbs. store				=	
*For consideration of previously loproduct load (Line #4)				=	
Total Refrigeration Load (1+2+3+4- Add 10% Safety Factor Total with Safety/Factor BTU					184673 18467 203140
Divide by No. of Operating Hrs. (10		ng Requirement			12696
	Equipmer	nt Selection			
Condensing Unit Qty. Model No.		Cooler Model No.	System C BTU/		



# Refrigeration Load Estimate Form (for rooms above 32°F) Bulletin Above32-05

Estimate for:	Estimate by:	Date:
Volume: (L) x (W)	ftftftftftft	
Ambient lemp r. (con	r. =	= r. ı.D.
		Insulation
N		nches Type
	Ceiling Walls	
	Floor	
temp. of °F. (b) lbs./d	to be reduced from enter to to be reduced from enter to °F. Temp. Drop to be reduced from enter to °F. Temp. Drop	_°F. ring
Lights (assume 1 watt/sq.ft.)  No. of people		TIID (Table 21)
1. Transmission Loads	AAA Wallach Lood (Table 1)	
	// X Heat Load (Table 1)  H) x Heat Load (Table 1)	=
South Wall: (L) x (H	H) x Heat Load (Table 1)	=
	H) x Heat Load (Table 1) H) x Heat Load (Table 1)	=
Floor: (L) x (V	V) x Heat Load (Table 1)	=
<b>2. Air Change Load</b> Volume: cu. ft. x	Factor (Table 4) x Factor (Table	6) =
3. Additional Loads  Electrical Motors: H  Electrical Lights: Wa  People Load: People  Glass Door Load: D	atts x 82 e xBTU/24 hrs. (Table 12)	= = =
(a) lbs./day x (b) lbs./day x	Load Figured @ 24 hr. Pulldown*)  Spec. Heat (Table 7) x °F. Temp Dr  Spec. Heat (Table 7) x °F. Temp Dr  r than 24 hrs. figure 24 hr. load x (24/Pulldown Time)	op = op =
(b) lbs. store	ed xBTU/lbs./24 hrs. (Table 8) ed xBTU/lbs./24 hrs. (Table 8) oaded product, a multiplier of (5) is normally applied to	= = the daily
Total Refrigeration Load (1+2+3+4 Add 10% Safety Factor Total with Safety/Factor BT		
Divide by No. of Operating Hrs. (1	16) to obtain BTUH Cooling Requirement	
Condensing Unit Qty. Model No.	<b>Equipment Selection</b> Unit Cooler Qty. Model No.	System Capacity BTU/hr.



# Refrigeration Load Estimate Form (for rooms below 32°F) Bulletin Below32-05

Estimate for:	Estimate by:	Date:	
Example: -20°F Ice Cream Hardening Freez	er		
Basis for Estimate Room Dimensions: Width 12 ft. Length Volume: (L) 14 x (W)2 8 x (H) Ambient Temp 85 °F. (Corrected for sun load)	f8 Heightf 1344 =cu. ft. — Ro&n Temp105°F.	t. Engineering N	an be found in Manual, H-ENG-2
Ň		Insulation Typ	e
		4 Foamed In place	
		4 Foamed In place	
	Floor 6	4 Føamed In place	e ure
roduct Load  (a) lbs./day of  to freezing point of°F. (Table-7) =  and then reduced from freezing point to storage Tem  (b)100 gallons of ice critcard from	°F. Initial temp. drop ap. of°F. = (Table 7)		
Miscellaneous  Motors (including all blower motors)0.2  Lights (assume 1 watt/sq.ft.)168  No. of People0	HP <b>G</b> bund Te	mp (1	Table 21)
1. Transmission Loads			
Ceiling: (L)14 x (A) x (A)		12768 = 8512 =	
North Wall: (L)14 x{(H) x № South Wall: (L)14 x8(H) x №	eat Load (Table 1)	8512 = 8512 =	
East Wall: (W) <u>2</u> x8(H) x <b>H</b> 6	at Load (Table 1)	7296 =	
West Wall: (W) 2       x8(H)       x ₹ €         Floor: (L)14       x ₹ €       x ₹ €	eat Load (Table 1) Bat Load (Table 1)	7296 = 9744 =	
	<u> </u>		
2. Air Change Load Volume: 1344 cu. ft2x Factor (\$\frac{1}{4}\)	<b>169</b> e 5) x Factor (Table	6) 56287 =	
3. Additional Loads         Electrical Motors0,2	U/24 hrs. (Table 12)	15000 = 13776 = — =	
4. Product Load: (Table 7) (Product Load Figured @ 24 hr.	Pulldown*)		
(a) lbs./day <del>x _</del> Spec. Heat a lbs./day <del>x _</del> Latent Heat		Intia <del>l Te</del> mp. Drop = = =	
lbs./day_x Spec. Heat (b) gallons of ice crean#25y x	below freezing x°F.	Intial Temp. Drop =	
(b) <u>100</u> gallons of ice crean <b>fida</b> y x *For product pulldown time other than 24 hrs. figure	BTUXgzl.有语的色角的Pull down)* 24 hr. load x (24/Pulldown Time)	102000 =	
Total Refrigeration Load (1+2+3+4+5) BTU/24 hrs. Add 10% Safety Factor Total with Safety/Factor BTU/24 hrs.	,		241191 24119 265310
Divide by No. of Operating Hrs. (18) to obtain BTUH	Cooling Requirement		14739
Equi Condensing Unit Qty. Model No. Qty.	<b>pment Selection</b> Unit Cooler Model No.	System Capacity BTU/hr.	



# Refrigeration Load Estimate Form (for rooms below 32°F) Bulletin Below32-05

Estimate for:	Estimate by:		Date:
Example: -10°F Beef Freezer	,		
•			
Basis for Estimate  Room Dimensions: Width 0 ft	24 Acth 12 Height	Not	e: Tables can be found in Jineering Manual, H-ENG-2
Room Dimensions: Width $0$ ft. Volume: (L) $24$ x ( $\sqrt[3]{9}$ ) $\sqrt[9]{9}$ °F. (Correcte	12x (H) 5760 =	cu. ft.	, <u>,</u>
Ambient Temp 90 °F. (Correcte	d for sun load) — R $50$ m Temp. $\ \ \_$	<u>100                                   </u>	_°F. T.D.
	<del>                                     </del>	Insula	ation
		Inches	Туре
			In place Ure
<del>                                     </del>			In place Ure In place Ure
		iooi j 4 i qameu	iii piace ore
<del>                                      </del>	<del>                                     </del>		
Product Load		2.5	
(a) 3000 Ibs./daljecto freezing point &PF.	etto be rec	duced from entering temp3 <b>b</b> f	°F.
and then reduced from freezing point	to storage Temp. of -10	°F. = (Table 7) 38	Final temp, drop,
(b) gallons of ice	e cr <del>eam</del> @overrur	1	
Missellensons			
Motors (including all blower motors).	5 нр	6Ground Temp.	(Table 21)
Lights (assume 1 watt/sq.ft.) 480	 Watts	-Ground temp.	(lable 21)
No. of People 0			
1. Transmission Loads			
	x <b>A2</b> at Load	(Table 1) 34560	=
North Wall: (L)24 12H)	x 🗚 2at Load	_ (Table 1) 20736	=
South Wall: (L <u>)24</u>	x 月⊉at Load	_ (Table 1) 20736	=
East Wall: (W)! <u>0</u> <b>12</b> H)	x Meat Load	_ (Table 1) 17280	=
West Wall: (W) <u>·0</u>	x 1719at Loadx 1719at Load	_ (Table 1) 17280 (Table 1) 24000	= <u></u>
		_ (1555 )	
2. Air Change Load	F+ 3-46 F)	Ft (T-1-1C) 106620	
Volume: <u>5760</u> cu. <b>5t.2</b> x	Factor planue 5) x	Factor (lable 6) 100029	<u> </u>
3. Additional Loads			
	75000 BTU/HP/24 hr.	37500	=
Electrical Lights 480 Watts		39360	=
People Load: <u>O</u> Peo <del>ple</del> x _ Glass Door Load Doors	BTU/24 nrs. (lable 12)	_	
	7 X 3 12 00 B 1 0 / D 0 0 1 / 2 + 1 11.		
4. Product Load: (Table 7) (Product Load I	Figured @ 24 hr. Pulldown*)	16170	
	Spec. Heat above reezing x Latent Heat Fusion	°F. Intial ¶emb. Drop 300000	=
	Latent Heat Fusion Spec. Heat below ∯eezing x		=
	day xBTUXg2l4Tab0ehir		=
*For product pulldown time other that	n 24 hrs. figure 24 hr. load x (24/Pu	lldown Time)	
Total Refrigeration Load (1+2+3+4+5)	RTI I/24 hrs		679851
Add 10% Safety Factor	B10/241113.		67985
Total with Safety/Factor BTU/24	hrs.		747836
Divide by No. of Operating Hrs. (18) to	o obtain BTUH Cooling Requiremen	t	_ 41546
	Equipment Calcasta		
Condensing Unit	<b>Equipment Selection</b> Unit Cooler	System Capacit	V
Qty. Model No.	Qty. Model No.	BTU/hr.	,
-	-		



# Refrigeration Load Estimate Form (for rooms below 32°F) Bulletin Below32-05

	Estimate for:	Estimate by:	Date:
Insulation			
Colling   Walls   Calling   Walls   Floor   Telephore   Floor   Telephore			
Ceiling   Ceiling   Walls   Floor   Calling   Ca			Insulation
Floor   Floo			Inches Type
Coduct Load   Cable   Cable		<del></del>	
(a)		<u> </u>	
(a)			
(b)gallons of ice cream ®overrun	(a)lbs./day of to freezing point of	Table 7) = °F. Initial temp. drop	
Motors (including all blower motors)	and then reduced from freezing point (b) gallons of ice	to storage Temp. ofoF. = (Table 7) cream @overrun	°F. Final temp. drop.
Ceiling: (L)	Motors (including all blower motors) Lights (assume 1 watt/sq.ft.)		emp (Table 21)
North Wall: (L)			
South Wall: (L)			
West Wall: (W)	South Wall: (L) x (H) Fact Wall: (W) x (H)	x Heat Load (Table 1)	
Air Change Load Volume: cu. ft. x Factor (Table 5) x Factor (Table 6) =	West Wall: $(W)$ x $(H)$	x Heat Load (Table 1)	
Additional Loads  Electrical Motors: HP x 75000 BTU/HP/24 hr Electrical Lights: Watts x 82	Floor: (L) x (W)	x Heat Load (Table 1)	=
Electrical Motors: HP x 75000 BTU/HP/24 hr =		Factor (Table 5) x Factor (Table	e 6) =
Electrical Motors: HP x 75000 BTU/HP/24 hr =	Additional Loads		
People Load:People xBTU/24 hrs. (Table 12)	Electrical Motors: HP x 75	5000 BTU/HP/24 hr.	=
Glass Door Load: Doors x 31200 BTU/Door/24 hr. =			·
(a)lbs./day xSpec. Heat above freezing x°F. Intial Temp. Drop =lbs./day xLatent Heat Fusion =%F. Intial Temp. Drop =%F. Intial Te	Glass Door Load: Doors	x 31200 BTU/Door/24 hr.	
Latent Heat Fusion =			
lbs./day x Spec. Heat below freezing x°F. Intial Temp. Drop =			·
*For product pulldown time other than 24 hrs. figure 24 hr. load x (24/Pulldown Time)  Total Refrigeration Load (1+2+3+4+5) BTU/24 hrs.  Add 10% Safety Factor Total with Safety/Factor BTU/24 hrs.  Divide by No. of Operating Hrs. (18) to obtain BTUH Cooling Requirement  Equipment Selection Condensing Unit Unit Cooler System Capacity	lbs./day x	Spec. Heat below freezing x°F.	
Total Refrigeration Load (1+2+3+4+5) BTU/24 hrs.  Add 10% Safety Factor Total with Safety/Factor BTU/24 hrs.  Divide by No. of Operating Hrs. (18) to obtain BTUH Cooling Requirement  Equipment Selection Condensing Unit Unit Cooler System Capacity			=
Total with Safety/Factor BTU/24 hrs.  Divide by No. of Operating Hrs. (18) to obtain BTUH Cooling Requirement  Equipment Selection  Condensing Unit Unit Cooler System Capacity	3	TU/24 hrs.	
Equipment Selection Condensing Unit Unit Cooler System Capacity		nrs.	<u> </u>
Condensing Unit Unit Cooler System Capacity	Divide by No. of Operating Hrs. (18) to	obtain BTUH Cooling Requirement	
Qty. Model No. BTU/hr.	<b>3</b>	Unit Cooler	
	Qty. Model No.	Qty. Model No.	BTU/hr.

## Appendix - Tables

Table 1 Wall Heat Loads

	Insulation (Incl	nes)			I	Heat L	oad (E	BTU Pe	er 24 F	lours	Per Or	ne Squ	iare Fo	oot of	Outsi	de Sur	face)					
Cork	Glass		Urethane																			
or	Fiber or	Urethane	(Foamed						Tem	oeratu	ire Red	ductio	n in °F									
Mineral	Poly-	(Sprayed)	in	R			((	Outsic	le Air	Tempe	eratur	e Minu	ıs Roo	m Ter	npera	ture)						
Wool	Styrene		Place)																			
k = .30	k = .26	k = .16	k = .12		1	40	45	50	55	60	65	70	75	80	85	90	95	100	105	110	115	120
	1			4	5.10	204	230	255	281	306	332	357	383	408	434	459	485	510	536	561	587	612
	2			8	3.40	136	153	170	187	204	221	238	255	272	289	306	323	340	357	374	391	408
4	3	2		12.6	1.80	72	81	90	99	108	117	126	135	144	153	162	171	180	189	198	207	216
5	4		2	16.4	1.44	58	65	72	79	87	94	101	108	115	122	130	137	144	151	159	166	173
6	5	3		19.6	1.20	48	54	60	66	72	78	84	90	96	102	108	114	120	126	132	138	144
8	6	4	3	25	0.90	36	41	45	50	54	59	63	68	72	77	81	86	90	95	99	104	108
10	8		4	33	0.72	29	32	36	40	43	47	50	54	58	61	65	68	72	76	79	83	86
	10	6		38.7	0.60	24	27	30	33	36	39	42	45	48	51	54	57	60	63	66	69	72
			6	50	0.48	19	22	24	26	29	31	34	36	38	41	43	46	48	51	53	55	58
Single window	v glass	·		. 9	27	1080	1215	1350	1490	1620	1760	1890	2030	2160	2290	2440	2560	2700	2840	2970	3100	3240
Double Windo	w Glass		2.2	11	440	495	550	610	660	715	770	825	880	936	990	1050	1100	1160	1210	1270	1320	
Triple Window	Glass	·	•	3.4	7	280	315	350	390	420	454	490	525	560	595	630	665	700	740	770	810	840
6" Concrete Flo	oor			4.8	5	200	225	250	275	300	325	350	375	400	425	450	475	500	525	550	575	600

Note: Above insulation "K" Factors [Thermal Conductivity, BTU per (hour) (square foot) (°F. per inch of thickness)] and heat gain factors for Cork and Window Glasses are extracted and

reprinted by permission from ASHRAE 1972 HANDBOOK OF FUNDAMENTALS.

= UX = X/R

= K/X = 1/RR = 1/U = X/K

#### **Insulation Values**

"K" Factor - Insulating Value of any material is rated by its thermal conductivity

"U" Factor - Overall coefficient of heat transfer, BTU per hour/per square foot/per degree F. "R" Factor - Thermal resistances

"X" = Inches of Insulation

Table 2

Effective K Factor in Block Thickness of Insulation

Insulation	Insul. K Factor	6″	8″	10"	12″
Air Vermiculite Sawdust Cork Rock Wool Mac. Paper Styrofoam Polyurethane	4.65 .47 .45 .38 .30 .28 .24	6.94 2.73 2.70 2.62 2.52 2.50 2.45 2.36	6.65 2.67 2.65 2.57 2.49 2.46 2.42 2.33	6.50 2.64 2.62 2.55 2.47 2.45 2.40 2.33	6.40 2.62 2.60 2.53 2.45 2.43 2.40 2.32

Note: If blocks have 3 holes, add .75 to all of the values shown. The above data is being shown for reference purpose only - this is a very inefficient method of construction/insulation due to:

- 1. Concrete webs are dominant factor in calculating insulating effect.
- 2. Filling techniques may leave blocks improperly filled.
- 3. No vapor seal present moisture infiltration decreases insulation effect.
- 4. If used for freezers, moisture will freeze inside block and break out the surface of the block.
- 5. Blocks are highly subject to setting cracks- more infiltration.

Table 3

## Allowance for Sun Effect

(Fahrenheit degrees to be added to the normal temperature difference for heat leakage calculations to compensate for sun effect- not to be used for air conditioning design.)

Type of Surface	East Wall	South Wall	West Wall	Flat Roof
Dark Colored Surfaces, Such as: Slate Roofing Tar Roofing Black Paints	8	5	8	20
Light Colored Surface, Such as: White Stone Light Colored Cement White Paint	4	2	4	9
Medium Colored Surface, Such as: Unpainted Wood Brick Red Tile Dark Cement Red, Gray or Green Paint	6	4	6	15

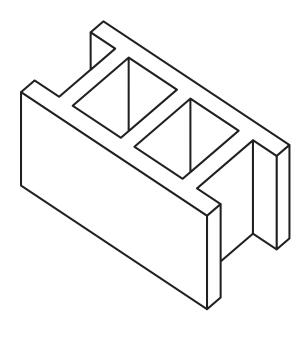


Table 4 Average air changes per 24 hours for storage rooms above 32°F. (0°C.) due to door openings and infiltration.

Volume Cu. Ft.	Air Changes Per 24hrs.	Volume Cu. Ft.	Air Changes Per 24hrs.	Volume Cu. Ft.	Air Changes Per 24hrs.
200	44.0	2,000	12.0	25,000	3.0
250	38.0	3,000	9.5	30,000	2.7
300	34.5	4,000	8.2	40,000	2.3
400	29.5	5,000	7.2	50,000	2.0
500	26.0	6,000	6.5	75,000	1.6
600	23.0	8,000	5.5	100,000	1.4
800	20.0	10,000	4.9	150,000	1.2
1,000	17.5	15,000	3.9	200,000	1.1
1,500	14.0	20,000	3.5	300,000	1.0

Note: For heavy usage multiply the above values by 2.0 For long storage multiply the above values by 0.6

Table 6 Heat removed in cooling air storage room conditions (BTU per Cu. Ft.)

Table 5
Average air changes per 24 hours for storage rooms
below 32°F. (0°C.) due to door openings and infiltration.

Volume Cu. Ft.	Air Changes Per 24hrs.	Volume Cu. Ft.	Air Changes Per 24hrs.	Volume Cu. Ft.	Air Changes Per 24hrs.
200	33.5	2,000	9.3	25,000	2.3
250	29.0	3,000	7.4	30,000	2.1
300	26.2	4,000	6.3	40,000	1.8
400	22.5	5,000	5.6	50,000	1.6
500	20.0	6,000	5.0	75,000	1.3
600	18.0	8,000	4.3	100,000	1.1
800	15.3	10,000	3.8	150,000	1.0
1,000	13.5	15,000	3.0	200,000	0.9
1,500	11.0	20,000	2.6	300,000	0.85

Stor	age						Ter	mperature	of Outside	Air			
Roo	om	40°F. (4.4°C.) 50°F. (10°C.) 85°F. (29.4°C.) 90°F. (32.2°C.) 95°F. (35°C.) 100°F				100°F. (	37.8°C.)						
Ter	np.						Relativ	e Humidity	of Outsid	e Air, %			
°F.	°C.	70	80	70	80	50	60	50	60	50	60	50	60
55	12.8	-	-	-	-	1.12	1.34	1.41	1.66	1.72	2.01	2.06	2.44
50	10.0	-	-	-	-	1.32	1.54	1.62	1.87	1.93	2.22	2.28	2.65
45	7.2	-	-	_	_	1.50	1.73	1.80	2.06	2.12	2.42	2.47	2.85
40	4.4	-	-	-	-	1.69	1.92	2.00	2.26	2.31	2.62	2.67	3.65
35	1.7	-	-	0.36	0.41	1.86	2.09	2.17	2.43	2.49	2.79	2.85	3.24
30	-1.1	0.24	0.29	0.58	0.66	2.00	2.24	2.26	2.53	2.64	2.94	2.95	3.35
25	-3.9	0.41	0.45	0.75	0.83	2.09	2.42	2.44	2.71	2.79	3.16	3.14	3.54
20	-6.7	0.56	0.61	0.91	0.99	2.27	2.61	2.62	2.90	2.97	3.35	3.33	3.73
15	-9.4	0.71	0.75	1.06	1.14	2.45	2.74	2.80	3.07	3.16	3.54	3.51	3.92
10	-12.2	0.85	0.89	1.19	1.27	2.57	2.87	2.93	3.20	3.29	3.66	3.64	4.04
5	-15.0	0.98	1.03	1.34	1.42	2.76	3.07	3.12	3.40	3.48	3.87	3.84	4.27
0	-17.8	1.12	1.17	1.48	1.56	2.92	3.23	3.28	3.56	3.64	4.03	4.01	4.43
-5	-20.6	1.23	1.28	1.59	1.67	3.04	3.36	3.41	3.69	3.78	4.18	4.15	4.57
-10	-23.3	1.35	1.41	1.73	1.81	3.19	3.49	3.56	3.85	3.93	4.33	4.31	4.74
-15	-26.1	1.50	1.53	1.85	1.92	3.29	3.60	3.67	3.96	4.05	4.46	4.42	4.86
-20	-28.9	1.63	1.68	2.01	2.00	3.49	3.72	3.88	4.18	4.27	4.69	4.66	5.10
-25	-31.7	1.77	1.80	2.12	2.21	3.61	3.84	4.00	4.30	4.39	4.80	4.78	5.21
-30	-34.4	1.90	1.95	2.29	2.38	3.86	4.05	4.21	4.51	4.56	5.00	4.90	5.44

Table 3, 4 & 5 extracted and reprinted by permission from ASHRAE 1972 Handbook of Fundamentals. Table 6 extracted and reprinted by permission from ASHRAE 1967 Handbook of Fundamentals.

Table 7 Storage requirements and properties of perishable products

	S	torage Conditior	าร	Highest	Specific Heat	Specific Heat	Latent Heat	Produ Loadi
Commodity (Alphabetical Listing)	Storage Temp. °F.	Relative Humidity %	Approximate Storage Life*	Freezing Point °F.	Above Freezing BTU/lb./F	Below Freezing BTU/lb./F	of Fusion BTU/lb.	Dens Appr Ib./Cu
Apples	30 - 40	90	3 -8 months	29.3	0.87	0.45	121	28
Apricots	31 - 32	90	1 - 2 weeks	30.1	0.88	0.46	122	30
Artichokes (Globe)	31 - 32	95	2 weeks	29.9	0.87	0.45	120	_
Asparagus	32 - 36	95	2 -3 weeks	30.9	0.94	0.48	134	25
Avocados	45 - 55	85 - 90	2 -4 weeks	31.5	0.72	0.40	94	19
Bananas	55 - 65	85 - 90	_	30.6	0.80	0.42	108	_
Beans (Green or Snap)	40 - 45	90 - 95	7 - 10 days	30.7	0.91	0.47	128	14
Lima Book Kon	32 - 40 35 - 40	90	1 week 3 - 8 weeks	31.0 28.0	0.73 0.92	0.40 —	94 129	
Beer, Keg Bottles, Cans	35 - 40 35 - 40	65 or below	3 - 8 weeks 3 - 6 months	28.0	0.92	_	129	_
Beets, Topped	33 - 40	95 - 100	4 - 6 months	30.1	0.92	0.46	126	23
Blackberries	31 - 32	95	3 days	30.5	0.88	0.46	122	19
Blueberries	31 - 32	90 - 95	2 weeks	29.7	0.86	0.45	118	19
Bread, Baked	_	_	1 - 3 months	16 to 20	0.70	0.34	46 - 53	
Dough	35 - 40	85 - 90	3 - 72 hours	_	0.75	_	_	_
Broccoli, Sprouting	32	95	10 - 14 days	29.0	0.92	0.47	130	13
Brussels Sprouts	32	95	3 - 5 weeks	30.5	0.88	0.46	122	_
Cabbage	32	95 - 100	3 - 4 months	30.4	0.94	0.47	132	17
Carrots, Topped, Mature	32	98 - 100	5 - 9 months	29.5	0.90	0.46	126	22
Cauliflower	32	95	2 - 4 weeks	29.0	0.93	0.47	132	16
Celery	32	95	1 - 2 months	31.1	0.95	0.48	135	30
Cherries, Sour	31 - 32	90 - 95	3 - 7 days	29.0	0.87	_	120	18
Sweet	30 - 31	90 - 95	2 - 3 weeks	28.8	0.84	_	_	-
Chocolate (Coating)	50 - 65	40 - 50	2 - 3 months	95 - 85	0.55	0.30	40	_
Cocoa	32 - 40	50 - 70	1 year, plus	— 20.4	— 0.59	— 0.34	<u> </u>	_
Coconut	32 - 45	80 - 85	1 - 2 months	30.4	0.58	0.34	67	_
Coffee (Green) Collards	35 - 37 32	80 - 85 95	2 - 4 months 10 - 14 days	30.6	0.30 0.90	0.24	147 - 21	_
Conards Corn, Sweet (Fresh)	32	95 95	4 - 8 days	30.6	0.90	0.42	 106	16
Corn, Sweet (Fresh) Cranberries	36 - 40	95 90 - 95	2 - 4 months	30.9	0.79	0.42	124	22
Cucumbers	50 - 55	90 - 95	10 - 14 days	31.1	0.90	0.49	137	20
Currants	31 - 32	90 - 95	10 - 14 days	30.2	0.88	0.45	120	
Daily Products	31 32	10 15		55,2	5.55	5.15	.20	
Cheddar Cheese	40	65 - 70	6 months	8.0	0.50	0.31	53	40
Processed Cheese	40	65 - 70	12 months	19.0	0.50	0.31	56	40
Butter	40	75 - 85	1 months	-4 to 31	0.50	0.25	23	
Cream	35 - 40	_	2 - 3 weeks	31.0	0.66 - 0.80	0.36 - 0.42	79 - 107	_
Ice Cream	-20 to -15	_	3 - 12 months	21.0	0.66 - 0.70	0.37 - 0.39	86	25
Milk, Fluid Whole								
Pasteurized, Grade A	32 - 34	_	2 - 4 months	31.0	0.93	0.46	125	
Condensed Sweet	40	_	15 months	5.0	0.42	0.28	40	_
Evaporated	40		24 months	29.5	0.79	0.42	106	_
Dates (Dried)	0 or 32	75 or less	6 - 12 months	3.7	0.36	0.26	29	24
Dewberries	31 - 32	90 - 95	3 days	27.0	0.88	_		
Dried Fruits	32	50 - 60	9 - 12 months	— 20.6	0.31 - 0.41	0.26	20 - 37	45
Eggplant	45 - 50	90 - 95	7 - 10 days	30.6	0.94	0.48	132	
Egg, Shell Shell, Farm Cooler	29 - 31 50 - 55	80 - 85 70 - 75	5 - 6 months	28.0	0.73	0.40	96 06	19
Shell, Farm Cooler Frozen, Whole	50 - 55 0 or below	70 - 75 —	2 - 3 weeks 1 year, plus	28.0 28.0	0.73 0.73	0.40 0.42	96 106	19 41
Endive (Escarole)	32	95	2 - 3 weeks	31.9	0.73	0.42	132	41
Figs, Dried	32 - 40	50 - 60	9 - 12 months	— —	0.39	0.48	34	45
Fresh	31 - 32	85 - 90	7 - 10 says	27.6	0.82	0.43	112	21
Fish, Fresh	30 - 35	90 - 95	5 - 15 days	28.0	0.70 - 0.86	0.38 - 0.45	89 - 112	
Haddock, Cod	30 - 35	90 - 95	15 days	28	0.82	0.43	112	35
Salmon	30 - 35	90 - 95	15 days	28	0.71	0.39	92	33
Smoked	40 - 50	50 - 60	6 - 8 months	_	0.70	0.39	92	_
Shellfish, Fresh	30 - 33	86 - 95	3 - 7 days	28.0	0.83 - 0.90	0.44 - 0.46	113 - 125	_
Tuna	30 - 35	90 - 95	15 days	28.0	0.76	0.41	100	35
Furs and Fabric	34 - 40	45 - 55	several years	_	_	_	_	_
Garlic, Dry	32	65 - 70	6 - 7 months	30.5	0.69	0.40	89	_
Gooseberries	31 - 32	90 - 95	2 - 4 weeks	30.0	0.90	0.46	126	19
Grapefruit	50 - 60	85 - 90	4 - 6 weeks	30.0	0.91	0.46	126	30
Grapes, American Type	31 - 32	85 - 90	2 - 8 weeks	29.7	0.86	0.44	116	29
European Type	30 - 31	90 - 95	3 - 6 months	28.1	0.86	0.44	116	29
Greens, Leafy	32	95	10 - 14 days	30.0	0.91	0.48	136	32
Guavas	45 - 50	90	2 - 3 weeks		0.86	_	_	_
Honey	38 - 50	50 - 60	1 year, plus		0.35	0.26	26	_
Horseradish	30 - 32	95 - 100	10 - 12 months	28.7	0.78	0.42	104	_
Kale	32	95	3 - 4 months	31.1	0.89	0.46	124	_
Kohlrabi	32	95	2 - 4 weeks	30.2	0.92	0.47	128	
Leeks, Green	32	95	1 - 3 months	30.7	0.88	0.46	126	-
Lettura Hand	32 or 50 - 58	85 - 90 05 100	1 - 6 months	29.4	0.91	0.46	127	33
Lettuce Head	32 - 34 85 - 90	95 - 100 6 - 8 weeks	2 - 3 weeks 29.1	31.7 0.89	0.96 0.46	0.48 122	136 32	25
Limes 48 - 50								

<sup>\*</sup> Not based on maintaining nutritional value.

	S	itorage Conditio	ns	Highest	Specific Heat	Specific Heat	Latent Heat	Produc Loadin
	Storage	Relative	Approximate	Freezing	Above	Below	of	Densit
Commodity	Temp.	Humidity	Storage	Point	Freezing	Freezing	Fusion	Approx
(Alphabetical Listing)	°F.	%	Life*	°F.	BTU/lb./ºF	BTU/lb./ºF	BTU/lb.	lb/Cu. F
Maple Sugar	75 - 80	60 - 65	1 year, plus	_	0.24	0.21	7	_
Mangoes	55	85 - 90	2 - 3 weeks	30.3	0.85	0.44	117	_
Meat								
Bacon, Cured (Farm Style)	60 - 65	85	4 - 6 months	_	0.30 - 0.43	0.24 - 0.29	18 - 41	57
Game, Fresh Beef, Fresh	32 32 - 34	80 - 85 88 - 92	1 - 6 weeks 1 - 6 weeks	28 - 29 28 - 29	0.80 0.70 - 0.84	0.42 0.38 - 0.43	115 89 - 110	_
Hams and Shoulders, Fresh	32 - 34	85 - 90	7 - 12 days	28 - 29	0.58 - 0.63	0.34 - 0.36	67 - 77	37
Cured	60 - 65	50 - 60	0 - 3 years		0.52 - 0.56	0.32 - 0.33	57 - 64	
Lamb Fresh	32 - 34	85 - 90	5 - 12 days	28 - 29	0.68 - 0.76	0.38 - 0.51	86 - 100	_
Livers, Frozen	-10 - 0	90 - 95	3 - 4 months	_	_	0.41	100	_
Pork, Fresh	32 - 34	85 - 90	3 - 7 days	28 - 29	0.46 - 0.55	0.30 - 0.33	46 - 63	_
Smoked Sausage	40 - 45	85 - 90	6 months	_	0.68	0.38	86	_
Fresh	32	85 - 90	1 - 2 weeks	26.0	0.89	0.56	93	_
Veal, Fresh	32 - 34	90 - 95	5 - 10 days	28 - 29	0.71 - 0.76	0.39 - 0.41	92 - 100	_
Melons, Cantaloupe	36 - 40	90 - 95	5 - 15 days	29.9	0.93	0.48	132	25
Honeydew and Honey Ball	45 - 50	90 - 95	3 - 4 weeks	30.3	0.94	0.48	132	24
Watermelons Mushrooms	40 - 50 32	80 - 90 90	2 - 3 weeks	31.3 30.4	0.97 0.93	0.48 0.47	132 130	27
Milk	34 - 40	90	3 - 4 days 7 days	30.4	0.93	0.47	130	64
Nectarines	31 - 32	90	2 - 4 weeks	30.4	0.93	0.49	119	- 04
Nuts (dried)	32 - 50	65 - 75	8 - 12 months	_	0.22 - 0.25	0.21 - 0.22	4-8	25
Okra	45 - 50	90 - 95	7 - 10 days	28.7	0.92	0.46	128	
Oleomargarine	35	60 - 70	1 year, plus	_	0.38	0.25	22	_
Olives, Fresh	45 - 50	85 - 90	4 - 6 weeks	29.4	0.80	0.42	108	_
Onions (Dry) and Onion Sets	32	65 - 70	1 - 8 months	30.6	0.90	0.46	124	_
Green	32	95	3 - 4 weeks	30.4	0.91	_	_	22
Oranges	32 - 48	85 - 90	3 -12 weeks	30.6	0.90	0.46	124	34
Orange Juice, Chilled	30 - 35	— 05.00	3 - 6 weeks		0.91	0.47	128	_
Papayas	45 32	85 - 90 95	1 - 3 weeks 1 - 2 months	30.4 30.0	0.82 0.88	0.47 0.45	130 122	_
Parsley Parsnip	32	95 98 - 100	4 - 6 months	30.0	0.88	0.45	112	36
Peaches and Nectarines	31 - 32	90	2 - 4 weeks	30.3	0.90	0.46	124	33
Pears	29 - 31	90 - 95	2 - 7 months	29.2	0.86	0.45	118	47
Peas, Green	32	95	1 - 3 weeks	30.9	0.79	0.42	106	23
Peppers, Sweet	45 - 50	90 - 95	2 - 3 weeks	30.7	0.94	0.47	132	41
Peppers, Chili (Dry)	32 - 50	60 - 70	6 months	_	0.30	0.24	17	_
Persimmons	30	90	3 - 4 months	28.1	0.84	0.43	112	_
Pineapples, Ripe	45	85 - 90	2 - 4 weeks	30.0	0.88	0.45	122	25
Plums, Including Fresh Prunes	31 - 32	90 - 95	2 - 4 weeks	30.5	0.88	0.45	118	22
Pomegranates	32 32 - 40	90	2 - 4 weeks	26.6	0.87	0.48	112	_
Popcorn, Unopened Potatoes, Early Crop	32 - 40 50 - 55	85 90	4 - 6 months 0 - 2 months	— 30.9	0.31 0.85	0.24 0.44	19 116	— 42
Late Crop	38 - 50	90	5 - 8 months	30.9	0.82	0.43	111	42
Poultry, Fresh Chicken	32	85 - 90	1 week	27.0	0.82	0.43	106	38
Fresh Goose	32	85 - 90	1 week	27.0	0.57	0.34	67	_
Fresh Turkey	32	85 - 90	1 week	27.0	0.64	0.37	79	25
Pumpkins	50 - 55	70 - 75	2 - 3 months	30.5	0.92	0.47	130	_
Quinces	31 - 32	90	2 - 3 months	28.4	0.88	0.45	122	_
Radishes- Spring, Prepacked	32	95	3 - 4 weeks	30.7	0.95	0.48	134	_
Raisins (Dried)	40	60 - 70	9 - 12 months	_	0.47	0.32	43	45
Rabbits, Fresh	32 - 34 31 - 32	90 - 95	1 - 5 days	— 20.0	0.74	0.40	98	22
Raspberries, Black Red	31 - 32	90 - 95 90 - 95	2 - 3 days 2 - 3 days	30.0 30.9	0.84 0.87	0.44 0.45	122 121	_
Red Rhubarb	31 - 32	90 - 95	2 - 3 days 2 - 4 weeks	30.9	0.87	0.45	134	_
Rutabagas	32	98 - 100	4 - 6 moths	30.3	0.96	0.47	127	
Salsify	32	98 - 100	2 - 4 months	30.0	0.83	0.44	113	_
Spinach	32	95	10 - 14 days	31.5	0.94	0.48	132	31
Squash, Summer	32 - 50	85 - 95	5 - 14 days	31.1	0.95	0.48	135	_
Winter	50 - 55	70 - 75	4 - 6 months	30.3	0.91	0.48	127	_
Strawberries, Fresh	31 - 32	90 - 95	5 - 7 days	30.6	0.92	0.42	129	40
Sugar, Maple	75 - 80	60 - 65	1 year, plus		0.24	0.21	7	_
Sweet Potatoes	55 - 60	85 - 90	4 - 7 months	29.7	0.75	0.40	97	25
Syrup, Maple	31	60 - 70	1 year, plus	- 20.1	0.48	0.31	51	_
Tangerines	32 - 38	85 - 90 50 - 56	2 - 4 weeks	30.1	0.90	0.46	125	_
Tobacco, Cigarettes	35 - 46 35 - 50	50- 56 60 - 65	6 months 2 months	25.0	_	_		
Cigars Fomatoes, Mature Green	35 - 50 55 - 70	60 - 65 85 - 90	2 months 1 - 3 weeks	25.0 31.0	0.95	0.48	— 134	25
Firm Ripe	45 - 50	85 - 90 85 - 90	4 - 7 days	31.0	0.95	0.48	134	25
Turnips, Roots	32	95	4 - 7 days 4 - 5 months	30.1	0.94	0.47	130	
Vegetables (Mixed)	32 - 40	90 - 95	1 - 4 weeks	30.0	0.90	0.45	130	25
Yams	60	85 - 90	3 - 6 months	28.5	0.79	0.40	105	_
Yeast, Compressed								
Baker's	31 - 32	_	_	_	0.77	0.41	102	_

<sup>\*</sup> Not based on maintaining nutritional value.

Table 8 Heat of Respiration (Approx.)

		BTU / LB. / 24 Hrs.		
		Storage Temperature Degree F.		
Product	32°F.	40°F.	60°F.	°F. Other
		FRUITS		
Apples	0.25 - 0.45	0.55 - 0.80	1.50 - 3.40	
Apricots	0.55 - 0.63	0.70 - 1.00	2.33 - 3.74	
Avocados	_		6.60 - 15.35	
Bananas	_		2.30 - 2.75	@ 68° 4.2 – 4.6
Blackberries	1.70 - 2.52	5.91 - 5.00	7.71 - 15.97	
Blueberries	0.65 - 1.10	1.00 - 1.35	3.75 - 6.50	@ 70° 5.7 - 7.5
Cherries	0.65 - 0.90	1.40 - 1.45	5.50 - 6.60	
Cherries, Sour	0.63 - 1.44	1.41 - 1.45	3.00 - 5.49	
Cranberries	0.30 - 0.35	0.45 - 0.50	_	
Figs, Mission		1.18 - 1.45	2.37 - 3.52	
Gooseberries	0.74 - 0.96	1.33 - 1.48	2.37 - 3.52	
Grapefruit	0.20 - 0.50	0.35 - 0.65	1.10 - 2.00	
Grapes - American	0.30	0.60	1.75	
Grapes - European	0.15 - 0.20	0.35 - 0.65	1.10 - 1.30	
Lemons	0.25 - 0.45	0.30 - 0.95	1.15 - 2.50	
Limes	_	0.45	1.485	
Melons - Cantaloupe	0.55 - 0.63	0.96 - 1.11	3.70 - 4.22	
Melons - Honey Dew	_	0.45 - 0.55	1.20 - 1.65	
Oranges	0.22 - 0.50	0.65 - 0.80	1.85 - 2.60	
Peaches	0.45 - 0.70	0.70 – 1.00	3.65 – 4.65	
Pears	0.35 - 0.45	2.20	4.40 - 6.60	
Plums	0.20 - 0.35	0.45 - 0.75	1.20 - 1.40	
Raspberries	1.95 - 2.75	3.40 - 4.25	9.05 - 11.15	
Strawberries	1.35 - 1.90	1.80 - 3.40	7.80 - 10.15	
Tangerines	1.63	2.93		
A (:     (C    )	2.404.02	VEGETABLES	0.40.45.00	
Artichokes (Globe)	2.48 - 4.93	3.48 - 6.56	8.49 - 15.90	
Asparagus	2.95 - 6.60	5.85 - 11.55	11.00 - 25.75	
Beans, Green or Snap		4.60 - 5.70	16.05 - 22.05	
Beans, Lima	1.15 - 1.60	2.15 - 3.05	11.00 - 13.70	
Beets, Topped	1.35	2.05	3.60	
Broccoli	3.75	5.50 - 8.80	16.90 - 25.00	
Brussels Sprouts	1.65 - 4.15	3.30 - 5.50	6.60 - 13.75	
Cabbage	0.60	0.85	2.05	
Carrots, Topped	1.05	1.75	4.05	
Cauliflower	1.80 - 2.10	2.10 - 2.40	4.70 - 5.40	
Celery Corn, Sweet	0.80	1.20	4.10 19.20	
Cucumber	3.60 - 5.65	5.30 - 6.60	1.65 - 3.65	
Garlic	— 0.33 - 1.19	 0.63 - 1.08	1.18 - 3.00	
Horseradish	0.33 - 1.19	1.19	3.59	
Kohlrabi	1.11	1.78	5.37	
Leeks	1.04 - 1.78	2.15 - 3.19	9.08 - 12.82	
Lettuce, Head	1.15	1.35	3.95	
Lettuce, Leaf	2.25	3.20	7.20	
Mushrooms	3.10	7.80		@ 50° 11.0
Okra	- -	6.05	15.8	@ JO 11.0
Olives	_	- 0.03	2.37 - 4.26	
Onions, Dry	0.35 - 0.55	0.90	1.20	
Onions, Green	1.15 - 2.45	3.00 - 7.50	7.25 - 10.70	
Peas, Green	4.10 - 4.20	6.60 - 8.00	19.65 - 22.25	1
Peppers, Sweet	1.35	2.35	4.25	
Potatoes, Immature	_	1.30	1.45 - 3.40	
Potatoes, Mature	_	0.65 - 0.90	0.75 - 1.30	
Potatoes, Sweet	_	0.85	2.15 - 3.15	
Radishes with Top	1.59 - 1.89	2.11 - 2.30	7.67 - 8.50	
Radishes, Topped	0.59 - 0.63	0.85 - 0.89	3.04 - 3.59	
Rhubarb, Topped	0.89 - 1.44	1.19 - 2.00	3.41 - 4.97	
Spinach	2.10 - 2.45	3.95 - 5.60	18.45 - 19.00	
Squash Yellow	1.30 - 1.41	1.55 - 2.04	8.23 - 9.97	
Tomatoes, Mature Green	_	0.55	3.10	
Tomatoes, Ripe	0.50	0.65	2.80	
Turnips	0.95	1.10	2.65	
Vegetables, Mixed	2.00	4.00		
	2.00	MISCELLANEOUS		
Caviar, Tub			1.91	
Cheese, American	_		2.34	
Camembert	_		2.46	
Limburger	_		2.46	
Roquefort	_			@ 45° 2.0
Swiss	_		2.33	W 73 2.0
244133		0.24 BTU / 24 Hrs. / Sq. Ft. Floor Ar		1

Table 9 Heat Loads of Keg and Bottled Beer

(BTU / 24 HR)

Type and Size Te	mpera	ature F	educt	ion of	Beer c	only. ∘F		
of Container	60	50	40	30	20	15	10	5
Wood								
One Keg	l —	l —	12000	9000	6000	4500	3000	1500
Half Keg	_	l —	5600	4650	3100	2325	1550	775
Quarter Keg	_	l —	3200	2400	1600	1200	800	400
Eighth Keg	_	_	1640	1230	820	615	410	205
Aluminum								
Half Keg	_	_	5200	3900	2600	1950	1300	650
Quarter Keg	_	_	2560	1920	1280	960	640	320
Eighth Keg	_	_	1400	1050	700	525	350	175
Steel								
Half Keg	_	_	4800	3600	2600	1800	1200	600
Quarter Keg	_	_	2400	1800	1200	900	600	300
Bottles								
6 oz.	32	27	22	16	10.8	8.1	5.4	2.7
7 oz.	37	31	25	20	124	9.3	6.2	3.1
8 oz.	42	35	28	21	14.0	10.5	7.0	3.5
9 oz.	47	38	30	23	15.2	11.4	76	3.8
12 oz.	60	50	40	30	20	15	10	5.0
Cases of 24 - 12 oz.					1			
Bottles/Cans	1920	1600	1280	960	640	480	320	160

Table 10 Carcass Weight

Carcass	Average Weight Ibs.	Specific Heat	Entering Carcass Temp. °F.	Final Carcass Temp. °F.
Cattle	550	0.77	106	35
Calves	150	0.76	104	35
Sheep	45	0.76	101	33
Hogs	180	0.54	106	35

Table 11 Heat equivalent of electric motors

		BTU per (HP) (HR)					
		Motor					
	Connected	Losses	Load				
Motor	Load In	Outside	Outside				
HP	Refr Space <sup>1</sup>	Refr Space <sup>2</sup>	Refr Space <sup>3</sup>				
1/8 to 1/2	4,250	2,545	1,700				
1/2 to 3	3,700	2,545	1,150				
3 to 20	2,950	2,545	400				

<sup>&</sup>lt;sup>1</sup> For use when both useful output and motor losses are dissipated within refrigerator space: motors driving fans for forced circulation unit coolers.

Table 12 Heat equivalent of Occupancy

Cooler	Heat Equivalent / Person
Temperature °F.	BTU / 24 Hrs.
50	17,280
40	20,160
30	22,800
20	25,200
10	28,800
0	31,200
-10	33,600

Table 13
General standard for insulation thickness in storage rooms

ı		rage erature	Desirable Insulation Thickness in Inches			
1	°F.	°C.	Styrofoam	Urethane		
1	-50° to -25°	-45° to -32°	8	6		
1	-25° to -0°	-32° to -18°	6	4		
1	0° to 25°	-18º to -4º	4	4		
1	25° to 40°	-4° to 5°	4	3 - 4		
١	40° and up	+5° and up	2	2		

Table 14 Heat gain due to operation of battery operated lift truck

Battery	Heat Gain	Approximate
operated	per hour of	total weight
load capacity	truck operation	of lift truck
lb.	BTU / hr.*	lb.
2,000	14,000	6,000
4,000	21,000	8,000
6,000	23,000	12,000
8,000	26,000	14,000

<sup>\*</sup> Heat gain from lift trucks with internal combustion engines can be approximated by multiplying the engine horsepower by 2,545 by the number of hours of operation (BTU/24 Hrs.)

Table 15
Specific heats of various liquids and solids

	Specific Heat		
Name	BTU/lb./ºF. Temp		
Liquids			
Acetic Acid	0.522	79 - 203	
Alcohol-Ethyl	0.680	32 - 208	
Alcohol-Methyl	0.610	59 - 68	
Calcium Chloride			
Brine (20% by wt.)	0.744	68	
Carbon			
Tetrachloride	0.201	68	
Chloroform	0.234	68	
Gasoline	0.500	32 - 212	
Glycerine	0.575	59 - 120	
Olive Oil	0.471	44	
Toluene	0.404	68	
Turpentine	0.420	68	
Solids			
Aluminum	0.214	_	
Asphalt	0.220	_	
Bakelite	0.350	_	
Brickwork	0.200	_	
Brass	0.090	_	
Bronze	0.104	_	
Concrete	0.156	_	
Glass	0.200	_	
Ice	0.465	-4	
Ice	0.487	32	
Iron (Cast)	0.120	_	
Lead	0.031	_	
Paper	0.320	_	
Porcelain	0.180	_	
Rubber Goods	0.480	_	
Sand	0.191	_	
Steel	0.120	_	
Woods			
Fir0.650	_		
Oak	0.570	_	
Pine	0.670	_	

<sup>&</sup>lt;sup>2</sup> For use when motor losses are dissipated outside refrigerated space and useful work of motor is expended within refrigerated space: pump on a circulating brine or chilled water system, fan motor outside refrigerated space driving fan circulating air within refrigerated space.

<sup>&</sup>lt;sup>3</sup> For use when motor heat losses are dissipated within refrigerated space and useful work expended outside of refrigerated space: motor in refrigerated space driving pump or fan located outside of space.

## Banana Ripening Room

Banana hands or cluster shipped greens in fiberboard cartons, 10" x 16" x 22", holding 42 lb. net (47 lbs. gross weight) with 864 boxes (3,288) lbs, net in a carload lot. Temperature held 56 to 58°F.

Ripening facility consists of 5 or more air tight rooms to permit a completely weekly turn-over (1/2 carload room, measuring 30'x 6'x 22'H outside, holds 432 boxes packed, 24 boxes each on 18 pallets stacked 3 high by 6 long). Ripening process started with ethylene gas and ripening schedules maintained by control of room temperatures.

Heating is provided to bring the load up to temperature before ripening process is initiated. 12 to 20 Kw per carload. (Electric heater sheath temperature not over 600°F. in dead still air).

Evaporators are selected at a T.D. of 15°F., or less, with evaporator temperature controlled at no less than 40°F. Approximately 12.5 cfm at 2/3" to 3/4" static per 41 lb. box of bananas.

Pull down load for 1°F./hr. pull down rate based on maximum heat of respiration of 2.5 BTU/lb. and 0.8 sp. ht. for bananas and 0.4 for fiberboard boxing, plus minimal wall losses etc., 80 to 85 BTU/hr./box of bananas. Holding load approximately 44 BTU/hr./box.

Extracted from ASHRAE 1974 APPLICATION HANDBOOK.

Loading: 5.3 lbs./Cu. Ft. of box, 11.28 lbs. net per pallet

Table 16
Banana Rooms – Refrigeration Requirements

	Number	Evaporator	Approx.	Elect.
Room	Boxes	BTU Per	CFM Air	Heat
Size	Prod.	10° TD	Volume	Input
1/2 Car	432	36000	6000	6Kw
1 Car	864	72000	12000	12Kw
2 Car	1728	144000	24000	24Kw

Table 17
Meat Cutting/Prep Room Load (BTU/HR/SQ FT of floor area)

Floor SO FT	Approx. 65% R.H. Room Temp.		
3Q FT	55°F.	50°F.	Room Loads based on continuous
100	93	105	operation and includes allowance
200	88	99	for average number of personnel,
300	85	95	processing equipment, etc., with
400	81	90	glass panel in one wall and walls
500	78	87	and ceiling insulated with 3" of
600	75	85	styrene with box located in air
700	72	81	conditioned area. Evaporator
800	69	78	should be low outlet velocity type
900	67	75	to avoid drafts and should be
1000	65	73	selected for continuous operation
1200	62	69	and not less than 30°F. evap. temp.

Table 18
Rapid load selection for back bars
(Based on 2" glass fiber or equivalent insulation and 50°F., T.D.)

Back Bar Length in feet	BTU/Hour Load Based on 16 Hour Compressor Operation
6 Feet	1,060
8 Feet	1,416
10 Feet	1,770
12 Feet	2,120
15 Feet	2,650
20 Feet	3,540

Table 19
Refrigeration requirements for hardening ice cream

Overrun	Hardening Load, BTU
Percent	per Gal. Ice Cream
60	532
70	500
80	470
90	447
100	425
110	405
120	386

Percentage overrun =

100 x Wt. per gal. of mix - Wt. per gal. of ice cream
Wt. per gal. of ice cream

Ice cream assumed at 25°F., and 30% frozen, entering hardening room.

To retain a smooth texture in hardened ice cream, it is necessary to freeze the remaining water content rapidly. With forced air circulation, time to harden will be about 10 hours with room maintained at -20. Hardening rooms are usually sized to allow for minimum of 3 times the daily peak production and for a stock of all flavors with the size based on 10 gallons per sq. ft. stacked solid 6 ft. high, including space for isles.

Reprinted by permission from ASHRAE 1974 APPLICATION HANDBOOK

Table 20 Glass Door Loads

Вох	BTU per
Temperature	Door
+35	1060
+30	960
0	1730
-10	1730
-20	1730

<sup>\*</sup> Adjusted for 16-18 hour run time. Multiply number of doors times door load above and add to box load.

Table 21 Summer outside air and ground temperature design conditions

Extracted by permission from Handbook of Air Conditioning, Heating and Ventilation. Second Edition, by Strock and Koral, Industrial Press.

		Design		Design Ground			
		Dry B		Wet Bulb Temp.			
State	City	°F.	°C.	°F.	°C.	°F.	°C.
Alabama	Birmingham Mobile	95 95	35 35	78 80	26 27	70 75	21 24
Alaska	Fairbanks	82	28	64	18	40	4
Arizona	Phoenix	105	41	76	24	80	27
	Tucson Yuma	105 110	41 43	72 78	22 26	80 80	27 27
Arkansas	Little Rock	95	35	78	26	70	21
California	Bakersfield	105	41	70	21	75	24
	Fresno	105	41 29	74 65	23 18	80	27 18
	Los Angeles San Francisco	85 85	29	65 65	18	65 65	18
Colorado	Denver	95	35	64	18	60	16
Connecticut	Hartford New Heaven	93 95	34 35	75 75	24 24	65 65	18 18
Delaware	Wilmington	95	35	78	26	65	18
Dist. of Col.	Washington	95	35	78	26	65	18
Florida	Jacksonville	95	35	78	26	80	27
	Miami	91 95	33 35	79 78	26 26	80 80	27 27
	Tampa	95	33	70	20	80	27
Georgia	Atlanta	95	35	76	24	72	21
	Augusta Savannah	98 95	37 35	76 78	24 26	75 75	24 24
Hawaii	Honolulu	85	29	73	23	80	27
Idaho	Boise	95	35	65	18	60	16
Illinois	Chicago Peoria	95 96	35 36	75 76	24 24	60 60	16 16
Indiana	Fort Wayne Indianapolis	95 95	35 35	75 76	24 24	60 60	16 16
Iowa	Des Moines Sioux City	95 95	35 35	78 78	26 26	60 60	16 16
Kansas	Topeka Wichita	100 100	38 38	78 75	26 24	60 60	16 16
Kentucky	Louisville	95	35	78	26	65	18
Louisiana	New Orleans Shreveport	95 100	35 38	80 78	27 26	75 70	24 21
Maine	Portland	90	32	73	23	60	16
Maryland	Baltimore Cumberland	95 95	35 35	78 75	26 24	65 65	18 18
Mass.	Boston Springfield	92 93	33 34	75 75	24 24	65 65	18 18
Michigan	Detroit Grand Rap. Saginaw	95 95 95	35 35 35	75 75 75	24 24 24	60 60 60	16 16 16
Minnesota	Minneapolis	92	33	77	25	60	16
Mississippi	Vicksburg	95	35	78	26	75	24
Missouri	Kansas City St. Louis	100 95	38 35	76 78	24 26	60 60	16 16
Montana	Helena	95	35	67	19	55	13

State   City   or   or   or   or   or   or   or   o	/entilation. Second Edition, by Strock and Koral, Industrial Press.							
New Alama						I		
Nebraska         Omaha         95         35         78         26         60         16           Newada         Reno         95         35         65         18         65         18           New Hamp.         Concord         90         32         73         23         55         13           New Jersey         Atlantic City Person         95         35         75         24         65         18           New Mexico         Santa Fe         90         32         65         18         65         18           New York         Albany Buffalo         93         34         75         24         66         16         16         18           N. Carolina         Asheville Charlotte Raleigh         93         34         75         24         66         18         18           North Dakota         Bismarck         95         35         78         26         70         21         21         22         11         22         11         26         70         21         21         22         12         12         12         12         12         12         12         12         12         12         12					<del></del>			
Nevada         Reno         95         35         65         18         65         18           New Hamp.         Concord         90         32         73         23         55         13           New Jersey         Atlantic City Newark Trenton         95         35         78         26         65         18           New Mexico         Santa Fe         90         32         65         18         65         18           New York         Albany Buffalo Rew York         93         34         75         24         66         18           N. Carolina         Asheville Charlotte         95         35         78         26         70         21           Charlotte         95         35         78         26         70         21           North Dakota         Bismarck         95         35         78         26         70         21           North Dakota         Bismarck         95         35         78         26         65         18           Ohlo         Cliceland         95         35         75         24         65         18           Oklahoma         Okla. City         101         38			-		°F.	°C.	°F.	°C.
New Hamp.         Concord         90         32         73         23         55         13           New Jersey         Atlantic City Newark Trenton         95         35         75         24         65         18           New Mexico         Santa Fe         90         32         65         18         65         18           New York         Albany Buffalo New York         93         34         75         24         66         18           N. Carolina         Asheville Charlotte         93         34         75         24         66         18           N. Carolina         Asheville Charlotte         95         35         75         24         66         18           North Dakota         Bismarck         95         35         78         26         70         21           North Dakota         Bismarck         95         35         78         26         65         18           Ohio         Cincinnati Cleveland Columbus         95         35         78         26         65         18           Oklahoma         Okla-City         101         38         77         25         65         18           Oregon	Nebraska	Omaha	95	35	78	26	60	16
New Jersey         Atlantic City Newark Trenton         95 and 35 and 75 and 26 and 65 and 75	Nevada	Reno	95	35	65	18	65	18
New Mexico   Santa Fe   90   32   65   18   65   18   18   18   18   18   18   18   1	New Hamp.	Concord	90	32	73	23	55	13
New Mexico         Santa Fe         90         32         65         18         65         18           New York         Albany Buffalo New York         93         34         75         24         60         16           N. Carolina         Asheville Charlotte Raleigh         93         34         75         24         65         18           N. Carolina         Asheville Charlotte Raleigh         95         35         78         26         70         21           North Dakota         Bismarck         95         35         78         26         70         21           North Dakota         Bismarck         95         35         78         26         65         18           Ohio         Clincinnati Cleveland Columbus Toledo         95         35         75         24         65         18           Oklahoma         Okla. City Tulsa         101         38         77         25         65         18           Oregon         Portland         90         32         68         20         70         21           Pennsylvania         Erie Philadelphia Pitsburgh Scranton         95         35         75         24         65         18	New Jersey							
New Mexico         Santa Fe         90         32         65         18         65         18           New York         Albany Buffalo New York         93 34 73 223 65 18         24 65 18         18           N. Carolina         Asheville Charlotte Raleigh         93 34 75 24 65 18         24 65 18           N. Carolina         Asheville Charlotte Raleigh         95 35 78 26 70 21         21           North Dakota         Bismarck         95 35 78 26 70 21         21           Ohio         Cincinal Cleveland Columbus Ps 35 35 75 24 665 18         26 65 18           Cleveland Columbus Ps 35 35 75 24 665 18         24 60 16         16 51 18           Oklahoma         Okla. City Tulsa         101 38 77 25 65 18         18           Oregon         Portland         90 32 68 20 70 21         21           Pennsylvania Philadelphia Philadelphia Philadelphia Philadelphia Philadelphia Ps 35 75 24 65 18         18           S. Carolina Charleston Greenville         95 35 75 24 65 18         24 65 18           S. Carolina Charleston Greenville         95 35 75 24 65 18         18           S. Carolina Sioux Falls         95 35 75 24 65 18         18           South Dakota Sioux Falls         95 35 75 24 75 24 75 24         24           Memphis Nashville         95 35 75 24 70 21		l						
New York         Albany Buffalo New York         33 description         34 description         73 description         24 description         73 description         18 description           N. Carolina         Asheville Charlotte Raleigh         93 description         33 description         75 description         24 description         70 description         21 description           North Dakota         Bismarck         95 description         35 description         78 description         26 description         21 description         22 description		Trenton	95	33	70	20	05	10
Buffalo   93   34   73   23   65   18   18     N. Carolina   Asheville   95   35   78   26   70   21     North Dakota   Bismarck   95   35   78   26   70   21     North Dakota   Cleveland Columbus   95   35   75   24   65   18     Pennsylvania   Eriac   93   34   75   24   65   18     Pennsylvania   Friide   93   34   75   24   65   18     Pennsylvania   Friide   95   35   75   24   65   18     Rhode Island   Providence   93   34   75   24   65   18     S. Carolina   Charleston   95   35   75   24   65   18     S. Carolina   Charleston   95   35   75   24   70   21     South Dakota   Sioux Falls   95   35   75   24   70   21     Texas   Amarillo   Dallas   100   38   78   26   70   21     Texas   Amarillo   100   38   78   26   70   21     Texas   Amarillo   100   38   78   26   70   21     Texas   Amarillo   100   38   78   26   70   21     Utah   Salt Lake City   95   35   78   80   27   75   24     Vermont   Burlington   90   32   73   23   60   16     Vermont   Surlington   95   35   75   24   65   18     Washington   Seattle   Spokane   95   35   75   24   65   18     West Virginia   Charleston   95   35   75   24   65   18     Wisconsin   Green Bay   Milwaukee   95   35   75   24   55   13     Wisconsin   Green Bay   Milwaukee   95   35   75   24   55   13     Wisconsin   Green Bay   Milwaukee   95   35   75   24   55   13     Wisconsin   Green Bay   Milwaukee   95   35   75   24   55   13     Wisconsin   Green Bay   Milwaukee   95	New Mexico	Santa Fe	90	32	65	18	65	18
New York	New York	Albany	93	34	75	24	60	16
N. Carolina			93	34	73	23	65	18
Charlotte Raleigh		New York	95	35	75	24	65	18
Charlotte Raleigh	N Carolina	Asheville	93	34	75	24	70	21
North Dakota   Bismarck   95   35   78   26   70   21	iv. Caronna	I						
North Dakota Bismarck 95 35 73 23 50 10  Ohio Cincinnati Cleveland Columbus 95 35 75 24 65 18 Columbus 95 35 75 24 65 18  Oklahoma Okla. City Tulsa 1011 38 77 25 65 18  Oregon Portland 90 32 68 20 70 21  Pennsylvania Philadelphia PS 35 75 24 65 18  Pittsburgh 95 35 75 24 65 18  Rhode Island Providence 93 34 75 24 65 18  S. Carolina Charleston Greenville 95 35 76 24 65 18  S. Carolina Charleston 95 35 75 24 65 18  South Dakota Sioux Falls 95 35 76 24 75 24  South Dakota Sioux Falls 95 35 76 24 70 21  Memphis Nashville 95 35 78 26 70 21  Texas Charlanooga Knoxville Memphis Nashville 95 35 78 26 70 21  Dallas 100 38 78 26 70 21  Texas Charlanooga Galveston 95 35 76 24 70 21  Texas Charlanooga Galveston 95 35 76 24 70 21  Texas Charlanooga Galveston 95 35 76 24 70 21  Texas Charlanooga Galveston 95 35 76 24 70 21  Texas Charlanooga Galveston 95 35 76 24 70 21  Texas Charlanooga Galveston 95 35 76 24 70 21  Texas Charlanooga 95 35 75 24 70 21  Texas Charlanooga 95 35 76 24 70 21  Texas Charlanooga 95 35 76 24 70 21  Texas Charlanooga 95 35 78 26 70 21  Texas Charlanooga 95 35 80 27 75 24  Utah Salt Lake City 95 35 80 27 75 24  Utah Salt Lake City 95 35 80 27 75 24  Washington Seattle 85 29 65 18 75 24 65 18  West Virginia Charleston 95 35 75 24 65 18  West Virginia Charleston 95 35 75 24 65 18  Wheeling 95 35 75 24 65 18  Wisconsin Green Bay Milwaukee 95 35 75 24 55 13		l						
Ohio         Cincinnati Cleveland Columbus Toledo         95 35 75 24 65 18 8 26 65 18 8 26 65 18 8 24 65 18 8 25 75 24 65 18 8 25 75 24 65 18 8 25 75 24 65 18 8 25 75 24 65 18 8 25 75 24 65 18 8 25 75 24 65 18 8 25 75 24 65 18 8 25 24 25 25 65 18 8 25 24 25 25 65 18 8 25 24 25 25 65 18 8 25 24 25 25 25 25 25 25 25 25 25 25 25 25 25	North Dakota		95	35	73	23	50	10
Cleveland Columbus Toledo         95 95 95 35 75 24 65 18 16 16 16 16 16 16 16 16 16 16 16 16 18 18 18 18 18 18 18 18 18 18 18 18 18	- Tortin Danota	District Co.			,,,			
Columbus Toledo         95 95 35 76 24 65 18           Oklahoma         Okla. City Tulsa         101 101 38 77 25 65 18           Oregon         Portland         90 32 68 20 70 21           Pennsylvania Pittsburgh Scranton         95 35 78 26 70 21 Pittsburgh 95 35 78 26 70 21 Pittsburgh 95 35 78 26 70 21 Pittsburgh 95 35 75 24 65 18           Rhode Island         Providence         93 34 75 24 65 18           S. Carolina         Charleston Greenville         95 35 75 24 65 18           S. Carolina         Charleston Greenville         95 35 75 24 65 18           South Dakota         Sioux Falls         95 35 75 24 75 24 65 18           Fennessee         Chattanooga Knoxville Memphis Nashville         95 35 75 24 70 21           Pexas         Amarillo Dallas El Paso Galveston Houston San Antonio         100 38 78 26 70 21           Vermont         Burlington         95 35 78 26 75 24           Vermont         Burlington         90 32 73 22 20 70 21           Washington         95 35 76 24 70 21           West Virginia         Norfolk Roanoke         95 35 78 26 70 24           Pop 35 35 76 24 70 21         24 70 21           West Virginia         Norfolk Roanoke         95 35 80 27 75 24           Pop 35 35 76 24 70 21         24 70 21           West Virginia         Norfolk Roanoke	Ohio							
Oklahoma         Toledo         95         35         75         24         65         18           Oklahoma         Okla. City Tulsa         101         38         77         25         65         18           Oregon         Portland         90         32         68         20         70         21           Pennsylvania         Erie Philadelphia Pittsburgh Scranton         95         35         78         26         70         21           Rhode Island         Providence         93         34         75         24         65         18           S. Carolina         Charleston Greenville         95         35         75         24         65         18           S. Carolina         Charleston Greenville         95         35         75         24         65         18           South Dakota         Sioux Falls         95         35         75         26         75         24           Fennessee         Chattanooga Knoxville Memphis Nashville         95         35         76         24         70         21           Texas         Amarillo Dallas El Paso Galveston Houston San Antonio         95         35         78         26         70		l						
Oklahoma         Okla. City Tulsa         101 101 101 38 77 25 65 18           Oregon         Portland         90 32 68 20 70 21           Pennsylvania Pittsburgh Scranton         55 35 78 26 70 21 18 26 70 21 18           Rhode Island Providence         93 34 75 24 65 18           S. Carolina Charleston Greenville         95 35 75 24 65 18           S. Carolina Charleston Greenville         95 35 75 24 75 24 65           South Dakota Sioux Falls         95 35 75 24 75 24 75 24           South Dakota Sioux Falls         95 35 75 24 75 24 75 24           South Dakota Sioux Falls         95 35 75 24 70 21 18           Tennessee Chattanooga Knoxville Memphis Nashville         95 35 78 26 70 21 18           Memphis Post 35 78 26 70 21 1         21 70 21 18           Texas         Amarillo Dallas El Paso Galveston Houston San Antonio         100 38 72 22 70 21 75 24 18           Utah         Salt Lake City 95 35 80 27 75 24 75 24 18           Vermont Burlington         90 32 73 23 60 16           Virginia Richmond Roanoke         95 35 78 26 70 21 18 60 16           Washington Seattle Spokane         85 29 65 18 75 24 70 21 18 60 16           West Virginia Charleston Wheeling         95 35 75 24 65 18 60 16           Wisconsin Green Bay Milwaukee         95 35 75 24 65 18 60 16		I						
Oregon         Portland         90         32         68         20         70         21           Pennsylvania         Erie Philadelphia Pittsburgh Scranton         95         35         78         26         70         21           Rhode Island         Providence         93         34         75         24         65         18           Rhode Island         Providence         93         34         75         24         65         18           S. Carolina         Charleston Greenville         95         35         76         24         75         24           South Dakota         Sioux Falls         95         35         76         24         75         24           South Dakota         Sioux Falls         95         35         76         24         75         24           South Dakota         Sioux Falls         95         35         76         24         75         24           South Dakota         Sioux Falls         95         35         76         24         70         21           South Dakota         Sioux Falls         95         35         76         24         70         21           Teannessee		Toledo	95	33	/3	24	05	10
Tulsa         101         38         77         25         65         18           Oregon         Portland         90         32         68         20         70         21           Pennsylvania         Frie Philadelphia Pittsburgh Scranton         93         34         75         24         65         18           Rhode Island         Providence         93         34         75         24         65         18           S. Carolina         Charleston Greenville         95         35         75         24         65         18           S. Carolina         Charleston Greenville         95         35         75         26         75         24           South Dakota         Sioux Falls         95         35         76         24         75         24           South Dakota         Sioux Falls         95         35         76         24         75         24           South Dakota         Sioux Falls         95         35         76         24         70         21           Tennessee         Chattanooga Knoxville Memphis Nashville         95         35         76         24         70         21           Memphis Nashville </td <td>Oklahoma</td> <td>Okla. City</td> <td>101</td> <td>38</td> <td>77</td> <td>25</td> <td>65</td> <td>18</td>	Oklahoma	Okla. City	101	38	77	25	65	18
Pennsylvania         Erie Philadelphia			101	38				18
Philadelphia Pittsburgh Scranton   95   35   78   26   70   21   18   18   18   18   18   18   18	Oregon	Portland	90	32	68	20	70	21
Philadelphia Pittsburgh Scranton   95   35   78   26   70   21   18   18   18   18   18   18   18		F ·		2.4	7.5	24		10
Pittsburgh   95   35   75   24   65   18	Pennsylvania							
Rhode Island         Providence         93         35         75         24         65         18           S. Carolina         Charleston Greenville         95         35         75         26         75         24           South Dakota         Sioux Falls         95         35         75         26         75         24           South Dakota         Sioux Falls         95         35         76         24         70         21           Tennessee         Chattanooga Knoxville Memphis Ps Nashville         95         35         76         24         70         21           Texas         Amarillo Dallas Pso Galveston Houston San Antonio         100         38         72         22         70         21           Utah         Salt Lake City         95         35         80         27         75         24           Utah         Salt Lake City         95         35         80         27         75         24           Utah         Salt Lake City         95         35         80         27         75         24           Wermont         Burlington         90         32         73         23         60         16								
Rhode Island         Providence         93         34         75         24         65         18           S. Carolina         Charleston Greenville         95         35         75         26         75         24           South Dakota         Sioux Falls         95         35         75         24         55         13           Tennessee         Chattanooga Knoxville Memphis Nashville         95         35         76         24         70         21           Memphis Nashville         95         35         78         26         70         21           Texas         Amarillo Dallas El Paso Galveston Houston San Antonio         100         38         72         22         70         21           Utah         Salt Lake City         95         35         80         27         75         24           Vermont         Burlington         90         32         73         23         60         16           Vermont         Burlington         90         32         73         23         60         16           Virginia         Norfolk Richmond Roanoke         95         35         78         26         70         21           Washin								
Greenville         95         35         76         24         75         24           South Dakota         Sioux Falls         95         35         75         24         55         13           Tennessee         Chattanooga Knoxville Memphis Nashville         95         35         76         24         70         21           Memphis Nashville         95         35         78         26         70         21           Texas         Amarillo Dallas El Paso Galveston Houston San Antonio         100         38         78         26         70         21           Utah         Salt Lake City         95         35         80         27         75         24           Utah         Salt Lake City         95         35         80         27         75         24           Vermont         Burlington         90         32         73         23         60         16           Virginia         Norfolk Roanoke         95         35         78         26         70         21           Washington         Seattle Spokane         95         35         78         26         75         24           West Virginia         Charleston Wheeling<	Rhode Island	Providence	93			24		18
Greenville         95         35         76         24         75         24           South Dakota         Sioux Falls         95         35         75         24         55         13           Tennessee         Chattanooga Knoxville Memphis Nashville         95         35         76         24         70         21           Memphis Nashville         95         35         78         26         70         21           Texas         Amarillo Dallas El Paso Galveston Houston San Antonio         100         38         78         26         70         21           Utah         Salt Lake City         95         35         80         27         75         24           Utah         Salt Lake City         95         35         80         27         75         24           Vermont         Burlington         90         32         73         23         60         16           Virginia         Norfolk Roanoke         95         35         78         26         70         21           Washington         Seattle Spokane         95         35         78         26         75         24           West Virginia         Charleston Wheeling<		61 1 .	0.5					
Tennessee Chattanooga Knoxville Memphis P5 35 75 24 70 21 21 Memphis P5 35 78 26 70 21 21 Memphis P5 35 80 27 75 24 Memphis P5 35 78 26 75 24 Memphis P5 35 78 26 70 21 Memphis P5 35 76 24 70 21 Memphis P5 35 76 24 70 21 Memphis P5 35 75 24 65 18 Memphis P5 35 75 24 55 13 Memphis P5 35 Memphis P5 35 75 24 55 13 Memphis P5 35 Memphis P5	S. Carolina	I						
Knoxville	South Dakota	Sioux Falls	95	35	75	24	55	13
Knoxville         95         35         75         24         70         21           Memphis Nashville         95         35         78         26         70         21           Texas         Amarillo Dallas El Paso 100 38         100 38         72         22         70         21           El Paso Galveston Houston San Antonio         95         35         80         27         75         24           Utah         Salt Lake City         95         35         80         27         75         24           Vermont         Burlington         90         32         73         23         60         16           Virginia         Norfolk Richmond Roanoke         95         35         78         26         75         24           Washington         Seattle Spokane         95         35         78         26         75         24           West Virginia         Charleston Wheeling         95         35         75         24         70         21           Wisconsin         Green Bay Milwaukee         95         35         75         24         65         18	Tennessee	Chattanooga	95	35	76	24	70	21
Nashville         95         35         78         26         70         21           Texas         Amarillo Dallas El Paso 100 38 78 26 70 21 El Paso Galveston Houston San Antonio 100 38 69 21 70 21 70 21 70 21 75 24 75 25 25 25 25 25 25 25 25 25 25 25 25 25		Knoxville			75	24	70	
Texas         Amarillo Dallas El Paso Galveston Houston San Antonio         100 38 78 26 70 21 70 75 24 70 75 24 70 75 24 70 21 70 70 21 70 70 21 70 70 21 70 70 21 70 70 70 70 70 70 70 70 70 70 70 70 70		Memphis	95	35	78	26	70	21
Dallas El Paso         100         38         78         26         70         21           El Paso         100         38         69         21         70         21           Galveston         95         35         80         27         75         24           Houston         95         35         80         27         75         24           Utah         Salt Lake City         95         35         65         18         60         16           Vermont         Burlington         90         32         73         23         60         16           Virginia         Norfolk Richmond Roanoke         95         35         78         26         75         24           Washington         Seattle Spokane         85         29         65         18         70         21           West Virginia         Charleston Wheeling         95         35         75         24         65         18           Wisconsin         Green Bay Milwaukee         95         35         75         24         55         13		Nashville	95	35	78	26	70	21
Dallas El Paso         100         38         78         26         70         21           El Paso         100         38         69         21         70         21           Galveston         95         35         80         27         75         24           Houston         95         35         80         27         75         24           Utah         Salt Lake City         95         35         65         18         60         16           Vermont         Burlington         90         32         73         23         60         16           Virginia         Norfolk Richmond Roanoke         95         35         78         26         75         24           Washington         Seattle Spokane         85         29         65         18         70         21           West Virginia         Charleston Wheeling         95         35         75         24         65         18           Wisconsin         Green Bay Milwaukee         95         35         75         24         55         13	T	A = .::!! =	100	20	72	22	70	21
El Paso Galveston Houston San Antonio       100 95 35 80 27 75 24 75 24 24 25 100 27 75 24 24 24 24 24 24 24 24 24 24 24 24 24	iexas	I						
Galveston Houston San Antonio         95 95 35 80 27 75 24 24 24           Utah         Salt Lake City         95 35 65 18 60 16           Vermont         Burlington         90 32 73 23 60 16           Virginia         Norfolk Richmond Roanoke         95 35 78 26 70 21 82           Washington         Seattle Spokane         85 29 65 18 60 16           West Virginia         Charleston Wheeling         95 35 75 24 65 18           Wisconsin         Green Bay Milwaukee         95 35 75 24 55 13           75 24 55 13         75 24 55 13		l						
Houston San Antonio         95 100         35 80 78         27 75 24 24           Utah         Salt Lake City         95 35 65         18 60         16           Vermont         Burlington         90 32 73 23 60         16           Virginia         Norfolk Richmond Roanoke         95 35 78 26 70 21 82 70 21           Washington         Seattle Spokane         85 29 65 18 75 24 70 21           West Virginia         Charleston Wheeling         95 35 75 24 65 18 60           Wisconsin         Green Bay Milwaukee         95 35 75 24 55 13 13								
San Antonio         100         38         78         26         75         24           Utah         Salt Lake City         95         35         65         18         60         16           Vermont         Burlington         90         32         73         23         60         16           Virginia         Norfolk Richmond P5         35         78         26         75         24           Richmond Roanoke         95         35         76         24         70         21           Washington         Seattle Spokane         85         29         65         18         75         24           West Virginia         Charleston Wheeling         95         35         75         24         65         18           Wisconsin         Green Bay Milwaukee         95         35         75         24         55         13					I .			
Vermont         Burlington         90         32         73         23         60         16           Virginia         Norfolk Richmond Roanoke         95         35         78         26         75         24 70         21 21           Washington         Seattle Spokane         85         29         65         18         75         24 16         16           West Virginia         Charleston Wheeling         95         35         75         24         65         18           Wisconsin         Green Bay Milwaukee         95         35         75         24         55         13           13         75         24         55         13								
Virginia         Norfolk Richmond Roanoke         95 95 35 78 26 70 21 21 21           Washington         Seattle Spokane         85 29 65 18 60 16           West Virginia         Charleston Wheeling         95 35 75 24 65 18           Wisconsin         Green Bay Milwaukee         95 35 75 24 55 13           35 75 24 55 13         35 75 24 55 13	Utah	Salt Lake City	95	35	65	18	60	16
Richmond Roanoke         95         35         78         26         70         21           Washington         Seattle Spokane         85         29         65         18         75         24           West Virginia         Charleston Wheeling         95         35         75         24         65         18           Wisconsin         Green Bay Milwaukee         95         35         75         24         65         18           75         24         55         13         13         13         13	Vermont	Burlington	90	32	73	23	60	16
Richmond Roanoke         95         35         78         26         70         21           Washington         Seattle Spokane         85         29         65         18         75         24           West Virginia         Charleston Wheeling         95         35         75         24         65         18           Wisconsin         Green Bay Milwaukee         95         35         75         24         65         18           75         24         55         13         13         13         13	\/iumis-!-	Noufell:	05	25	70	36	7.5	24
West Virginia         Charleston Wheeling         95         35         76         24         70         21           West Virginia         Seattle Spokane         85 93         29 65 18 60         18 60         16           West Virginia         Charleston Wheeling         95 35 75 24 65 18         18           Wisconsin         Green Bay Milwaukee         95 35 75 24 55 13         24 55 13	Virginia	I						
Washington         Seattle Spokane         85 93         29 34         65 65         18 75 60         24 16           West Virginia Wheeling         Charleston Wheeling         95 35 75 24 65 18           Wisconsin         Green Bay Milwaukee         95 35 75 24 55 13           95 35 75 24 55 13		I						
Spokane         93         34         65         18         60         16           West Virginia         Charleston Wheeling         95         35         75         24         65         18           Wisconsin         Green Bay Milwaukee         95         35         75         24         55         13           35         75         24         55         13		HOUHORE	95	- 55	/ 0	Z+	/ 0	1
Wheeling     95     35     75     24     65     18       Wisconsin     Green Bay Milwaukee     95     35     75     24     55     13       24     55     13       24     55     13	Washington	l						
Wheeling     95     35     75     24     65     18       Wisconsin     Green Bay Milwaukee     95     35     75     24     55     13       24     55     13       24     55     13	Most Virginia	Charlester	O.E	25	75	24	65	10
Wisconsin Green Bay Milwaukee 95 35 75 24 55 13 13 13	vvest viigiiiid	I						
Milwaukee 95 35 75 24 55 13					ļ , ,		<u> </u>	<u>`</u> _
Wyoming Cheyenne 95 35 65 18 55 13	Wisconsin							
	Wyoming	Cheyenne	95	35	65	18	55	13

## Refrigeration Equipment Selection

#### General

When the hourly BTU load has been determined, equipment can now be selected based on the information obtained in the initial job survey. Some of the factors affecting equipment selection are:

- 1. Equipment Balance
- 2. Temperature Difference (T.D.)
- 3. Capacity Control/Product Safety
- Type of Operation/Air Flow

## 1. Equipment Balance

The condensing unit is generally selected first to have capacity greater than the calculated cooling or freezing load. The unit cooler(s) must be selected to balance the capacity of the condensing unit.

The capacity of the condensing unit should be selected at a suction temperature (after correction for suction line pressure drop) which will balance with the unit cooler(s) at a desirable T.D. between the refrigerant in the unit cooler and the air in the refrigerated storage room. The condensing unit capacity must also be selected at a condensing temperature corresponding to the condensing medium (ambient air or water) temperature available at the job location.

## 2. Temperature Difference

For Storage Rooms Above 32°F. (0°C.)

The nature of the product determines the desirable relative humidity for the storage room. The desirable relative humidity, in turn, dictates the approximate design T.D. between the air in storage room and the refrigerant in the unit cooler.

For the general purpose cooler involving meats, vegetables, and dairy products, it is common procedure to balance the low side to the condensing unit at a 10°F. to 12°F. T.D.. It has been learned by experience that if this is done, one may expect to maintain in a cooler 80% to 85% relative humidity, which is a good range for general storage.

Load Calculation Example 2 (page 8) involved the cooling and storage of beef. The table shows that the recommended T.D. is approximately 10°F. Since the calculated load per hour based on 16 hr. of condensing unit operation was 12696 BTU/hr., the condensing unit to be selected should have a greater capacity than 12696 BTU/hr. based on a suction temperature of +23°F. (10°F. T.D. plus 2°F. allowance for suction line pressure drop).

The unit cooler to be selected should have a minimum base capacity (BTU/o T.D.) of 12696/10o T.D. or 1270 BTU/o T.D./hr. to be sure that the unit cooler is large enough to balance properly with the condensing unit.

Low relative humidity requirements permit higher T.D. which in turn will allow selection of unit coolers with small base ratings (BTU/hr./° T.D.)

For Storage Rooms Below 32°F. (0°C.) In low temperature rooms the amount of dehydration of unwrapped products is proportional to the T.D. Since the prevention of excess dehydration is important and since low temperature condensing unit capacities drop off sharply as the suction temperature reduced, it is considered good practice to use a maximum T.D. of 10°F.

T.D.'s can be approximated by dividing the unit cooler capacity at a 1°T.D. into the condensing unit capacity at the desired saturated suction temperature (S.S.T.) for example:

Recommended Temperature Differences (T.D.) for Four Classes of Foods (Forced Air Unit Coolers)

Class	T.D.	Approx. RH	Description of Product Classes
1	7° - 9°F.	90%	Results in a minimum amount of moisture evaporation during storage. Includes vegetables, produce, flowers, unpackaged ice and chill rooms.
2	10° - 12°F.	80 - 85%	Includes general storage & convenience store coolers, packaged meats and vegetables, fruits and similar products. Products require slightly lower relative humidity levels than those in Class I.
3	12° - 16°F.	65 - 80%	Includes beer, wine, pharmaceuticals, potatoes and onions, tough skin fruits such as melons & short term packaged products. These products require only moderate relative humidity.
4	17° - 22°F.	50 - 65%	Includes prep and cutting rooms, beer warehouses, candy or film storage and loading docks. These applications need only low relative humidities or are unaffected by humidity.

### 3. Product Safety/Capacity Control

In large boxes, it is recommended that the load be divided among multiple units. A load that requires more than a 10 HP unit should be split to provide the customer with some refrigeration level in the event of mechanical failure. In addition, as refrigeration is selected for the 1% worst occurrence of the year, multiple units provide for some capacity control. In low load situations some units can be turned off and the box maintained adequately with a fraction of the horsepower necessary for the summer operation. Multiple units on staged start up also cut the demand charges assessed by the utility company which cut your customer's electric bill.

## 4. Type of Operation/Air Flow

Two important considerations in the selection and location of the unit cooler are uniform air distribution and air velocities which are compatible with the particular application.

The direction of the air and air throw should be such that there is movement of air where there is a heat gain; this applies to the room walls and ceiling as well as the product. The unit cooler(s) should be arranged to direct its discharge air at any doors or openings, if it all possible. Avoid placing the unit cooler in a position close to a door where it may induce additional infiltration in to the room; this can cause fan icing and a condition known as hoar-frost. Also, avoid placing a unit in the air stream of another unit, because defrosting difficulties can result.

For general storage coolers and holding freezers, there are not criteria for air velocities within the room. The total supply of air is such that approximately 40 to 80 air changes occur each hour. This is an air conditioning term which is calculated as follows:

Air Changes =  $\frac{\text{(total cfm*) x 60}}{\text{internal room volume}}$ 

\* includes all unit coolers and auxiliary fans
This equation disregards the air motion which is induced by the
discharge air from the unit cooler. For simplicity, the gross volume
of the room is used unless the product and equipment occupy
more than 10% of the volume. Specific applications such as
cutting rooms and banana ripening rooms have desired limits. The
table below indicates the minimum and maximum quantities of air
for particular applications.

## Recommended Air Changes/Hour

	nended Numbe ir Changes	r
Type of Application	Minimum	Maximum
Holding freezer	40	80
Packaged Holding center	40	80
Cutting Room	20	30
Meat Chill Room	80	120
Boxed Banana Ripening	120	200
Vegetables and Fruit Storage	30	60
Blast Freezer	150	300
Work Areas	20	30
Unpackaged Meat Storage	30	60

## **Derating Factors**

- A. Ambient
- B. Altitude
- C. Saturated Suction Temperature (S.S.T.)
- D. 50 Cycle Power

In the selection of refrigeration equipment it should be noted that the manufacturer's equipment has ratings based on certain criteria. Care should be taken to determine actual job conditions and the proper derating factors should be applied. These factors may vary by manufacturer but can be used here as rule of thumb approximation.

## A. Ambient

Condensing unit ambient is of concern as most equipment is generally cataloged as 90° to 95°F. ambient.

Decrease condensing unit capacity 6% for each 10°F. increase in operating ambient.

Increase condensing unit capacity 6% for each 10°F. decrease in operating ambient.

### B. Altitude

Most manufacturers rate their equipment at sea level conditions. An increase in altitude results in a decrease in air density. While the fans on direct drive equipment will deliver a constant cubic feet per minute of air regardless of density, the thinness of the air will affect capacity performance. Belt drive equipment can be speeded up to compensate for the decrease in air density.

## Effects of Altitude on Air Cooled Equipment

Altitude	Absolute	Pressure	Standard		Capac	
Feet			Air		Multipl	
Above			Density	Air	Direct Drive	
Sea			At 70°F.	Dens.	Refrig.	Air Cooled
Level	In. Hg.	PSIA	lbs./Cu.Ft.	Ratio	Evap.	Cond. Unit
-1,000	31.02	15.27	.0778	1.04	1.03	1.005
-500	30.47	14.97	.0763	1.02	1.02	1.002
0	29.92	14.70	.0749	1.00	1.00	1.00
500	29.38	14.43	.0735	0.98	0.98	0.995
1,000	28.86	14.28	.0719	0.96	0.96	0.998
2,000	27.82	13.67	.0697	0.93	0.93	0.985
3,000	26.81	13.27	.0671	0.90	0.90	0.98
4,000	25.84	12.70	.0647	0.86	0.875	0.975
5,000	24.89	12.23	.0623	0.83	0.85	0.969
6,000	23.98	11.78	.0600	0.80	0.82	0.960
7,000	23.09	11.34	.0578	0.77	0.79	0.955
8,000	22.22	10.92	.0556	0.74	0.76	0.946
9,000	21.38	10.50	.0535	0.71	0.73	0.939
10,000	20.58	10.11	.0515	0.69	0.71	0.93
12,000	19.03	9.35	.0477	0.64	0.66	0.91
14,000	17.57	8.63	.0439	0.59	0.61	0.88

## C. Suction Temperature

Care should be taken in the selection of unit coolers, especially freezer models. There is no set rating standard adopted by the industry for the ratings criteria. The model number of a low temperature unit cooler can be rated at -30° SST, -20° SST, -10° SST, or even +10° SST. The capacity difference between the -30° SST and the +10° SST can be as much as 15% higher for the lower rated unit cooler. Most manufacturers provide a suction temperature correction factor for their unit coolers and this should be noted in equipment selections.

### D. 50 Cycle Power

Since we live in a "global village," the opportunity to quote refrigeration equipment for export markets is one not to be ignored. Motors that are sized for 60 cycle operation run at 83% (50/60) speed on 50 cycles operation. Compressors produce only 5/6 of their capacity. However, while fans are only running 83% speed, there is also a decrease in static pressure through the condenser or unit cooler coil and performance does not suffer the full 17% penalty. If it has been verified by the manufacturer that their equipment can be run on 50 cycle power then the following derating factors can be applied:

- A. Unit coolers and air-cooled condensers (Capacity x 0.92)
- B. Air-cooled condensing units (capacity x .85)

System capacity (unit cooler and air-cooled condensing unit) can be derated by 0.88

To select refrigeration equipment after the load has been determined, divide the BTUH required by (0.88):

 $\frac{BTUH}{0.88} = \frac{\text{Conversion to select 60 cycle}}{\text{equipment for 50 cycle load}}$ 

This provides for larger equipment necessary to compensate for 50 cycle derating factor.

## **General Guidelines**

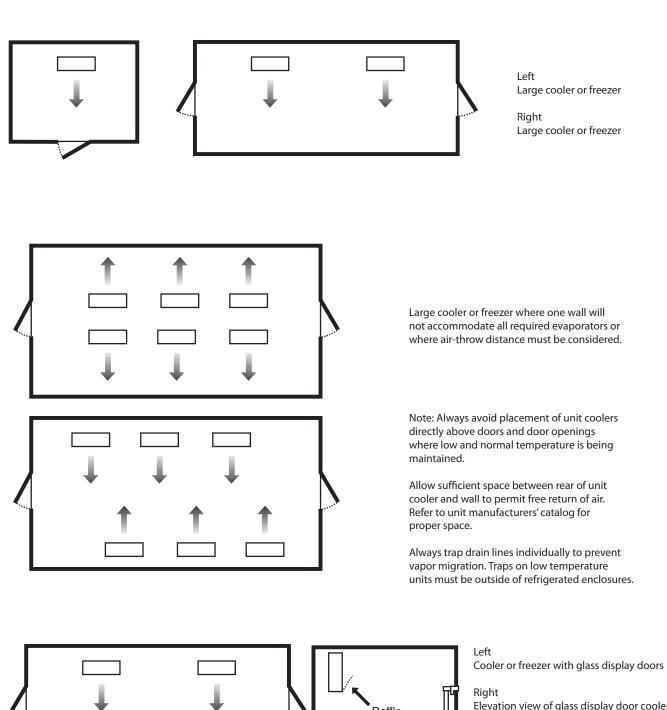
Application	T.D.	Coil	Notes
Convenience Store	10 - 15°F.	Low Silhouette	Multiple units for adequate air coverage Up to 18' long = 1 coil Up to 30' long = 2 coils Up to 40' long = 3 coils Estimating guide: Cooler 100 SF/ton* Freezer 75 SF/ton*
Holding Warehouse	10 - 15°F.	Medium or Heavy Duty	Forklift Operation Average air changes Product load 10 - 15% of total load
			Estimating guide: 200 - 300 SF/ton
Produce Warehouse	7 -10°F.	Low Velocity Medium or Heavy Duty	High seasonal loads Heavy product respiration Additional humidity may be required Estimating guide: 150 - 200 SF/ton
Blast Cooler or Freezer	7 - 10°F.	Heavy Duty	High air velocity, heavy infiltration Fast defrost (4-6 FPI coils) Product spaced to allow air circulation Equipment sized to extract all interior heat Box temp below desired product temperature Multiple units to provide capacity control 1.5 safety factor sometimes applied to handle initial high rate of product heat evolution
Ice Cream Hardening	10°F.	Heavy Duty	10 hour pull down with product 30% frozen and a certain percentage over run (thickness of ice cream)
Controlled Temperature Beer Warehouse	15 - 20°F.	Heavy Duty	Floating box temperature (40-72°F.) contingent on average monthly dew point Auxiliary air circulation may be required due to high T.D. Heavy loading - high infiltration 20 - 30°F. pull down on beer
Candy Warehouse	20 - 25°F.	Heavy Duty	Low relative humidity Auxiliary air circulation and reheat may be required Vapor barrier essential
Prep Room	20°F.	Low Velocity	Heavy motor and personnel load Estimating guide: 150 SF/ton
Floral Box	8°F.	Low Velocity	Light loading conditions Glass Walls Estimating guide 100 SF/ton*

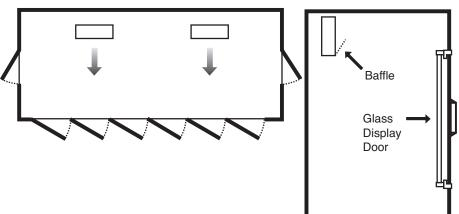
SF = Floor Square Foot ton = 12,000 BTUH

Note: Estimating guide ball park figures only. All attempts should be made to obtain accurate job survey and subsequent refrigeration calculations.

<sup>\*</sup> Glass doors assumed on one long wall only

## Unit Cooler Recommended Coil Replacement





Right
Elevation view of glass display door cooler
or freezer. Be sure Air Discharge blows
above, not directly at doors. Provide
baffle if door extends above blower level.

## Line Sizing

The following Tables 22 through 24A on pages 25 through 30 indicate liquid lines and suction lines for all condensing units for R-22, R-404A, R-134a, and R-507.

When determining the refrigerant line length, be sure to add an allowance for fittings. See Table 26 on page 31. Total equivalent length of refrigerant lines is the sum of the actual linear footage and the allowance for fittings.

Table 22. Recommended Line Sizes for R-134a \*

Table 22.	e 22. Recommended Line Sizes for R-134a *  SUCTION LINE SIZE																	
CVCTEM			. 40	.0 =			SUC	TION TE	MPERATI				l		- 20°F			
SYSTEM CAPACITY		-	+40					Γ	ا°30+					Г	+20°F			
BTU/H	25'	50'	quivalent	100'	150'	200'	25'	50'	ivalent L 75'	100'	150'	200'	25'	50'	ivalent l	Lengths	150'	200'
															-			
1,000	3/8	3/8	3/8	3/8	3/8	1/2	3/8	3/8	3/8	3/8	1/2	1/2	3/8	1/2	1/2	1/2	1/2	5/8
3,000	3/8	1/2	1/2	1/2	5/8	5/8	1/2	1/2	1/2	5/8	5/8	5/8	1/2	5/8	5/8	7/8	7/8	7/8
4,000	1/2	1/2	5/8	5/8	5/8	5/8	1/2	1/2	5/8	5/8	5/8	7/8	5/8	5/8	7/8	7/8	7/8	7/8
6,000	1/2	5/8	5/8	5/8	7/8	7/8	1/2	5/8	5/8	7/8	7/8	7/8	5/8	5/8	7/8	7/8	7/8	7/8
9,000	5/8	5/8	7/8	7/8	7/8	7/8	5/8	7/8	7/8	7/8	7/8	7/8	5/8	7/8	7/8	7/8	7/8	1 1/8
12,000	5/8	7/8	7/8	7/8	7/8	7/8	7/8	7/8	7/8	7/8	1 1/8	1 1/8	7/8	7/8	7/8	1 1/8	1 1/8	1 1/8
15,000	7/8	7/8	7/8	7/8	1 1/8	1 1/8	7/8	7/8	7/8	1 1/8	1 1/8	1 1/8	7/8	7/8	7/8	1 1/8	1 1/8	1 1/8
18,000	7/8	7/8	7/8	7/8	1 1/8	1 1/8	7/8	7/8	1 1/8	1 1/8	1 1/8	1 1/8	7/8	7/8	1 1/8	1 1/8	1 1/8	1 3/8
24,000	7/8	7/8	1 1/8	1 1/8	1 1/8	1 1/8	7/8	1 1/8	1 1/8	1 1/8	1 3/8	1 3/8	7/8	1 1/8	1 1/8	1 1/8	1 3/8	1 3/8
30,000	7/8	1 1/8	1 1/8	1 1/8	1 3/8	1 3/8	7/8	1 1/8	1 1/8	1 3/8	1 3/8	1 3/8	1 1/8	1 1/8	1 1/8	1 3/8	1 3/8	1 3/8
36,000	7/8	1 1/8	1 1/8	1 1/8	1 3/8	1 3/8	1 1/8	1 1/8	1 3/8	1 3/8	1 3/8	1 5/8	1 1/8	1 1/8	1 3/8	1 3/8	1 5/8	1 5/8
42,000	1 1/8	1 1/8	1 1/8	1 3/8	1 3/8	1 3/8	1 1/8	1 1/8	1 3/8	1 3/8	1 5/8	1 5/8	1 1/8	1 3/8	1 3/8	1 3/8	1 5/8	1 5/8
48,000	1 1/8	1 1/8	1 3/8	1 3/8	1 3/8	1 5/8	1 1/8	1 3/8	1 3/8	1 3/8	1 5/8	1 5/8	1 1/8	1 3/8	1 5/8	1 5/8	1 5/8	1 5/8
54,000	1 1/8	1 1/8	1 3/8	1 3/8	1 5/8	1 5/8	1 1/8	1 3/8	1 3/8	1 5/8	1 5/8	1 5/8	1 1/8	1 3/8	1 5/8	1 5/8	1 5/8	2 1/8
60,000	1 1/8	1 3/8	1 3/8	1 3/8	1 5/8	1 5/8	1 1/8	1 3/8	1 3/8	1 5/8	1 5/8	2 1/8	1 3/8	1 3/8	1 5/8	1 5/8	2 1/8	2 1/8
66,000	1 1/8	1 3/8	1 3/8	1 5/8	1 5/8	1 5/8	1 3/8	1 3/8	1 5/8	1 5/8	2 1/8	2 1/8	1 3/8	1 5/8	1 5/8	1 5/8	2 1/8	2 1/8
72,000	1 1/8	1 3/8	1 5/8	1 5/8	1 5/8	2 1/8	1 3/8	1 3/8	1 5/8	1 5/8	2 1/8	2 1/8	1 3/8	1 5/8	2 1/8	2 1/8	2 1/8	2 1/8
78,000	1 1/8	1 3/8	1 5/8	1 5/8	1 5/8	2 1/8	1 3/8	1 5/8	1 5/8	1 5/8	2 1/8	2 1/8	1 3/8	1 5/8	2 1/8	2 1/8	2 1/8	2 1/8
84,000	1 3/8	1 3/8	1 5/8	1 5/8	2 1/8	2 1/8	1 3/8	1 5/8	1 5/8	2 1/8	2 1/8	2 1/8	1 3/8	1 5/8	2 1/8	2 1/8	2 1/8	2 1/8
90,000	1 3/8	1 3/8	1 5/8	1 5/8	2 1/8	2 1/8	1 3/8	1 5/8	1 5/8	2 1/8	2 1/8	2 1/8	1 3/8	1 5/8	2 1/8	2 1/8	2 1/8	2 1/8
120,000	1 3/8	1 5/8	2 1/8	2 1/8	2 1/8	2 1/8	1 5/8	1 5/8	2 1/8	2 1/8	2 1/8	2 5/8	1 5/8	2 1/8	2 1/8	2 1/8	2 5/8	2 5/8
150,000	1 5/8	2 1/8	2 1/8	2 1/8	2 1/8	2 5/8	1 5/8	2 1/8	2 1/8	2 1/8	2 5/8	2 5/8	2 1/8	2 1/8	2 5/8	2 5/8	2 5/8	2 5/8
180,000	1 5/8	2 1/8	2 1/8	2 1/8	2 5/8	2 5/8	1 5/8	2 1/8	2 1/8	2 5/8	2 5/8	2 5/8	2 1/8	2 1/8	2 5/8	2 5/8	2 5/8	3 1/8
210,000	1 5/8	2 1/8	2 1/8	2 1/8	2 5/8	2 5/8	2 1/8	2 1/8	2 5/8	2 5/8	2 5/8	3 1/8	2 1/8	2 1/8	2 5/8	2 5/8	3 1/8	3 1/8
240,000	2 1/8	2 1/8	2 1/8	2 5/8	2 5/8	2 5/8	2 1/8	2 1/8	2 5/8	2 5/8	2 5/8	3 1/8	2 1/8	2 5/8	2 5/8	2 5/8	3 1/8	3 1/8
300,000	2 1/8	2 1/8	2 5/8	2 5/8	2 5/8	3 1/8	2 1/8	2 5/8	2 5/8	2 5/8	3 1/8	3 1/8	2 1/8	2 5/8	3 1/8	3 1/8	3 1/8	3 5/8
360,000	2 1/8	2 5/8	2 5/8	2 5/8	3 1/8	3 1/8	2 1/8	2 5/8	2 5/8	3 1/8	3 1/8	3 5/8	2 5/8	3 1/8	3 5/8	3 5/8	4 1/8	4 1/8
480,000	2 5/8	2 5/8	3 1/8	3 18	3 1/8	3 5/8	2 5/8	3 1/8	3 1/8	3 1/8	3 5/8	3 5/8	3 1/8	3 5/8	3 5/8	4 1/8	5 1/8	5 1/8
600,000	2 5/8	3 1/8	3 1/8	3 1/8	3 5/8	3 5/8	2 5/8	3 1/8	3 1/8	3 5/8	3 5/8	4 1/8	3 1/8	3 5/8	4 1/8	4 1/8	5 1/8	5 1/8

<sup>\*</sup> NOTES:

<sup>1.</sup> Sizes that are highlighted indicate maximum suction line sizes that should be used for risers. Riser size should not exceed horizontal size. Properly placed suction traps must also be used for adequate oil return. All sizes shown are for O.D. Type L copper tubing.

<sup>2.</sup> Suction line sizes selected at pressure drop equivalent to 2°F. Reduce estimate of system capacity accordingly.

<sup>3.</sup> Recommended liquid line size may increase with reverse cycle hot gas systems.

<sup>4.</sup> Consult factory for R-134a operation at winter conditions below 0° ambient.

Heated and insulated receiver required below 0° ambient.

If system load drops below 40% of design, consideration to installing double suction risers should be made.

Table 22A. Recommended Line Sizes for R-134a (continued) \*

lable	22A. F	ecomi	nenuec		izes for		i (COIILII	iueu)							F 617F			
					UCTION L									UID LIN	E SIZE			
		. 10	°-	SUCTIO	ON TEMPE	:KATURE		0°F						iver to			CVCTEN	
	_	+10					_		.1				•	sion Val			SYSTEM	
25'	50'	quivalent		150'	200'	25'	50'	uivalent l		150'	200'	25'	50'	lent Len 75'		150'	200'	CAPACITY BTU/H
			100'					75'	100'						100'			
3/8	1/2	1/2	1/2	1/2	5/8	3/8	1/2	1/2	1/2	1/2	5/8	3/8	3/8	3/8	3/8	3/8	3/8	1,000
1/2	5/8	5/8	7/8	7/8	7/8	1/2	5/8	5/8	7/8	7/8	7/8	3/8	3/8	3/8	3/8	3/8	3/8	3,000
5/8	5/8	7/8	7/8	7/8	7/8	5/8	5/8	7/8	7/8	7/8	7/8	3/8	3/8	3/8	3/8	3/8	3/8	4,000
5/8	7/8	7/8	7/8	1 1/8	1 1/8	5/8	7/8	7/8	7/8	7/8	1 1/8	3/8	3/8	3/8	3/8	3/8	3/8	6,000
7/8	7/8	7/8	1 1/8	1 1/8	1 1/8	7/8	7/8	7/8	1 1/8	1 1/8	1 1/8	3/8	3/8	3/8	3/8	3/8	1/2	9,000
7/8	7/8	1 1/8	1 1/8	1 1/8	1 3/8	7/8	1 1/8	1 1/8	1 1/8	1 1/8	1 3/8	3/8	3/8	3/8	3/8	1/2	1/2	12,000
7/8	1 1/8	1 1/8	1 1/8	1 3/8	1 3/8	7/8	1 1/8	1 1/8	1 1/8	1 3/8	1 3/8	3/8	3/8	3/8	1/2	1/2	1/2	15,000
1 1/8	1 1/8	1 1/8	1 3/8	1 3/8	1 3/8	1 1/8	1 1/8	1 1/8	1 3/8	1 3/8	1 3/8	3/8	3/8	1/2	1/2	1/2	1/2	18,000
1 1/8	1 1/8	1 3/8	1 3/8	1 3/8	1 5/8	1 1/8	1 1/8	1 3/8	1 3/8	1 5/8	1 5/8	3/8	1/2	1/2	1/2	1/2	5/8	24,000
1 1/8	1 3/8	1 3/8	1 3/8	1 5/8	1 5/8	1 1/8	1 3/8	1 3/8	1 5/8	1 5/8	1 5/8	1/2	1/2	1/2	1/2	5/8	5/8	30,000
1 3/8	1 3/8	1 3/8	1 5/8	1 5/8	2 1/8	1 3/8	1 3/8	1 5/8	1 5/8	1 5/8	2 1/8	1/2	1/2	1/2	5/8	5/8	5/8	36,000
1 3/8	1 5/8	1 5/8	2 1/8	2 1/8	2 1/8	1 3/8	1 3/8	1 5/8	1 5/8	2 1/8	2 1/8	1/2	1/2	5/8	5/8	5/8	5/8	42,000
1 3/8	1 5/8	1 5/8	2 1/8	2 1/8	2 1/8	1 3/8	1 5/8	1/58	2 1/8	21/8	2 1/8	1/2	5/8	5/8	5/8	5/8	7/8	48,000
1 3/8	1 5/8	2 1/8	2 1/8	2 1/8	2 1/8	1 3/8	1 5/8	1 5/8	2 1/8	2 18	2 1/8	1/2	5/8	5/8	5/8	7/8	7/8	54,000
1 5/8	1 5/8	2 1/8	2 1/8	2 1/8	2 1/8	1 3/8	2 1/8	2 1/8	2 1/8	2 1/8	2 1/8	5/8	5/8	5/8	5/8	7/8	7/8	60,000
1 5/8	2 1/8	2 1/8	2 1/8	2 1/8	2 5/8	1 5/8	2 1/8	2 1/8	2 1/8	2 1/8	2 1/8	5/8	5/8	5/8	7/8	7/8	7/8	66,000
1 5/8	2 1/8	2 1/8	2 1/8	2 5/8	2 5/8	1 5/8	2 1/8	2 1/8	2 1/8	2 1/8	2 5/8	5/8	5/8	7/8	7/8	7/8	7/8	72,000
1 5/8	2 1/8	2 1/8	2 1/8	2 5/8	2 5/8	1 5/8	2 1/8	2 1/8	2 1/8	2 5/8	2 5/8	5/8	5/8	7/8	7/8	7/8	7/8	78,000
1 5/8	2 1/8	2 1/8	2 1/8	2 5/8	2 5/8	1 5/8	2 1/8	2 1/8	2 1/8	2 5/8	2 5/8	5/8	7/8	7/8	7/8	7/8	7/8	84,000
1 5/8	2 1/8	2 1/8	2 5/8	2 5/8	2 5/8	1 5/8	2 1/8	2 1/8	2 1/8	2 5/8	2 5/8	5/8	7/8	7/8	7/8	7/8	7/8	90,000
2 1/8	2 1/8	2 5/8	2 5/8	2 5/8	3 1/8	2 1/8	2 1/8	2 5/8	2 5/8	2 5/8	3 1/8	7/8	7/8	7/8	7/8	7/8	1 1/8	120,000
2 1/8	2 5/8	2 5/8	2 5/8	3 1/8	3 1/8	2 1/8	2 5/8	2 5/8	2 5/8	3 1/8	3 1/8	7/8	7/8	7/8	7/8	1 1/8	1 1/8	150,000
2 1/8	2 5/8	2 5/8	3 1/8	3 1/8	3 1/8	2 1/8	2 5/8	2 5/8	3 1/8	3 1/8	3 1/8	7/8	7/8	7/8	1 1/8	1 1/8	1 1/8	180,000
2 5/8	2 5/8	3 1/8	3 1/8	3 5/8	3 5/8	2 5/8	2 5/8	2 5/8	3 1/8	3 1/8	3 5/8	7/8	7/8	1 1/8	1 1/8	1 1/8	1 1/8	210,000
2 5/8	2 5/8	3 1/8	3 1/8	3 5/8	3 5/8	2 5/8	2 5/8	3 1/8	3 1/8	3 5/8	3 5/8	7/8	1 1/8	1 1/8	1 1/8	1 1/8	1 3/8	240,000
2 5/8	3 1/8	3 1/8	3 5/8	3 5/8	4 1/8	2 5/8	3 1/8	3 1/8	3 5/8	3 5/8	4 1/8	1 1/8	1 1/8	1 1/8	1 1/8	1 3/8	1 3/8	300,000
2 5/8	3 1/8	3 5/8	3 5/8	4 1/8	4 1/8	2 5/8	3 1/8	3 5/8	3 5/8	4 1/8	4 1/8	1 1/8	1 1/8	1 1/8	1 3/8	1 3/8	1 5/8	360,000
3 1/8	3 5/8	3 5/8	4 1/8	5 1/8	5 1/8	3 1/8	3 5/8	3 5/8	4 1/8	5 1/8	5 1/8	1 1/8	1 1/8	1 3/8	1 3/8	1 5/8	1 5/8	480,000
3 1/8	3 5/8	4 1/8	5 1/8	5 1/8	5 1/8	3 1/8	3 5/8	4 1/8	4 1/8	5 1/8	5 1/8	1 3/8	1 3/8	1 3/8	1 5/8	1 5/8	1 5/8	600,000
* NO																		

<sup>\*</sup> NOTES:

1. Sizes that are highlighted indicate maximum suction line sizes that should be used for risers. Riser size should not exceed horizontal size. Properly placed suction traps must also be used for adequate oil return.

All sizes shown are for O.D. Type L copper tubing.

2. Suction line sizes selected at pressure drop equivalent to 2°F. Reduce estimate of system capacity accordingly.

3. Recommended liquid line size may increase with reverse cycle hot gas systems.

4. Consult factory for R-134a operation at winter conditions below 0° ambient.

Heated and insulated receiver required below 0° ambient.

Heated and insulated receiver required below 0° ambient.

If system load drops below 40% of design, consideration to installing double suction risers should be made.

Table 23. Recommended Line Sizes for R-22 \*

Table 23.	23. Recommended Line Sizes for R-22 *  SUCTION LINE SIZE																				
CVCTEM			. 10	.°⊏				SU		EMPER	ATURE				+10°F				_	٥°F	
SYSTEM CAPACITY		Ear	+40					Eauis	+20°					Equivo		naths			Earri	0°F /alent	
BTU/H	25'	50'	75'	Length	150'	200'	25'	50'	alent Le	100'	150'	200'	25'	Equiva 50'	75'	100'	150'	200'	25'	50'	75'
																			<u> </u>		
1,000	3/8	3/8	3/8	3/8	3/8	3/8	3/8	3/8	3/8	3/8	3/8	3/8	3/8	3/8	3/8	3/8	3/8	1/2	3/8	3/8	3/8
3,000	3/8	3/8	3/8	1/2	1/2	1/2	3/8	1/2	1/2	1/2	5/8	5/8	3/8	1/2	1/2	1/2	5/8	5/8	1/2	1/2	1/2
4,000	3/8	3/8	1/2	1/2	1/2	1/2	3/8	1/2	1/2	1/2	5/8	5/8	1/2	1/2	1/2	5/8	5/8	5/8	1/2	1/2	5/8
6,000	1/2	1/2	1/2	5/8	5/8	5/8	1/2	1/2	5/8	5/8	5/8	5/8	1/2	5/8	5/8	5/8	7/8	7/8	5/8	5/8	5/8
9,000	1/2	5/8	5/8	5/8	7/8	7/8	1/2	5/8	5/8	5/8	7/8	7/8	5/8	5/8	7/8	7/8	7/8	7/8	5/8	7/8	7/8
12,000	5/8	5/8	5/8	7/8	7/8	7/8	5/8	5/8	7/8	7/8	7/8	7/8	5/8	7/8	7/8	7/8	7/8	7/8	5/8	7/8	7/8
15,000	5/8	5/8	7/8	7/8	7/8	7/8	5/8	7/8	7/8	7/8	7/8	7/8	7/8	7/8	7/8	7/8	1 1/8	1 1/8	7/8	7/8	7/8
18,000	5/8	7/8	7/8	7/8	7/8	1 1/8	5/8	7/8	7/8	7/8	7/8	1 1/8	7/8	7/8	7/8	7/8	1 1/8	1 1/8	7/8	7/8	1 1/8
24,000	5/8	7/8	7/8	7/8	1 1/8	1 1/8	7/8	7/8	7/8	7/8	1 1/8	1 1/8	7/8	7/8	1 1/8	1 1/8	1 1/8	1 1/8	7/8	1 1/8	1 1/8
30,000	7/8	7/8	7/8	1 1/8	1 1/8	1 1/8	7/8	7/8	7/8	1 1/8	1 1/8	1 1/8	7/8	1 1/8	1 1/8	1 1/8	1 1/8	1 3/8	7/8	1 1/8	1 1/8
36,000	7/8	1 1/8	1 1/8	1 1/8	1 1/8	1 3/8	7/8	1 1/8	1 1/8	1 1/8	1 1/8	1 3/8	7/8	1 1/8	1 1/8	1 1/8	1 3/8	1 3/8	1 1/8	1 1/8	1 1/8
42,000	7/8	1 1/8	1 1/8	1 1/8	1 1/8	1 3/8	7/8	1 1/8	1 1/8	1 1/8	1 3/8	1 3/8	1 1/8	1 1/8	1 1/8	1 3/8	1 3/8	1 3/8	1 1/8	1 1/8	1 3/8
48,000	7/8	1 1/8	1 1/8	1 1/8	1 1/8	1 3/8	7/8	1 1/8	1 1/8	1 1/8	1 3/8	1 3/8	1 1/8	1 1/8	1 3/8	1 3/8	1 3/8	1 5/8	1 1/8	1 3/8	1 3/8
54,000	7/8	1 1/8	1 1/8	1 1/8	1 3/8	1 3/8	1 1/8	1 1/8	1 1/8	1 3/8	1 3/8	1 3/8	1 1/8	1 3/8	1 3/8	1 3/8	1 5/8	1 5/8	1 1/8	1 3/8	1 3/8
60,000	7/8	1 1/8	1 1/8	1 1/8	1 3/8	1 3/8	1 1/8	1 1/8	1 1/8	1 3/8	1 3/8	1 5/8	1 1/8	1 3/8	1 3/8	1 3/8	1 5/8	1 5/8	1 1/8	1 3/8	1 3/8
66,000	7/8	1 1/8	1 1/8	1 3/8	1 3/8	1 3/8	1 1/8	1 1/8	1 3/8	1 3/8	1 3/8	1 5/8	1 1/8	1 3/8	1 3/8	1 3/8	1 5/8	1 5/8	1 1/8	1 3/8	1 5/8
72,000	1 1/8	1 1/8	1 1/8	1 3/8	1 3/8	1 3/8	1 1/8	1 3/8	1 3/8	1 3/8	1 5/8	1 5/8	1 1/8	1 3/8	1 3/8	1 5/8	1 5/8	1 5/8	1 3/8	1 3/8	1 5/8
78,000	1 1/8	1 1/8	1 3/8	1 3/8	1 3/8	1 5/8	1 1/8	1 3/8	1 3/8	1 3/8	1 5/8	1 5/8	1 1/8	1 3/8	1 5/8	1 5/8	1 5/8	2 1/8	1 3/8	1 3/8	1 5/8
84,000	1 1/8	1 1/8	1 3/8	1 3/8	1 3/8	1 5/8	1 1/8	1 3/8	1 3/8	1 3/8	1 5/8	1 5/8	1 3/8	1 3/8	1 5/8	1 5/8	1 5/8	2 1/8	1 3/8	1 5/8	1 5/8
90,000	1 1/8	1 3/8	1 3/8	1 3/8	1 5/8	1 5/8	1 1/8	1 3/8	1 3/8	1 5/8	1 5/8	2 1/8	1 3/8	1 3/8	1 5/8	1 5/8	2 1/8	2 1/8	1 3/8	1 5/8	1 5/8
120,000	1 1/8	1 3/8	1 3/8	1 5/8	1 5/8	2 1/8	1 3/8	1 3/8	1 5/8	1 5/8	2 1/8	2 1/8	1 3/8	1 5/8	1 5/8	2 1/8	2 1/8	2 1/8	1 5/81	5/8 2	1/8
150,000	1 3/8	1 3/8	1 5/8	1 5/8	2 1/8	2 1/8	1 3/8	1 5/8	1 5/8	2 1/8	2 1/8	2 1/8	1 5/8	1 5/8	1 5/8	2 1/8	2 1/8	2 5/8	1 5/8	2 1/8	2 1/8
180,000	1 3/8	1 5/8	1 5/8	2 1/8	2 1/8	2 1/8	1 3/8	1 5/8	2 1/8	2 1/8	2 1/8	2 1/8	1 5/8	2 1/8	2 1/8	2 1/8	2 5/8	2 5/8	1 5/8	2 1/8	2 1/8
210,000	1 3/8	1 5/8	1 5/8	2 1/8	2 1/8	2 1/8	1 5/8	2 1/8	2 1/8	2 1/8	2 1/8	2 5/8	1 5/8	2 1/8	2 1/8	2 1/8	2 5/8	2 5/8	2 1/8	2 1/8	2 1/8
240,000	1 5/8	1 5/8	2 1/8	2 1/8	2 1/8	2 5/8	1 5/8	2 1/8	2 1/8	2 1/8	2 5/8	2 5/8	2 1/8	2 1/8	2 1/8	2 5/8	2 5/8	2 5/8	2 1/8	2 1/8	2 5/8
300,000	1 5/8	2 1/8		2 1/8	2 5/8	2 5/8	2 1/8	2 1/8	2 1/8	2 5/8	2 5/8	2 5/8	2 1/8	2 1/8	2 5/8	2 5/8	2 5/8	3 1/8	2 1/8	2 5/8	2 5/8
360,000	2 1/8		2 1/8	2 5/8	2 5/8	2 5/8	2 1/8	2 1/8		2 5/8	2 5/8	3 1/8	2 1/8		2 5/8	2 5/8	3 1/8		2 1/8	2 5/8	2 5/8
480,000		2 1/8		2 5/8		3 1/8	2 1/8	2 5/8		2 5/8	3 1/8	3 1/8	2 1/8		2 5/8	3 1/8	3 1/8		2 5/8		
600,000	2 1/8			2 5/8		3 1/8	1	2 5/8		3 1/8	3 1/8	3 5/8	2 5/8				3 5/8		2 5/8		
							1			1	, 3	, 5			1	1	, -		1	, 0	1

<sup>\*</sup> NOTES:

1. Sizes that are highlighted indicate maximum suction line sizes that should be used for risers. Riser size should not exceed horizontal size. Properly placed suction traps must also be used for adequate oil return.

All sizes shown are for O.D. Type L copper tubing.

2. Suction line sizes selected at pressure drop equivalent to 2°F. Reduce estimate of system capacity accordingly.

3. Recommended liquid line size may increase with reverse cycle hot gas systems.

4. If system load drops below 40% of design, consideration to installing double suction risers should be made.

Table 23A. Recommended Line Sizes for R-22 (continued) \*

	. 23711	ricco	mine	naca	Line 5	SUCT	ION LIN		Паса							LIO	JID LIN	NE SIZ	 E		
					S	UCTION											ceiver				
	0°F				-10	)°F					-20	°F			1	Expa	ansion	Valve			SYSTEM
	Lengths	5		Eq	quivalent	t Length	S			Equ	uivalent	Length	ıs			Equi	ivalent	Lengt	ths	C	APACITY
100'	150'	200'	25'	50'	75'	100'	150'	200'	25'	50'	75'	100'	150'	200'	25'	50'	75'	100'	150'	200'	BTU/H
3/8	1/2	1/2	3/8	3/8	3/8	3/8	1/2	1/2	3/8	3/8	3/8	1/2	1/2	1/2	3/8	3/8	3/8	3/8	3/8	3/8	1,000
5/8	5/8	5/8	1/2	1/2	1/2	5/8	5/8	5/8	1/2	1/2	5/8	5/8	5/8	7/8	3/8	3/8	3/8	3/8	3/8	3/8	3,000
5/8	5/8	7/8	1/2	1/2	5/8	5/8	5/8	7/8	1/2	5/8	5/8	5/8	7/8	7/8	3/8	3/8	3/8	3/8	3/8	3/8	4,000
5/8	7/8	7/8	1/2	5/8	5/8	7/8	7/8	7/8	5/8	5/8	7/8	7/8	7/8	7/8	3/8	3/8	3/8	3/8	3/8	3/8	6,000
7/8	7/8	7/8	5/8	7/8	7/8	7/8	7/8	7/8	5/8	7/8	7/8	7/8	1 1/8	1 1/8	3/8	3/8	3/8	3/8	3/8	3/8	9,000
7/8	7/8	1 1/8	7/8	7/8	7/8	7/8	1 18	1 1/8	7/8	7/8	7/8	1 1/8	1 1/8	1 1/8	3/8	3/8	3/8	3/8	3/8	3/8	12,000
7/8	1 1/8	1 1/8	7/8	7/8	7/8	1 1/8	1 1/8	1 1/8	7/8	7/8	1 1/8	1 1/8	1 1/8	1 1/8	3/8	3/8	3/8	3/8	3/8	1/2	15,000
1 1/8	1 1/8	1 1/8	7/8	7/8	1 1/8	1 1/8	1 1/8	1 1/8	7/8	1 1/8	1 1/8	1 1/8	1 1/8	1 3/8	3/8	3/8	3/8	3/8	1/2	1/2	18,000
1 1/8	1 1/8	1 3/8	7/8	1 1/8	1 1/8	1 1/8	1 3/8	1 3/8	7/8	1 1/8	1 1/8	1 3/8	1 3/8	1 3/8	3/8	3/8	1/2	1/2	1/2	1/2	24,000
1 1/8	1 3/8	1 3/8	7/8	1 1/8	1 1/8	1 3/8	1 3/8	1 3/8	1 1/8	1 1/8	1 3/8	1 3/8	1 3/8	1 5/8	3/8	3/8	1/2	1/2	1/2	1/2	30,000
1 3/8	1 3/8	1 3/8	1 1/8	1 1/8	1 3/8	1 3/8	1 3/8	1 5/8	1 1/8	1 3/8	1 3/8	1 3/8	1 5/8	1 5/8	3/8	1/2	1/2	1/2	1/2	1/2	36,000
1 3/8	1 3/8	1 5/8	1 1/8	1 1/8	1 3/8	1 3/8	1 5/8	1 5/8	1 1/8	1 3/8	1 3/8	1 5/8	1 5/8	1 5/8	3/8	1/2	1/2	1/2	1/2	5/8	42,000
1 3/8	1 5/8	1 5/8	1 1/8	1 3/8	1 3/8	1 3/8	1 5/8	1 5/8	1 1/8	1 3/8	1 3/8	1 5/8	1 5/8	2 1/8	1/2	1/2	1/2	1/2	1/2	5/8	48,000
1 3/8	1 5/8	1 5/8	1 1/8	1 3/8	1 3/8	1 5/8	1 5/8	1 5/8	1 3/8	1 3/8	1 5/8	1 5/8	2 1/8	2 1/8	1/2	1/2	1/2	1/2	5/8	5/8	54,000
1 5/8	1 5/8	2 1/8	1 1/8	1 3/8	1 3/8	1 5/8	1 5/8	2 1/8	1 3/8	1 3/8	1 5/8	1 5/8	2 1/8	2 1/8	1/2	1/2	1/2	5/8	5/8	5/8	60,000
1 5/8	1 5/8	2 1/8	1 3/8	1 3/8	1 5/8	1 5/8	1 5/8	2 1/8	1 3/8	1 5/8	1 5/8	1 5/8	2 1/8	2 1/8	1/2	1/2	5/8	5/8	5/8	5/8	66,000
1 5/8	2 1/8	2 1/8	1 3/8	1 3/8	1 5/8	1 5/8	2 1/8	2 1/8	1 3/8	1 5/8	1 5/8	2 1/8	2 1/8	2 1/8	1/2	1/2	5/8	5/8	5/8	5/8	72,000
1 5/8	2 1/8	2 1/8	1 3/8	1 5/8	1 5/8	1 5/8	2 1/8	2 1/8	1 3/8	1 5/8	1 5/8	2 1/8	2 1/8	2 1/8	1/2	1/2	5/8	5/8	5/8	7/8	78,000
1 5/8	2 1/8	2 1/8	1 3/8	1 5/8	1 5/8	2 1/8	2 1/8	2 1/8	1 3/8	1 5/8	2 1/8	2 1/8	2 1/8	2 1/8	1/2	5/8	5/8	5/8	5/8	7/8	84,000
2 1/8	2 1/8	2 1/8	1 3/8	1 5/8	1 5/8	2 1/8	2 1/8	2 1/8	1 3/8	1 5/8	2 1/8	2 1/8	2 1/8	2 1/8	1/2	5/8	5/8	5/8	7/8	7/8	90,000
2 1/8	2 1/8	2 1/8	1 5/8	1 5/8	2 1/8	2 1/8	2 1/8	2 5/8	1 5/8	2 1/8	2 1/8	2 1/8	2 5/8	2 5/8	5/8	5/8	5/8	7/8	7/8	7/8	120,000
2 1/8	2 5/8	2 5/8	1 5/8	2 1/8	2 1/8	2 1/8	2 5/8	2 5/8	2 1/8	2 1/8	2 1/8	2 5/8	2 5/8	2 5/8	5/8	7/8	7/8	7/8	7/8	7/8	150,000
2 1/8	2 5/8	2 5/8	1 5/8	2 1/8	2 1/8	2 5/8	2 5/8	2 5/8	2 1/8	2 1/8	2 5/8	2 5/8	2 5/8	3 1/8	5/8	7/8	7/8	7/8	7/8	1 1/8	180,000
2 5/8	2 5/8	2 5/8	2 1/8	2 1/8	2 5/8	2 5/8	2 5/8	2 5/8	2 1/8	2 5/8	2 5/8	2 5/8	3 1/8	3 1/8	7/8	7/8	7/8	7/8	7/8	1 1/8	210,000
2 5/8	2 5/8	3 1/8	2 1/8	2 1/8	2 5/8	2 5/8	2 5/8	3 1/8	2 1/8	2 5/8	2 5/8	2 5/8	3 1/8	3 1/8	7/8	7/8	7/8	7/8	1 1/8	1 1/8	240,000
2 5/8	3 1/8	3 1/8	2 1/8	2 5/8	2 5/8	2 5/8	3 1/8	3 1/8	2 1/8	2 5/8	3 1/8	3 1/8	3 1/8	3 5/8	7/8	7/8	1 1/8	1 1/8	1 1/8	1 1/8	300,000
3 1/8	3 1/8	3 1/8	2 1/8	2 5/8	2 5/8	3 1/8	3 1/8	3 5/8	2 5/8	2 5/8	3 1/8	3 1/8	3 5/8	3 5/8	7/8	7/8	1 18	1 1/8	1 1/8	1 1/8	360,000
3 1/8	3 5/8	3 5/8	2 5/8	3 1/8	3 1/8	3 1/8	3 5/8	3 5/8	2 5/8	3 1/8	3 5/8	3 5/8	3 5/8	4 1/8	1 1/8	1 1/8	1 1/8	1 1/8	1 3/8	1 3/8	480,000
3 5/8	3 5/8	4 1/8	2 5/8	3 1/8	3 1/8	3 5/8	3 5/8	4 1/8	3 1/8	3 1/8	3 5/8	3 5/8	4 1/8	4 1/8	1 1/8	1 1/8	1 1/8	1 3/8	1 3/8	1 3/8	600,000

<sup>\*</sup> NOTES:

1. Sizes that are highlighted indicate maximum suction line sizes that should be used for risers. Riser size should not exceed horizontal size. Properly placed suction traps must also be used for adequate oil return.

All sizes shown are for O.D. Type L copper tubing.

2. Suction line sizes selected at pressure drop equivalent to 2°F. Reduce estimate of system capacity accordingly.

3. Recommended liquid line size may increase with reverse cycle hot gas systems.

4. If system load drops below 40% of design, consideration to installing double suction risers should be made.

Table 24 Pecommonded Line Sizes for P 404A and P 507 \*

Table 24.	I. Recommended Line Sizes for R-404A and R-507 *																				
									S	UCTION	LINE SIZ	ΖE									
										CTION TE	MPERAT	URE							I		
SYSTEM		_	+20					_	+10						-10°F				_	-20°F	
CAPACITY BTU/H	25'	50'	ııvalent 75'	Length 100'	ns 150'	200'	25'	50'	ııvalen 75'	t Length 100'	s 150'	200'	25'	Equiva 50'	ent Ler 75'	ngths 100'	150'	200'	25'	quivale 50'	nt 75'
1,000	3/8	3/8	3/8	3/8	3/8	3/8	3/8	3/8	3/8	3/8	3/8	1/2	3/8	3/8	3/8	1/2	1/2	1/2	3/8	3/8	1/2
3,000	3/8	3/8	1/2	1/2	1/2	5/8	3/8	1/2	1/2	1/2	5/8	5/8	1/2	1/2	5/8	5/8	5/8	7/8	1/2	1/2	5/8
4,000	3/8	1/2	1/2	1/2	5/8	5/8	1/2	1/2	1/2	5/8	5/8	7/8	1/2	5/8	5/8	5/8	7/8	7/8	1/2	5/8	5/8
6,000	1/2	1/2	5/8	5/8	7/8	7/8	1/2	1/2	5/8	5/8	7/8	7/8	1/2	5/8	5/8	7/8	7/8	7/8	5/8	5/8	7/8
9,000	5/8	5/8	7/8	7/8	7/8	7/8	5/8	5/8	7/8	7/8	7/8	7/8	5/8	7/8	7/8	7/8	7/8	1 1/8	5/8	7/8	7/8
12,000	5/8	7/8	7/8	7/8	7/8	7/8	5/8	7/8	7/8	7/8	7/8	1 1/8	7/8	7/8	7/8	7/8	1 1/8	1 1/8	7/8	7/8	7/8
15,000	5/8	7/8	7/8	7/8	7/8	1 1/8	7/8	7/8	7/8	7/8	1 1/8	1 1/8	7/8	7/8	7/8	1 1/8	1 1/8	1 1/8	7/8	7/8	1 1/8
18,000	7/8	7/8	7/8	7/8	1 1/8	1 1/8	7/8	7/8	7/8	1 1/8	1 1/8	1 1/8	7/8	7/8	1 1/8	1 1/8	1 1/8	1 3/8	7/8	1 1/8	1 1/8
24,000	7/8	7/8	7/8	1 1/8	1 1/8	1 1/8	7/8	1 1/8	1 1/8	1 1/8	1 1/8	1 3/8	7/8	1 1/8	1 1/8	1 1/8	1 3/8	1 3/8	1 1/8	1 1/8	1 1/8
30,000	7/8	7/8	1 1/8	1 1/8	1 1/8	1 3/8	7/8	1 1/8	1 1/8	1 1/8	1 3/8	1 3/8	1 1/8	1 1/8	1 1/8	1 3/8	1 3/8	1 3/8	1 1/8	1 1/8	1 1/8
36,000	7/8	1 1/8	1 1/8	1 1/8	1 3/8	1 3/8	1 1/8	1 1/8	1 1/8	1 3/8	1 3/8	1 3/8	1 1/8	1 1/8	1 3/8	1 3/8	1 3/8	1 5/8	1 1/8	1 1/8	1 3/8
42,000	11/8	1 1/8	1 1/8	1 3/8	1 3/8	1 3/8	1 1/8	1 1/8	1 3/8	1 3/8	1 3/8	1 5/8	1 1/8	1 3/8	1 3/8	1 3/8	1 5/8	1 5/8	1 1/8	1 3/8	1 3/8
48,000	1 1/8	1 1/8	1 3/8	1 3/8	1 3/8	1 3/8	1 1/8	1 1/8	1 3/8	1 3/8	1 5/8	1 5/8	1 1/8	1 3/8	1 3/8	1 3/8	1 5/8	1 5/8	1 1/8	1 3/8	1 3/8
54,000	1 1/8	1 1/8	1 3/8	1 3/8	1 3/8	1 5/8	1 1/8	1 3/8	1 3/8	1 3/8	1 5/8	1 5/8	1 3/8	1 3/8	1 3/8	1 5/8	1 5/8	1 5/8	1 3/8	1 3/8	1 5/8
60,000	1 1/8	1 1/8	1 3/8	1 3/8	1 5/8	1 5/8	1 1/8	1 3/8	1 3/8	1 5/8	1 5/8	1 5/8	1 3/8	1 3/8	1 5/8	1 5/8	1 5/8	2 1/8	1 3/8	1 3/8	1 5/8
66,000	1 1/8	1 3/8	1 3/8	1 3/8	1 5/8	1 5/8	1 1/8	1 3/8	1 3/8	1 5/8	1 5/8	1 5/8	1 3/8	1 5/8	1 5/8	1 5/8	1 5/8	1 5/8	1 3/8	1 5/8	1 5/8
72,000	1 1/8	1 3/8	1 3/8	1 5/8	1 5/8	1 5/8	1 1/8	1 3/8	1 5/8	1 5/8	1 5/8	1 5/8	1 3/8	1 5/8	1 5/8	1 5/8	1 5/8	1 5/8	1 3/8	1 5/8	1 5/8
78,000	1 1/8	1 3/8	1 3/8	1 5/8	1 5/8	2 1/8	1 3/8	1 3/8	1 5/8	1 5/8	1 5/8	2 1/8	1 3/8	1 5/8	1 5/8	1 5/8	1 5/8	2 1/8	1 5/8	1 5/8	1 5/8
84,000	1 1/8	1 3/8	1 5/8	1 5/8	1 5/8	2 1/8	1 3/8	1 3/8	1 5/8	1 5/8	2 1/8	2 1/8	1 3/8	1 5/8	1 5/8	1 5/8	2 1/8	2 1/8	1 5/8	1 5/8	1 5/8
90,000	1 3/8	1 3/8	1 5/8	1 5/8	2 1/8	2 1/8	1 3/8	1 5/8	1 5/8	1 5/8	2 1/8	2 1/8	1 5/8	1 5/8	1 5/8	2 1/8	2 1/8	2 5/8	1 5/8	1 5/8	2 1/8
120,000	1 3/8	1 5/8	1 5/8	2 1/8	2 1/8	2 1/8	1 3/8	1 5/8	2 1/8	2 1/8	2 1/8	2 1/8	1 5/8	2 1/8	2 1/8	2 1/8	2 5/8	2 5/8	1 5/8	2 1/8	2 1/8
150,000	1 5/8	1 5/8	2 1/8	2 1/8	2 1/8	2 1/8	1 5/8	2 1/8	2 1/8	2 1/8	2 1/8	2 5/8	2 1/8	2 1/8	2 1/8	2 5/8	2 5/8	2 5/8	2 1/8	2 1/8	2 1/8
180,000	1 5/8	2 1/8	2 1/8	2 1/8	2 1/8	2 5/8	1 5/8	2 1/8	2 1/8	2 1/8	2 5/8	2 5/8	2 1/8	2 1/8	2 5/8	2 5/8	2 5/8	3 1/8	2 1/8	2 1/8	2 5/8
210,000	1 5/8	2 1/8	2 1/8	2 1/8	2 5/8	2 5/8	2 1/8	2 1/8	2 1/8	2 5/8	2 5/8	2 5/8	2 1/8	2 1/8	2 5/8	2 5/8	3 1/8	3 1/8	2 1/8	2 5/8	2 5/8
240,000	1 5/8	2 1/8	2 1/8	2 1/8	2 5/8	2 5/8	2 1/8	2 1/8	2 5/8	2 5/8	2 5/8	2 5/8	2 1/8	2 5/8	2 5/8	2 5/8	3 1/8	3 1/8	2 1/8	2 5/8	2 5/8
300,000	2 1/8	2 1/8	2 5/8	2 5/8	2 5/8	3 1/8	2 1/8	2 5/8	2 5/8	2 5/8	3 1/8	3 1/8	2 5/8	2 5/8	2 5/8	3 1/8	3 1/8	3 5/8	2 5/8	2 5/8	2 5/8
360,000	2 1/8	2 1/8	2 5/8	2 5/8	3 1/8	3 1/8	2 1/8	2 5/8	2 5/8	2 5/8	3 1/8	3 1/8	2 5/8	2 5/8	3 1/8	3 1/8	3 5/8	3 5/8	2 5/8	2 5/8	3 1/8
480,000	2 1/8	2 5/8	2 5/8			3 5/8	2 5/8	2 5/8	2 5/8	2 5/8	3 5/8			3 1/8	3 1/8		3 5/8		2 5/8		
600,000	2 5/8			3 1/8			2 5/8			3 1/8	3 5/8		3 1/8				4 1/8				3 1/8
000,000	2 3/0	2 3/0	3 1/0	3 1/0	3 3/0	3 3/10	2 3/0	2 3/0	5 1/0	3 1/0	3 3/0	3 3/0	3 ./0	5 1/0	3 1/0	3 3/0	. 1/0	. 1/0	1 3 1/0	5 1/0	3 1/0

<sup>\*</sup> NOTES:

1. Sizes that are highlighted indicate maximum suction line sizes that should be used for risers. Riser size should not exceed horizontal size. Properly placed suction traps must also be used for adequate oil return.

All sizes shown are for O.D. Type L copper tubing.

2. Suction line sizes selected at pressure drop equivalent to 2°F. Reduce estimate of system capacity accordingly.

3. Recommended liquid line size may increase with reverse cycle hot gas systems.

4. If system load drops below 40% of design, consideration to installing double suction risers should be made.

Table 24A. Recommended Line Sizes for R-404A and R-507 (continued) \*

lable	24A.	24A. Recommended Line Sizes for R-404A and R-507 (continued) *  SUCTION LINE SIZE  LIQUID LINE SIZE																			
						SUCTI	ON LINE	SIZE								LIC	UID LI	NE SIZ	ΖE		
						UCTION	TEMPER	ATURE								Rece	iver to				
	-20°F				-30						-40						pansior				TEM
	Lengths					t Length					quivalen				<u> </u>		t Leng			PACITY	
100'	150'	200'	25'	50'	75'	100'	150'	200'	25'	50'	75'	100'	150'	200'	25'	50'	75'	100'	150'	200'	BTU/H
1/2	1/2	1/2	3/8	3/8	1/2	1/2	1/2	5/8	3/8	1/2	1/2	1/2	5/8	5/8	3/8	3/8	3/8	3/8	3/8	3/8	1,000
5/8	7/8	7/8	1/2	1/2	5/8	5/8	7/8	7/8	1/2	1/2	5/8	5/8	7/8	7/8	3/8	3/8	3/8	3/8	3/8	3/8	3,000
7/8	7/8	7/8	5/8	5/8	5/8	7/8	7/8	7/8	1/2	5/8	5/8	7/8	7/8	7/8	3/8	3/8	3/8	3/8	3/8	3/8	4,000
7/8	7/8	7/8	5/8	5/8	7/8	7/8	7/8	7/8	5/8	5/8	7/8	7/8	7/8	1 1/8	3/8	3/8	3/8	3/8	3/8	3/8	6,000
7/8	1 1/8	1 1/8	5/8	7/8	7/8	7/8	1 1/8	1 1/8	5/8	7/8	7/8	7/8	1 1/8	1 1/8	3/8	3/8	3/8	3/8	3/8	3/8	9,000
1 1/8	1 1/8	1 1/8	7/8	7/8	7/8	1 1/8	1 1/8	1 1/8	7/8	7/8	7/8	1 1/8	1 1/8	1 1/8	3/8	3/8	3/8	3/8	3/8	1/2	12,000
1 1/8	1 1/8	1 3/8	7/8	7/8	1 1/8	1 1/8	1 1/8	1 3/8	7/8	7/8	1 1/8	1 1/8	1 1/8	1 3/8	3/8	3/8	3/8	3/8	1/2	1/2	15,000
1 1/8	1 3/8	1 3/8	7/8	1 1/8	1 1/8	1 1/8	1 3/8	1 3/8	7/8	1 1/8	1 1/8	1 1/8	1 3/8	1 3/8	3/8	3/8	3/8	1/2	1/2	1/2	18,000
1 3/8	1 3/8	1 3/8	1 1/8	1 1/8	1 1/8	1 3/8	1 3/8	1 3/8	1 1/8	1 1/8	1 1/8	1 3/8	1 3/8	1 3/8	3/8	3/8	1/2	1/2	1/2	1/2	24,000
1 3/8	1 3/8	1 5/8	1 1/8	1 1/8	1 3/8	1 3/8	1 3/8	1 5/8	1 1/8	1 1/8	1 3/8	1 3/8	1 3/8	1 5/8	3/8	1/2	1/2	1/2	1/2	1/2	30,000
1 3/8	1 3/8	1 5/8	1 1/8	1 3/8	1 3/8	1 3/8	1 3/8	1 5/8	1 1/8	1 3/8	1 3/8	1 3/8	1 5/8	1 5/8	1/2	1/2	1/2	1/2	1/2	5/8	36,000
1 5/8	1 5/8	1 5/8	1 1/8	1 3/8	1 3/8	1 3/8	1 5/8	1 5/8	1 1/8	1 3/8	1 3/8	1 3/8	1 5/8	1 5/8	1/2	1/2	1/2	1/2	5/8	5/8	42,000
1 5/8	1 5/8	1 5/8	1 1/8	1 3/8	1 3/8	1 3/8	1 5/8	1 5/8	1 1/8	1 3/8	1 3/8	1 3/8	1 5/8	1 5/8	1/2	1/2	1/2	5/8	5/8	5/8	48,000
1 5/8	1 5/8	1 5/8	1 3/8	1 3/8	1 3/8	1 5/8	1 5/8	2 1/8	1 3/8	1 3/8	1 3/8	1 5/8	1 5/8	2 1/8	1/2	1/2	1/2	5/8	5/8	5/8	54,000
1 5/8	1 5/8	2 1/8	1 3/8	1 3/8	1 5/8	1 5/8	1 5/8	2 1/8	1 3/8	1 3/8	1 5/8	1 5/8	1 5/8	2 1/8	1/2	1/2	5/8	5/8	5/8	5/8	60,000
1 5/8	1 5/8	2 1/8	1 3/8	1 5/8	1 5/8	1 5/8	1 5/8	2 1/8	1 3/8	1 5/8	1 5/8	1 5/8	1 5/8	2 1/8	1/2	1/2	5/8	5/8	5/8	5/8	66,000
1 5/8	1 5/8	2 1/8	1 3/8	1 5/8	1 5/8	1 5/8	1 5/8	2 1/8	1 3/8	1 5/8	1 5/8	1 5/8	1 5/8	2 1/8	1/2	5/8	5/8	5/8	5/8	5/8	72,000
1 5/8	2 1/8	2 1/8	1 5/8	1 5/8	1 5/8	1 5/8	2 1/8	2 1/8	1 5/8	1 5/8	1 5/8	1 5/8	2 1/8	2 1/8	5/8	5/8	5/8	5/8	5/8	7/8	78,000
2 1/8	2 1/8	2 1/8	1 5/8	1 5/8	1 5/8	2 1/8	2 1/8	2 1/8	1 5/8	1 5/8	1 5/8	2 1/8	2 1/8	2 1/8	5/8	5/8	5/8	5/8	7/8	7/8	84,000
2 1/8	2 1/8	2 5/8	1 5/8	2 1/8	2 1/8	2 1/8	2 1/8	2 5/8	1 5/8	1 5/8	2 1/8	2 1/8	2 1/8	2 5/8	5/8	5/8	5/8	7/8	7/8	7/8	90,000
2 1/8	2 5/8	2 5/8	1 5/8	2 1/8	2 1/8	2 1/8	2 5/8	2 5/8	1 5/8	2 1/8	2 1/8	2 1/8	2 5/8	2 5/8	5/8	5/8	7/8	7/8	7/8	7/8	120,000
2 5/8	2 5/8	2 5/8	2 1/8	2 1/8	2 1/8	2 5/8	2 5/8	2 5/8	2 1/8	2 1/8	2 5/8	2 5/8	2 5/8	2 5/8	5/8	7/8	7/8	7/8	7/8	1 1/8	150,000
2 5/8	2 5/8	3 1/8	2 1/8	2 1/8	2 5/8	2 5/8	2 5/8	3 1/8	2 1/8	2 1/8	2 5/8	2 5/8	2 5/8	3 1/8	7/8	7/8	7/8	7/8	1 1/8	1 1/8	180,000
2 5/8	3 1/8	3 1/8	2 1/8	2 5/8	2 5/8	2 5/8	3 1/8	3 1/8	2 1/8	2 5/8	2 5/8	2 5/8	3 1/8	3 1/8	7/8	7/8	7/8	1 1/8	1 1/8	1 1/8	210,000
2 5/8	3 1/8	3 1/8	2 5/8	2 5/8	2 5/8	3 1/8	3 1/8	3 5/8	2 5/8	2 5/8	2 5/8	3 1/8	3 1/8	3 5/8	7/8	7/8	1 1/8	1 1/8	1 1/8	1 3/8	240,000
3 1/8	3 5/8	3 5/8	2 5/8	2 5/8	3 1/8	3 1/8	3 5/8	4 1/8	2 5/8	2 5/8	3 1/8	3 5/8	3 5/8	4 1/8	7/8	1 1/8	1 1/8	1 1/8	1 3/8	1 3/8	300,000
3 5/8	3 5/8	4 1/8	2 5/8	3 1/8	3 1/8	3 5/8	3 5/8	4 1/8	2 5/8	3 1/8	3 5/8	3 5/8	4 1/8	4 1/8	1 1/8	1 1/8	1 1/8	1 3/8	1 3/8	1 5/8	360,000
3 5/8	3 5/8	4 1/8	3 1/8	3 5/8	3 5/8	4 1/8	4 1/8	4 1/8	3 1/8	3 5/8	3 5/8	4 1/8	4 1/8	4 1/8	1 1/8	1 1/8	1 3/8	1 3/8	1 5/8	1 5/8	480,000
3 5/8	3 5/8	4 1/8	3 1/8	3 5/8	3 5/8	4 1/8	4 1/8	5 1/8	3 1/8	3 5/8	3 5/8	4 1/8	4 1/8	5 1/8	1 1/8	1 3/8	1 3/8	1 5/8	1 5/8	1 5/8	600,000

<sup>1.</sup> Sizes that are highlighted indicate maximum suction line sizes that should be used for risers. Riser size should not exceed horizontal size. Properly placed suction traps must also be used for adequate oil return.

All sizes shown are for O.D. Type L copper tubing.

2. Suction line sizes selected at pressure drop equivalent to 2°F. Reduce estimate of system capacity accordingly.

Recommended liquid line size may increase with reverse cycle hot gas systems.
 If system load drops below 40% of design, consideration to installing double suction risers should be made.

Table 25. Pressure Loss of Liquid Refrigerants in Liquid Line Risers (Expressed in Pressure Drop, PSIG, and Subcooling Loss, °F).

							Li	quid Li	ne Rise i	n Feet								
	10	1	15	1	20	)'	25	;'	30	'	40	'	50	)'	75	5'	100	)'
Refrigerant	PSIG	°F	PSIG	°F	PSIG	°F	PSIG	°F	PSIG	°F	PSIG	°F	PSIG	°F	PSIG	°F	PSIG	°F
R-22	4.8	1.6	7.3	2.3	9.7	3.1	12.1	3.8	14.5	4.7	19.4	6.2	24.2	8.0	36.3	12.1	48.4	16.5
R-134a	4.9	2.0	7.4	2.9	9.8	4.1	12.3	5.2	14.7	6.3	19.7	8.8	24.6	11.0	36.8	17.0	49.1	23.7
R-507, R-404A	4.1	1.1	6.1	1.6	8.2	2.1	10.2	2.7	12.2	3.3	16.3	4.1	20.4	5.6	30.6	8.3	40.8	11.8

Based on 110°F liquid temperature at bottom of riser.

Table 26. Equivalent Feet of Pipe Due to Valve and Fitting Friction

Table 201 Equitatener eccorrig					,	··-							
Copper Tube, O.D., Type "L"	1/2	5/8	7/8	1 1/8	1 3/8	1 5/8	2 1/8	2 5/8	3 1/8	3 5/8	4 1/8	5 1/8	6 1/8
Globe Valve (Open)	14	16	22	28	36	42	57	69	83	99	118	138	168
Angle Valve (Open)	7	9	12	15	18	21	28	34	42	49	57	70	83
90° Turn Through Tee	3	4	5	6	8	9	12	14	17	20	22	28	34
Tee (Straight Through)													
or Sweep Below	.75	1	1.5	2	2.5	3	3.5	4	5	6	7	9	11
90° Elbow or Reducing													
Tee (Straight Through)	1	2	2	3	4	4	5	7	8	10	12	14	16

Table 27. Recommended Remote Condenser Line Sizes

		R-134	4a	R-2	22	R507 & R	
			Liquid Line		Liquid Line		Liquid Lin
Net	Total	Discharge	Cond. to	Discharge	Cond. to	Discharge	Cond. to
Evaporator	Equiv.	Line	Receiver	Line	Receiver	Line	Receiver
Capacity	Length	(O.D.)	(O.D.)	(O.D.)	(O.D.)	(O.D.)	(O.D.)
3,000	50	3/8	3/8	3/8	3/8	3/8	3/8
	100	3/8	3/8	3/8	3/8	3/8	3/8
6,000	50	1/2	3/8	3/8	3/8	1/2	3/8
	100	1/2	3/8	1/2	3/8	1/2	3/8
9,000	50	1/2	3/8	1/2	3/8	1/2	3/8
	100	5/8	3/8	1/2	3/8	1/2	3/8
12,000	50	5/8	3/8	1/2	3/8	1/2	3/8
	100	5/8	1/2	5/8	3/8	5/8	1/2
18,000	50	5/8	1/2	5/8	3/8	5/8	1/2
	100	7/8	1/2	5/8	3/8	7/8	1/2
24,000	50	7/8	1/2	5/8	3/8	5/8	1/2
	100	7/8	1/2	7/8	1/2	7/8	5/8
36,000	50	7/8	1/2	7/8	1/2	7/8	5/8
	100	1 1/8	5/8	7/8	5/8	7/8	7/8
48,000	50	7/8	5/8	7/8	5/8	7/8	5/8
	100	1 1/8	7/8	7/8	7/8	1 1/8	7/8
60,000	50	1 1/8	5/8	7/8	5/8	7/8	7/8
	100	1 1/8	7/8	1 1/8	7/8	1 1/8	7/8
72,000	50	1 1/8	7/8	7/8	7/8	1 1/8	7/8
	100	1 3/8	7/8	1 1/8	7/8	1 1/8	1 1/8
90,000	50	1 1/8	7/8	1 1/8	7/8	1 1/8	7/8
	100	1 3/8	1 1/8	1 1/8	7/8	1 1/8	1 1/8
120,000	50	1 3/8	7/8	1 1/8	7/8	1 1/8	1 1/8
	100	1 5/8	1 1/8	1 3/8	1 1/8	1 3/8	1 3/8
180,000	50	1 5/8	1 1/8	1 3/8	1 1/8	1 3/8	1 3/8
	100	1 5/8	1 3/8	1 5/8	1 3/8	1 5/8	1 5/8
240,000	50	1 5/8	1 3/8	1 3/8	1 3/8	1 5/8	1 3/8
	100	2 1/8	1 5/8	1 5/8	1 3/8	2 1/8	1 5/8
300,000	50	2 1/8	1 3/8	1 5/8	1 3/8	1 5/8	1 5/8
	100	2 1/8	1 5/8	2 1/8	1 5/8	2 1/8	2 1/8
360,000	50	2 1/8	1 5/8	1 5/8	1 5/8	2 1/8	1 5/8
	100	2 1/8	2 1/8	2 1/8	2 1/8	2 1/8	2 1/8
480,000	50	2 1/8	2 1/8	2 1/8	1 5/8	2 1/8	2 1/8
	100	2 5/8	2 1/8	2 1/8	2 1/8	2 1/8	2 5/8
600,000	50	2 5/8	2 1/8	2 1/8	2 1/8	2 1/8	2 1/8
	100	2 5/8	2 5/8	2 5/8	2 5/8	2 5/8	2 5/8
720,000	50	2 5/8	2 1/8	2 1/8	2 1/8	2 1/8	2 5/8
	100	3 1/8	2 5/8	2 5/8	2 5/8	2 5/8	3 1/8
840,000	50	2 5/8	2 5/8	2 1/8	2 1/8	2 5/8	2 5/8
	100	3 1/8	3 1/8	2 5/8	2 5/8	2 5/8	3 1/8
960,000	50	2 5/8	2 5/8	2 5/8	2 5/8	2 5/8	2 5/8
	100	3 1/8	3 1/8	2 5/8	3 1/8	3 1/8	3 5/8
1,080,000	50	3 1/8	2 5/8	2 5/8	2 5/8	2 5/8	3 1/8
	100	3 1/8	3 1/8	3 1/8	3 1/8	3 1/8	3 5/8
1,200,000	50	3 1/8	2 5/8	2 5/8	2 5/8	2 5/8	3 1/8
	100	3 5/8	3 5/8	3 1/8	3 1/8	3 5/8	4 1/8
1,440,000	50	3 1/8	3 1/8	2 5/8	3 1/8	3 1/8	3 5/8
	100	3 5/8	3 5/8	3 1/8	3 5/8	3 5/8	4 1/8
1,680,000	50	3 5/8	3 1/8	3 1/8	3 1/8	3 1/8	3 5/8
	100	4 1/8	4 1/8	3 5/8	3 5/8	3 5/8	4 1/8

Table 28. Weight of Refrigerants in Copper Lines During Operation (Pounds per 100 lineal feet of type "L" tubing).

Line Size	of Refrigerants in Copp	Lines Dullin	g operation (i		uction Line at			
O.D.		Liquid	Hot Gas					
in Inches	Refrigerant	Line	Line	-40°F	-20°F	0°F	+20°F	+40°F
	134a	4.0	.15	.01	.01	.02	.04	.06
3/8	22	3.9	.22	.02	.03	.04	.06	.08
	R507, 404A	3.4	.31	.03	.04	.06	.09	.13
	134a	7.4	.30	.01	.03	.04	.07	.11
1/2	22	7.4	.41	.03	.05	.07	.11	.15
	R507, 404A	6.4	.58	.04	.07	.13	.16	.24
	134a	11.9	.47	.02	.05	.07	.12	.17
5/8	22	11.8	.65	.05	.08	.12	.17	.25
	R507, 404A	10.3	.93	.07	.11	.17	.25	.35
	134a	24.7	.99	.05	.10	.15	.24	.36
7/8	22	24.4	1.35	.10	.16	.24	.36	.51
	R507, 404A	21.2	1.92	.15	.23	.37	.51	.72
	134a	42.2	1.70	.08	.17	.26	.41	.60
1 1/8	22	41.6	2.30	.17	.28	.42	.61	.87
	R507, 404A	36.1	3.27	.26	.39	.63	.86	1.24
	134a	64.2	2.57	.14	.26	.40	.61	1.91
1 3/8	22	63.5	3.50	.27	.42	.64	.93	1.33
	R507, 404A	55.0	4.98	.40	.58	.95	1.32	1.87
	134a	90.9	3.65	.20	.37	.57	.87	1.30
1 5/8	22	90.0	4.96	.37	.59	.90	1.33	1.88
	R507, 404A	78.0	7.07	.56	.82	1.35	1.86	2.64
	134a	158	6.34	.34	.64	.98	1.51	2.24
2 1/8	22	156	8.61	.65	1.03	1.57	2.30	3.26
	R507, 404A	134	12.25	.98	1.43	2.35	3.23	4.58
	134a	244	9.78	.52	.99	1.51	2.32	3.47
2 5/8	22	241	13.70	1.01	1.59	2.42	3.54	5.03
	R507, 404A	209	18.92	1.51	2.21	3.62	5.00	7.07
	134a	348	13.97	.75	1.41	2.16	3.31	4.96
3 1/8	22	344	18.95	1.44	2.28	3.45	5.05	7.18
	R507, 404A	298	27.05	2.16	3.15	5.17	7.14	9.95
	134a	471	18.90	.99	1.91	2.92	4.48	6.69
3 5/8	22	465	25.60	1.94	3.08	4.67	6.83	9.74
	R507, 404A	403	36.50	2.92	4.25	6.97	19.65	13.67
	134a	612	24.56	1.29	2.49	3.81	5.84	8.75
4 1/8	22	605	33.40	2.53	4.01	6.08	8.90	12.70
	R507, 404A	526	47.57	3.80	5.55	9.09	12.58	17.80

Table 29.
Fahrenheit – Celsius Temperature Conversion Chart
The number in bold type-face in the center column refers to
the temperature, either Celsius or Fahrenheit, which is to be
converted to the other scale. If converting Fahrenheit to Celsius

the equivalent temperature will be found in the left column. If converting Celsius to Fahrenheit, the equivalent temperature will be found in the column on the right.

Celsius   C.C.OFE,   Enherenheit   Celsius   C.O.OFE,	Te	emperature			Temperature			Temperature			Temperature	
399	elsius	°C. or °F.	Fahrenheit	Celsius	°C. or °F.	Fahrenheit	Celsius	°C. or °F.	Fahrenheit	Celsius	°C. or °F.	Fahrenheit
399	40.0	-40	-40.0	-6.7	+20	+68.0	+26.7	+80	+176.0	+60.0	+140	+284.0
383         37         346         5.0         +23         +73.4         +283         +83         +181.4         +61.7         +143           372         35         310         3.9         +25         +77.0         +29.4         +85         +185.0         +62.8         +145           36.7         34         -29.2         -3.3         +26         +78.8         +30.0         +86         +86.8         +63.3         +146           36.1         33         -27.4         -2.8         +27         +80.6         +30.6         +87         +186.6         +63.9         +147           35.0         -32         -25.6         -2.2         +28         +82.4         +31.7         +89         +192.2         +65.0         +149           344         -30         -22.0         -0.6         +31         +87.8         +30.0         +199         +192.2         +65.0         +149           343.9         -29         -20.2         -0.6         +31         +87.8         +32.2         +90         +194.0         +65.0         +119           33.3         -29         +0.2         -0.6         +31         +87.8         +32.2         +90         +197.6									+177.8			+285.8
372   35	38.9	-38	-36.4	-5.5		+71.6	+27.8	+82	+179.6	+61.1	+142	+287.6
3-67 3-4 292 3-3 +26 +77.0 +29.4 +85 +18.0 +62.8 +14.6 +63.3 +14.6 +63.6 +18.8 +63.3 +14.6 +63.6 +13.8 +19.0 +63.6 +18.8 +63.3 +14.6 +63.6 +13.8 +19.0 +63.6 +18.8 +19.0 +63.6 +18.8 +19.0 +63.5 +14.6 +63.5 +14.8 +19.0 +64.4 +14.8 +19.0 +19.2 +65.0 +14.9 +19.2 +65.0 +14.9 +19.2 +65.0 +14.9 +19.2 +65.0 +14.9 +19.2 +19.5 +14.8 +19.0 +19.2 +65.0 +14.9 +19.2 +19.5 +14.8 +19.0 +19.2 +65.0 +14.9 +19.2 +19.5 +15.0 +65.6 +15.0	38.3	-37	-34.6	-5.0	+23	+73.4	+28.3	+83	+181.4	+61.7	+143	+289.4
-36.7 - 34	37.8	-36	-32.8	-4.4	+24	+75.2	+28.9	+84	+183.2	+62.2	+144	+291.2
3-6.1   -33   -27.4   -2.8   +27   +80.6   +30.6   +87   +186.6   +63.9   +147	37.2	-35	-31.0	-3.9	+25	+77.0	+29.4	+85	+185.0	+62.8	+145	+293.0
35.6   32   25.6   22   28.8   482.4   431.7   488   4190.4   664.4   148   149.3   344   30   22.0   -1.1   30   486.0   432.2   490   119.5   149.0   465.6   1419   344.4   30   22.0   -0.6   31   487.8   432.8   419   4195.8   466.1   151   333.3   28   188.4   0   432   489.6   433.3   492   4197.6   466.7   4152   328   27   16.6   40.6   433   491.4   433.9   493   4197.6   466.7   4152   322   2.6   -14.8   41.1   434   493.2   434.4   494   4201.2   467.8   4153   322   2.6   -14.8   41.1   434   493.2   434.4   494   4201.2   467.8   4154   331.1   24   -11.2   42.2   436   496.8   435.6   496   420.8   468.3   4155   31.1   24   -11.2   42.2   436   496.8   435.6   496   420.8   468.3   4155   31.1   24   -11.2   42.2   436   496.8   435.6   496   420.8   469.9   4157   30.0   22   -7.6   43.3   438   4100.4   436.7   498   420.8   470.0   4158   429.4   21   58.8   439   439   410.2   437.2   499   420.2   470.6   4159   283   -19   -2.2   450   441   440   410.4   436.7   498   420.8   470.0   4158   228.3   -19   -2.2   450   441   410.8   438.3   410   421.8   471.7   4161   43.2   467   444   4111.2   440.0   437.8   410.0   421.8   471.7   4161   278   418   418.4   418.4   419.2   419.6   438.3   410.2   471.8   418.3   419.2   473.8   471.7   4161   278.8   418.3   419.	36.7	-34	-29.2	-3.3	+26	+78.8	+30.0	+86	+186.8	+63.3	+146	+294.8
-35.0		-33		-2.8	+27	+80.6	+30.6	+87	+186.6		+147	+296.6
33.4	35.6		-25.6	-2.2	I							+298.4
33.3   29   202   20.6   431   487.8   432.8   491   495.8   466.1   4151								+89				+300.2
-33.3												+302.0
322   327   -166   +06   +33   +914   +339   +93   +199A   +672   +153     31.7   -25   -13.0   +1.7   +35   +95.0   +35.0   +95   +2010   +68.3   +155     31.1   -24   -11.2   +2.2   +36   +96.8   +35.6   +96   +204.8   +68.9   +156     30.6   -23   -9.4   +2.8   +37   +98.6   +36.1   +97   +206.6   +69.4   +157     30.0   -22   -7.6   +3.3   +33   +100.4   +36.7   +98   +208.4   +70.0   +158     -29.4   -21   -5.8   +3.9   +39   +102.2   +37.2   +99   +210.2   +70.6   +159     -28.9   -20   -4.0   +4.4   +40   +104.0   +37.8   +100   +212.0   +70.1   +160     -28.3   -19   -2.2   +5.0   +41   +105.8   +38.3   +101   +213.8   +71.7   +161     -27.8   -18   -0.4   +5.5   +42   +107.6   +38.9   +102   +215.6   +72.2   +162     -27.2   -17   +1.1   +61.1   +43   +109.4   +39.4   +103   +217.4   +72.8   +163     -26.1   -15   +5.0   +7.2   +445   +113.0   +40.6   +105   +212.0   +73.3   +164     -26.1   -15   +5.0   +7.2   +445   +113.0   +40.6   +105   +212.0   +73.3   +164     -25.6   -14   +6.8   +7.8   +46   +114.8   +41.1   +106   +222.8   +75.0   +167     -24.4   -12   +10.4   +8.9   +48   +118.4   +42.2   +108   +226.4   +75.6   +168     -23.3   -11   +12.2   +9.4   +49   +48   +118.4   +42.2   +108   +226.4   +75.6   +168     -23.3   -11   +12.2   +9.4   +49   +110.2   +43.3   +111   +23.0   +76.7   +170     -22.8   -9   +15.8   +10.6   +51   +12.8   +43.9   +111   +23.18   +77.2   +171     -20.6   -5   +23.0   +12.8   +55   +131.0   +46.1   +115   +230.0   +76.7   +70     -19.4   -3   +26.6   +13.9   +57   +134.6   +47.2   +117   +24.0   +104   +117     -17.3   -17.4   +43.5   +118.4   +42.2   +108   +228.2   +75.6   +168     -17.7   +19.4   +11.7   +53   +127.4   +45.0   +113   +225.4   +75.6   +168     -18.3   -1   +30.2   +15.6   +59   +138.2   +48.3   +119   +24.0   +117   +179     -18.3   -1   +30.2   +15.6   +15.0   +59   +138.2   +48.3   +119   +24.0   +119     -17.4   +11   +33.8   +161   +161   +141.8   +49.4   +119   +24.0   +119     -18.3   +17   +11   +13.8   +15.0   +150   +150   +150   +11												+303.8
32.2   2-6												+305.6
3117   -25   -13.0   +1.7   +35   +95.0   +25.0   +95   +203.0   +68.3   +155   -30.6   -23   -9.4   +2.8   +37   +98.6   +36.1   +97   +206.6   +69.4   +157   -30.0   -22   -7.6   +3.3   +38   +110.4   +36.7   +98   +208.4   +70.0   +158   -29.4   -21   -5.8   +3.9   +3.9   +102.2   +37.2   +99   +210.2   +70.6   +159   -28.9   -20   -4.0   +4.4   +40   +104.0   +37.8   +100   +212.0   +70.1   +160   -22.8   -19   -22   +5.0   +41   +105.8   +38.3   +101   +213.8   +71.7   +161   -27.8   +18   -0.4   +5.5   +42   +107.6   +38.9   +102   +215.6   +72.2   +162   -27.2   -17   +1.1   +61.1   +43   +109.4   +39.4   +103   +217.4   +72.8   +163   -26.7   -16   +3.2   +6.7   +44   +111.2   +40.0   +104   +219.2   +73.3   +164   -26.1   -15   +5.0   +7.2   +45   +113.0   +40.6   +105   +221.0   +73.3   +165   -25.0   -13   +8.6   +8.3   +47   +116.6   +41.7   +107   +222.8   +74.4   +166   -23.9   -11   +12.2   +9.4   +49   +120.2   +42.8   +109   +22.8   +75.0   +167   -22.8   -9   +15.8   +10.6   +51   +13.8   +33.9   +111   +23.0   +76.1   +169   -22.2   -77.1   +161   +17.7   +161   +17.7   +161   +17.7   +161   +17.7   +17.7   +161   +17.7												+307.4
33.11												+309.2
3306   -23   -9.4   +2.8   +3.7   +98.6   +36.1   +97   +206.6   +69.4   +115.7												+311.0
30.0   -22   -7.6   +3.3   +3.8   +10.04   +36.7   +9.8   +20.84   +70.0   +15.8   +2.94   -2.94   -2.1   -5.8   +3.9   +3.9   +10.2   +37.2   +9.9   +21.02   +70.6   +15.9   +15.9   +2.83   -1.9   -2.2   +5.0   +4.1   +10.5   +3.83   +10.1   +212.0   +71.1   +16.0   +2.83   -1.9   -2.2   +5.0   +4.1   +10.5   +3.83   +10.1   +213.8   +71.7   +16.1   +7.2   +16.2   +7.2   +16.3   +7.2   +16.3   +7.2   +16.3   +7.2   +16.3   +7.2   +16.3   +7.2   +16.3   +7.2   +16.3   +7.2   +16.3   +7.2   +16.3   +7.2   +16.4   +7.2   +7.2   +16.4   +7.2   +7.2   +16.3   +7.2   +16.4   +7.2   +7.2   +16.4   +7.2   +7.2   +16.4   +7.2   +7.2   +16.4   +7.2   +7.2   +16.4   +7.2   +7.2   +16.4   +7.2   +7.2   +16.4   +7.2   +7.2   +16.4   +7.2   +7.2   +16.4   +7.2   +7.2   +7.2   +16.4   +7.2   +					1							+312.8
29.94         -21         -5.8         +3.9         +39         +102.2         +37.2         +99         +210.2         +70.6         +159           -28.3         -19         -2.2         +5.0         +41         +105.8         +38.3         +101         +213.8         +71.7         +161           27.8         -18         -0.4         +5.5         +42         +107.6         +38.9         +102         +215.6         +72.2         +162           27.2         -17         +1.1         +61         +43         +109.4         +39.4         +103         +177.4         +163           26.7         -16         +3.2         +6.7         +44         +111.2         +40.0         +104         +219.2         +73.3         +166           -26.1         -15         +5.0         +7.2         +45         +113.0         +40.6         +105         +221.0         +73.9         +165           -25.6         -14         +6.8         +7.8         +46         +114.8         +41.1         +106         +222.8         +74.4         +166           -25.0         -13         +8.6         +8.3         +47         +116.6         +41.7         +107         +224.6												+314.6
28.9   -20					1							+316.4
28.83         -19         -2.2         +5.0         +41         +10.8         +38.3         +101         +21.8         +71.7         +161           27.8         -1.8         -0.4         +5.5         +42         +107.6         +38.9         +102         +215.6         +72.2         +162           26.7         -16         +3.2         +6.7         +44         +111.2         +40.0         +104         +219.2         +73.3         +164           -26.1         -15         +5.0         +7.2         +45         +113.0         +40.6         +105         +221.0         +73.9         +165           -25.6         -14         +6.8         +7.8         +46         +114.8         +41.1         +106         +222.8         +74.4         +166           -25.0         -13         +8.6         +8.3         +47         +116.6         +41.7         +107         +224.6         +75.6         +167           -23.3         -11         +12.2         +9.4         +49         +120.2         +42.8         +109         +228.2         +76.1         +167           -22.8         -9         +15.8         +10.6         +51         +123.8         +43.9         +111 </td <td></td> <td>+318.2</td>												+318.2
-27.8 -18 -0.4 +5.5 +42 +107.6 +38.9 +102 +215.6 +72.2 +162 -27.2 -17 +1.1 +6.1 +43 +109.4 +39.4 +103 +217.4 +72.8 +163 -26.7 -16 +3.2 +6.7 +44 +111.2 +40.0 +104 +219.2 +73.3 +164 -26.1 -15 +5.0 +7.2 +45 +113.0 +40.6 +105 +221.0 +73.9 +165 -25.6 -14 +6.8 +7.8 +46 +114.8 +41.1 +106 +222.8 +73.4 +166 -25.0 -13 +8.6 +8.3 +47 +116.6 +41.7 +107 +224.6 +75.0 +167 -24.4 -12 +10.4 +8.9 +48 +118.4 +42.2 +108 +226.4 +75.6 +168 -23.9 -11 +12.2 +9.4 +49 +120.2 +42.8 +109 +228.2 +76.1 +169 -23.3 -10 +14.0 +10.0 +50 +122.0 +43.3 +110 +230.0 +76.7 +170 -22.8 -9 +15.8 +10.6 +51 +123.8 +43.9 +111 +231.8 +77.2 +171 -22.2 -8 +17.6 +11.1 +52 +125.6 +44.4 +112 +233.6 +77.8 +172 -21.7 -7 +19.4 +11.7 +53 +127.4 +45.0 +113 +235.4 +78.3 +173 -21.1 -6 +21.2 +12.2 +54 +129.2 +45.6 +114 +237.2 +78.9 +174 -20.6 -5 +23.0 +12.8 +55 +131.0 +46.1 +115 +239.0 +79.4 +175 -20.0 -4 +24.8 +13.3 +56 +132.8 +46.7 +116 +240.8 +80.0 +176 -19.4 -3 +26.6 +13.9 +57 +134.6 +47.2 +117 +242.6 +80.6 +177 +18.9 -2 +28.4 +14.4 +58 +136.4 +47.2 +118 +244.4 +81.1 +178 -18.9 -2 +28.4 +14.4 +58 +136.4 +47.2 +117 +242.6 +80.6 +177 -17.8 0 +32 +15.6 +60 +140.0 +48.9 +120 +248.0 +80.2 +18.0 +176 -17.2 +11 +33.8 +16.1 +61 +141.8 +49.4 +121 +249.8 +80.2 +18.0 +176 -17.2 +11 +33.8 +16.1 +61 +141.8 +49.4 +121 +249.8 +82.2 +180 -15.6 +44 +39.2 +15.6 +60 +140.0 +48.9 +120 +248.0 +80.2 +180 -17.2 +11 +33.8 +16.1 +61 +141.8 +49.4 +121 +249.8 +82.8 +181 -16.7 +2 +35.6 +16.7 +62 +143.6 +50.0 +12.2 +251.6 +83.3 +183 -15.6 +4 +39.2 +15.6 +60 +140.0 +48.9 +120 +248.0 +82.2 +180 -15.6 +44 +39.2 +15.6 +60 +140.0 +48.9 +120 +248.0 +82.2 +180 -15.6 +44 +39.2 +15.6 +40.0 +68 +15.0 +55.0 +13.2 +255.0 +84.4 +81.1 +178 -15.6 +44 +39.2 +17.8 +64 +147.2 +51.1 +124 +249.8 +82.8 +181 -16.1 +61 +141.8 +49.4 +121 +249.8 +82.8 +181 -16.1 +61 +141.8 +49.4 +121 +249.8 +82.8 +181 -16.1 +61 +141.8 +49.4 +121 +249.8 +82.8 +181 -16.6 +42.8 +18.9 +66 +150.8 +55.7 +131.0 +260.0 +88.9 +18.8 +46.4 +20.0 +68 +154.4 +55.0 +132 +255.0 +86.7 +188 -190 +188 +46.4 +20.0 +68 +154.4 +55.0 +133 +275.4 +89.4 +193 +												+320.0 +321.8
-27.2         -17         +1.1         +6.1         +43         +109.4         +39.4         +103         +217.4         +72.8         +163           -26.7         -16         +3.2         +6.7         +44         +111.2         +40.6         +104         +219.2         +73.3         +164           -25.6         -14         +6.8         +7.8         +46         +114.8         +41.1         +106         +222.8         +74.4         +166           -25.0         -13         +8.6         +8.3         +47         +16.6         +11.7         +107         +222.8         +74.4         +166           -24.4         -12         +10.4         +8.9         +48         +118.4         +42.2         +108         +226.4         +75.6         +168           -23.3         -11         +12.2         +9.4         +49         +120.2         +3.3         +110         +228.2         +76.1         +169           -22.8         -9         +15.8         +10.6         +51         +122.0         +3.3         +110         +231.8         +77.2         +171           -22.8         -9         +15.8         +10.6         +51         +123.8         +3.9         +111<					1							+321.6
-26.7												+325.6
-26.1 -15 +5.0 +7.2 +45 +113.0 +40.6 +10.5 +221.0 +73.9 +16.5 +25.6 -14 +6.8 +7.8 +46 +114.8 +41.1 +10.6 +222.8 +74.4 +16.6 +16.7 +1												+323.4
-25.6												+327.4
-25.0 -13												+330.8
-24.4 -12 +10.4 +8.9 +48 +118.4 +42.2 +108 +226.4 +75.6 +168 +23.9 -11 +12.2 +9.4 +49 +120.2 +42.8 +109 +228.2 +76.1 +169 +169 +228.2 +76.1 +169 +169 +228.2 +76.1 +169 +169 +228.2 +76.1 +169 +122.0 +42.8 +109 +228.2 +76.1 +169 +170 +120.0 +76.7 +170 +170 +122.8 +9 +15.8 +10.6 +51 +123.8 +43.9 +111 +231.8 +77.2 +171 +122.2 +8 +17.6 +11.1 +52 +125.6 +44.4 +112 +233.6 +77.8 +172 +171 +222.2 +8 +17.6 +11.1 +52 +125.6 +44.4 +112 +233.6 +77.8 +172 +171 +221.1 -6 +21.2 +12.2 +54 +129.2 +45.6 +114 +237.2 +78.9 +174 +173 +173 +173 +173 +174 +175 +125.0 +125.0 +113 +235.4 +78.3 +173 +173 +173 +174 +175 +125.0 +125.0 +114 +237.2 +78.9 +174 +175 +125.0 +125					1							+332.6
-23.9												+334.4
-23.3												+336.2
-22.8					i							+338.0
-22.2 -8 +17.6 +11.1 +52 +125.6 +44.4 +112 +233.6 +77.8 +172 +119.4 +111.7 +53 +127.4 +45.0 +1113 +235.4 +78.3 +173 +174 -21.1 -6 +21.2 +12.2 +54 +129.2 +45.6 +1114 +237.2 +78.9 +174 +175 -20.6 -5 +23.0 +12.8 +55 +131.0 +46.1 +115 +239.0 +79.4 +175 -20.0 -4 +24.8 +13.3 +56 +132.8 +46.7 +116 +240.8 +80.0 +176 -19.4 -3 +26.6 +13.9 +57 +134.6 +47.2 +117 +242.6 +80.6 +177 -18.9 -2 +28.4 +14.4 +58 +136.4 +47.8 +1118 +244.4 +81.1 +178 +18.3 -1 +30.2 +15.0 +59 +138.2 +48.3 +119 +246.2 +81.7 +179 -17.8 0 +32 +15.6 +60 +140.0 +48.9 +120 +248.0 +82.2 +180 -17.2 +1 +33.8 +16.1 +61 +141.8 +49.4 +121 +249.8 +82.8 +181 -16.7 +2 +35.6 +16.7 +62 +143.6 +50.0 +122 +251.6 +83.3 +182 -16.1 +3 +35.4 +17.2 +63 +145.4 +50.6 +123 +255.4 +83.9 +183 -15.0 +5 +41.0 +18.3 +65 +149.0 +51.7 +125 +255.2 +84.4 +18.4 -15.0 +5 +44.0 +18.3 +65 +149.0 +51.7 +125 +255.0 +85.0 +185 -13.9 +7 +44.6 +19.4 +67 +15.6 +50.8 +52.2 +126 +258.8 +85.6 +186 -13.3 +8 +46.4 +20.0 +68 +154.4 +353.3 +128 +266.4 +86.7 +188 -13.3 +8 +46.4 +20.0 +68 +154.4 +53.3 +128 +266.4 +86.7 +188 -12.8 +9 +48.2 +20.6 +69 +156.2 +53.9 +129 +264.2 +87.2 +189 -12.2 +10 +50.0 +21.1 +70 +158.0 +54.4 +30 +260.0 +87.8 +190 -11.7 +11 +51.8 +21.7 +71 +159.8 +55.0 +33 +122 +269.6 +88.9 +192 -10.6 +13 +55.4 +22.8 +73 +163.4 +56.1 +33 +271.4 +89.4 +193 -10.0 +14 +57.2 +23.3 +74 +165.2 +55.6 +134 +27.2 +27.0 +90.6 +195 -10.0 +14 +57.2 +23.3 +74 +165.2 +55.6 +134 +273.2 +90.0 +194 -194 +174.2 +151.1 +124 +255.6 +88.3 +191 -11.1 +12 +53.6 +22.2 +72 +161.6 +55.6 +132 +269.6 +88.9 +192 -10.0 +14 +57.2 +23.3 +74 +165.2 +55.6 +134 +275.0 +90.6 +195 -195 -195 -195 -195 -195 -195 -195 -					I							+339.8
-21.7	22.2	-8	+17.6	+11.1	+52	+125.6	+44.4	+112	+233.6	+77.8		+341.6
-20.6	21.7		+19.4	+11.7	+53	+127.4	+45.0	+113	+235.4	+78.3	+173	+343.4
-20.0	21.1	-6	+21.2	+12.2	+54	+129.2	+45.6	+114	+237.2	+78.9	+174	+345.2
-19.4	20.6	-5	+23.0	+12.8	+55	+131.0	+46.1	+115	+239.0	+79.4	+175	+347.0
-18.9	20.0	-4	+24.8	+13.3	+56	+132.8	+46.7	+116	+240.8	+80.0	+176	+348.8
-18.3					+57		+47.2	+117			+177	+350.6
-17.8	18.9	-2			I							+352.4
-17.2										+81.7		+354.2
-16.7         +2         +35.6         +16.7         +62         +143.6         +50.0         +122         +251.6         +83.3         +182           -16.1         +3         +35.4         +17.2         +63         +145.4         +50.6         +123         +253.4         +83.9         +183           -15.6         +4         +39.2         +17.8         +64         +147.2         +51.1         +124         +255.2         +84.4         +184           -15.0         +5         +41.0         +18.3         +65         +149.0         +51.7         +125         +257.0         +85.0         +185           -14.4         +6         +42.8         +18.9         +66         +150.8         +52.2         +126         +258.8         +85.6         +186           -13.9         +7         +44.6         +19.4         +67         +152.6         +52.8         +127         +260.6         +86.1         +187           -13.3         +8         +46.4         +20.0         +68         +154.4         +53.3         +128         +262.4         +86.7         +188           -12.8         +9         +48.2         +20.6         +69         +156.2         +53.9         <					1							+356.0
-16.1         +3         +35.4         +17.2         +63         +145.4         +50.6         +123         +253.4         +83.9         +183           -15.6         +4         +39.2         +17.8         +64         +147.2         +51.1         +124         +255.2         +84.4         +184           -15.0         +5         +41.0         +18.3         +65         +149.0         +51.7         +125         +257.0         +85.0         +185           -14.4         +6         +42.8         +18.9         +66         +150.8         +52.2         +126         +258.8         +85.6         +186           -13.9         +7         +44.6         +19.4         +67         +152.6         +52.8         +127         +260.6         +86.1         +187           -13.3         +8         +46.4         +20.0         +68         +154.4         +53.3         +128         +262.4         +86.7         +188           -12.8         +9         +48.2         +20.6         +69         +156.2         +53.9         +129         +264.2         +87.2         +189           -12.2         +10         +50.0         +21.1         +70         +158.0         +54.4					1							+357.8
-15.6         +4         +39.2         +17.8         +64         +147.2         +51.1         +124         +255.2         +84.4         +184           -15.0         +5         +41.0         +18.3         +65         +149.0         +51.7         +125         +257.0         +85.0         +185           -14.4         +6         +42.8         +18.9         +66         +150.8         +52.2         +126         +258.8         +85.6         +186           -13.9         +7         +44.6         +19.4         +67         +152.6         +52.8         +127         +260.6         +86.1         +187           -13.3         +8         +46.4         +20.0         +68         +154.4         +53.3         +128         +262.4         +86.7         +188           -12.8         +9         +48.2         +20.6         +69         +156.2         +53.9         +129         +264.2         +87.2         +189           -12.2         +10         +50.0         +21.1         +70         +158.0         +54.4         +130         +266.0         +87.8         +190           -11.7         +11         +51.8         +21.7         +71         +158.0         +54.4					1							+359.6
-15.0					1							+361.4
-14.4       +6       +42.8       +18.9       +66       +150.8       +52.2       +126       +258.8       +85.6       +186         -13.9       +7       +44.6       +19.4       +67       +152.6       +52.8       +127       +260.6       +86.1       +187         -13.3       +8       +46.4       +20.0       +68       +154.4       +53.3       +128       +262.4       +86.7       +188         -12.8       +9       +48.2       +20.6       +69       +156.2       +53.9       +129       +264.2       +87.2       +189         -12.2       +10       +50.0       +21.1       +70       +158.0       +54.4       +130       +266.0       +87.8       +190         -11.7       +11       +51.8       +21.7       +71       +159.8       +55.0       +131       +267.8       +88.3       +191         -11.1       +12       +53.6       +22.2       +72       +161.6       +55.6       +132       +269.6       +88.9       +192         -10.6       +13       +55.4       +22.8       +73       +163.4       +56.1       +133       +271.4       +89.4       +193         -10.0       +14       +57.2												+363.2
-13.9         +7         +44.6         +19.4         +67         +152.6         +52.8         +127         +260.6         +86.1         +187           -13.3         +8         +46.4         +20.0         +68         +154.4         +53.3         +128         +262.4         +86.7         +188           -12.8         +9         +48.2         +20.6         +69         +156.2         +53.9         +129         +264.2         +87.2         +189           -12.2         +10         +50.0         +21.1         +70         +158.0         +54.4         +130         +266.0         +87.8         +190           -11.7         +11         +51.8         +21.7         +71         +159.8         +55.0         +131         +266.0         +87.8         +191           -11.1         +12         +53.6         +22.2         +72         +161.6         +55.6         +132         +269.6         +88.9         +192           -10.6         +13         +55.4         +22.8         +73         +163.4         +56.1         +133         +271.4         +89.4         +193           -10.0         +14         +57.2         +23.3         +74         +165.2         +56.7					1							+365.0
-13.3         +8         +46.4         +20.0         +68         +154.4         +53.3         +128         +262.4         +86.7         +188           -12.8         +9         +48.2         +20.6         +69         +156.2         +53.9         +129         +264.2         +87.2         +189           -12.2         +10         +50.0         +21.1         +70         +158.0         +54.4         +130         +266.0         +87.8         +190           -11.7         +11         +51.8         +21.7         +71         +159.8         +55.0         +131         +266.0         +87.8         +191           -11.1         +12         +53.6         +22.2         +72         +161.6         +55.6         +132         +269.6         +88.9         +192           -10.6         +13         +55.4         +22.8         +73         +163.4         +56.1         +133         +271.4         +89.4         +193           -10.0         +14         +57.2         +23.3         +74         +165.2         +56.7         +134         +273.2         +90.0         +194           -9.4         +15         +59.0         +23.9         +75         +167.0         +57.2					1							+366.8 +368.6
-12.8         +9         +48.2         +20.6         +69         +156.2         +53.9         +129         +264.2         +87.2         +189           -12.2         +10         +50.0         +21.1         +70         +158.0         +54.4         +130         +266.0         +87.8         +190           -11.7         +11         +51.8         +21.7         +71         +159.8         +55.0         +131         +267.8         +88.3         +191           -11.1         +12         +53.6         +22.2         +72         +161.6         +55.6         +132         +269.6         +88.9         +192           -10.6         +13         +55.4         +22.8         +73         +163.4         +56.1         +133         +271.4         +89.4         +193           -10.0         +14         +57.2         +23.3         +74         +165.2         +56.7         +134         +273.2         +90.0         +194           -9.4         +15         +59.0         +23.9         +75         +167.0         +57.2         +135         +275.0         +90.6         +195           -8.9         +16         +60.8         +24.4         +76         +168.8         +57.8					I							+368.6
-12.2         +10         +50.0         +21.1         +70         +158.0         +54.4         +130         +266.0         +87.8         +190           -11.7         +11         +51.8         +21.7         +71         +159.8         +55.0         +131         +267.8         +88.3         +191           -11.1         +12         +53.6         +22.2         +72         +161.6         +55.6         +132         +269.6         +88.9         +192           -10.6         +13         +55.4         +22.8         +73         +163.4         +56.1         +133         +271.4         +89.4         +193           -10.0         +14         +57.2         +23.3         +74         +165.2         +56.7         +134         +273.2         +90.0         +194           -9.4         +15         +59.0         +23.9         +75         +167.0         +57.2         +135         +275.0         +90.6         +195           -8.9         +16         +60.8         +24.4         +76         +168.8         +57.8         +136         +276.8         +91.1         +196           -8.3         +17         +62.6         +25.0         +77         +170.6         +58.3					1							+370.4
-11.7         +11         +51.8         +21.7         +71         +159.8         +55.0         +131         +267.8         +88.3         +191           -11.1         +12         +53.6         +22.2         +72         +161.6         +55.6         +132         +269.6         +88.9         +192           -10.6         +13         +55.4         +22.8         +73         +163.4         +56.1         +133         +271.4         +89.4         +193           -10.0         +14         +57.2         +23.3         +74         +165.2         +56.7         +134         +273.2         +90.0         +194           -9.4         +15         +59.0         +23.9         +75         +167.0         +57.2         +135         +275.0         +90.6         +195           -8.9         +16         +60.8         +24.4         +76         +168.8         +57.8         +136         +276.8         +91.1         +196           -8.3         +17         +62.6         +25.0         +77         +170.6         +58.3         +137         +278.6         +91.7         +197           -7.8         +18         +64.4         +25.6         +78         +172.4         +58.9												+372.2
-11.1         +12         +53.6         +22.2         +72         +161.6         +55.6         +132         +269.6         +88.9         +192           -10.6         +13         +55.4         +22.8         +73         +163.4         +56.1         +133         +271.4         +89.4         +193           -10.0         +14         +57.2         +23.3         +74         +165.2         +56.7         +134         +273.2         +90.0         +194           -9.4         +15         +59.0         +23.9         +75         +167.0         +57.2         +135         +275.0         +90.6         +195           -8.9         +16         +60.8         +24.4         +76         +168.8         +57.8         +136         +276.8         +91.1         +196           -8.3         +17         +62.6         +25.0         +77         +170.6         +58.3         +137         +278.6         +91.7         +197           -7.8         +18         +64.4         +25.6         +78         +172.4         +58.9         +138         +280.4         +92.2         +198					I							+374.0
-10.6     +13     +55.4     +22.8     +73     +163.4     +56.1     +133     +271.4     +89.4     +193       -10.0     +14     +57.2     +23.3     +74     +165.2     +56.7     +134     +273.2     +90.0     +194       -9.4     +15     +59.0     +23.9     +75     +167.0     +57.2     +135     +275.0     +90.6     +195       -8.9     +16     +60.8     +24.4     +76     +168.8     +57.8     +136     +276.8     +91.1     +196       -8.3     +17     +62.6     +25.0     +77     +170.6     +58.3     +137     +278.6     +91.7     +197       -7.8     +18     +64.4     +25.6     +78     +172.4     +58.9     +138     +280.4     +92.2     +198					1							+377.6
-10.0         +14         +57.2         +23.3         +74         +165.2         +56.7         +134         +273.2         +90.0         +194           -9.4         +15         +59.0         +23.9         +75         +167.0         +57.2         +135         +275.0         +90.6         +195           -8.9         +16         +60.8         +24.4         +76         +168.8         +57.8         +136         +276.8         +91.1         +196           -8.3         +17         +62.6         +25.0         +77         +170.6         +58.3         +137         +278.6         +91.7         +197           -7.8         +18         +64.4         +25.6         +78         +172.4         +58.9         +138         +280.4         +92.2         +198												+377.0
-9.4     +15     +59.0     +23.9     +75     +167.0     +57.2     +135     +275.0     +90.6     +195       -8.9     +16     +60.8     +24.4     +76     +168.8     +57.8     +136     +276.8     +91.1     +196       -8.3     +17     +62.6     +25.0     +77     +170.6     +58.3     +137     +278.6     +91.7     +197       -7.8     +18     +64.4     +25.6     +78     +172.4     +58.9     +138     +280.4     +92.2     +198												+381.2
-8.9     +16     +60.8     +24.4     +76     +168.8     +57.8     +136     +276.8     +91.1     +196       -8.3     +17     +62.6     +25.0     +77     +170.6     +58.3     +137     +278.6     +91.7     +197       -7.8     +18     +64.4     +25.6     +78     +172.4     +58.9     +138     +280.4     +92.2     +198												+383.0
-8.3     +17     +62.6     +25.0     +77     +170.6     +58.3     +137     +278.6     +91.7     +197       -7.8     +18     +64.4     +25.6     +78     +172.4     +58.9     +138     +280.4     +92.2     +198					I							+384.8
-7.8 +18 +64.4 +25.6 +78 +172.4 +58.9 +138 +280.4 +92.2 +198												+386.6
					I							+388.4
■ -/.2   +19   +66.2 ■ +26.1   +/9   +1/4.2 ■ +59.4   +139   +282.2 ■ +92.8   +199	-7.2	+19	+66.2	+26.1	+79	+174.2	+59.4	+139	+282.2	+92.8	+199	+390.2

Reprinted by permission from 1972 ASHRAE Handbook of Fundamentals.

## Table 30.

## Conversion Factors (constant)

Water

500 = 8.33 lbs./gal. x 60 min, – (Converts GPM to lbs./hr.)

Air

4.5 = 60 min 13.35 Cu. Ft./lb. – (Converts CFM to lbs./hr.) 1.08 = 4.5 x 0.241 BTU/lb./°F. – (lbs./hr. x Sp. Ht. of Air)

 $0.68 = 4.5 \times 1054.3 \text{ BTU/lb.}$ 7000 gr/lb.

 (4.5 combined with heat of vaporization of water at 70°F. and grains per pound of water)

Water Heating, Cooling & Heat Reclaim Coils, Water Chillers, Condensers, etc.

Q = 500 x GPM x  $T\Delta = BTU/hr$ .  $\Delta T = Q$ 

500 x GPM

For brines,  $Q = 500 \times GPM \times T \times \Delta Sp. Ht. \times Sp. Gr. of Brine)$ 

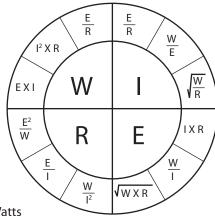
### Properties of Water at 39.2 °F.

Density of Water  $= 62.4 \, lbs./Cu. \, Ft.$ Specific Heat of Water  $= 1 \, BTU/lb./^{\circ}F.$ 

Latent Heat of = 970 BTU/lb. at 212°F. & Atm.
Vaporization = 1054.3 BTU/lb. at 70°F.
Specific Heat of Ice = 0.5 BTU/lb./°F.

Latent Heat of Fusion = 144 BTU/lb.
1 Gallon of Water = 8.33 lbs.
1 Pound of Water = 7000 Grains

Table 31.
Single Phase Loads
Ohm's Law for direct current



W = Watts

I = Current (Amperes)

E = Electromotive Force (Volts)

R = Resistance (Ohms)

To obtain any values in the center circle, for Direct or Alternating Current, perform the operation indicated in one segment of the adjacent outer circle.

Air Coils

Q Sensible =  $1.08 \times CFM \times T\Delta = BTU/hr$ . Q Latent =  $0.68 \times CFM \times St\Delta = BTU/hr$ .

Q Total =  $4.5 \times CFM \times H\Delta = BTU/hr$ .

lb./hr. Condensate  $= \underbrace{4.5 \times \text{CFM x}}_{7000 \text{ grains/lb}} \underbrace{\text{2H Grains}}_{1000 \text{ grains/lb}}$ 

SHR Sensible Heat Ratio = Q Sensible

Q Total

**Heat Transmission** 

Q Total = U x A Surface x  $\top \Delta$  = BTU/hr.

Product

Sensible Heat in BTU/hr. = lbs/hr. x Sp. Ht. x T  $\Delta$  Latent Heat in BTU/hr. = lbs/hr. x Lt. Ht. in Btu/lb. Heat of Resp. in BTU/hr . = lbs x Heat or Respiration

in BTU/lb./hr.

All conversion factors used in standard calculations must be corrected for other than standard properties

#### Nomenclature

Q = Heat Flow in BTU/hr.

 $T = Temperature in \circ F. ( T_{\Delta} temp. diff.)$ 

A = Area in Sq. Ft.

U = Coef. of Heat Transfer in BTU/hr./Sq.Ft./°F.

H = Total heat of air at wet bulb temp. BTU/lb.

ΔH = Enthalpy difference between entering & leaving air SH = Specific humidity in grains of moisture/lb. of dry air

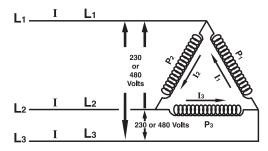
(  $\triangle H =$ Specific humidity difference for entering and leaving air)

CFM = Cu. Ft./min. GPM = Gal/min.

## 3 Phase Delta Loads

## 3 @ Balanced Loads = $P_1 + P_2 + P_3$

Total Line Current = Total Power (Balanced Load)



If the phase are unbalanced, each of the phase will differ from the others:

FORMULAE: 
$$I_{L1} = \sqrt[4]{\frac{1}{3}} I_{1}^{2} + (I_{1} \times I_{2})$$
 
$$I_{L2} = \sqrt[4]{\frac{1}{3}} I_{3}^{2} + (I_{2} \times I_{3})$$
 
$$I_{L3} = \sqrt[4]{\frac{1}{3}} I_{1}^{2} + (I_{1} \times I_{3})$$

Table 32. English Conversion Factors & Data

Table 33. English to Metric Conversion Factors

To Convert Measurements						
From	То	Multiply By				
Cubic Feet	Cubic Inches	1728				
Cubic Inches	Cubic Feet	0.00058				
Cubic Feet	Gallons	7.48				
Gallons	Cubic Feet	0.1337				
Cubic Inches	Gallons	0.00433				
Gallons	Cubic Inches	231				
Barrels	Gallons	42				
Gallons	Barrels	0.0238				
Imperial Gallons	U.S. Gallons	1.2009				
U.S. Gallons	Imperial Gallons	0.8326				
Feet	Inches	12				
Inches	Feet	0.0833				
Square Feet	Square Inches	144				
Square Inches	Square Feet	0.00695				
Short Tons	Pounds 2000					
Liters	U.S. Gallons	0.2642				

To Convert Measurements						
From	То	Multiply By				
Cubic Feet	Cubic Centimeters	28317				
Cubic Inches	Cubic Centimeters	16.387				
Cubic Feet	Liters	28.32				
Gallons	Liters	3.7854				
Cubic Inches	Liters	0.0164				
Gallons	Cubic Centimeters	3785.4				
Barrels	Cubic Meters	1.0551				
Imperial Gallons	Cubic Meters	0.0045461				
U.S. Gallons	Cubic Meters	0.0037854				
Feet	Meters	0.3048				
Inches	Meters	0.0254				
Square Feet	Square Meters	0.0929				
Square Inches	Square Centimeters	6.452				
Ton (Short, 2000lb.)	Kilograms	907.2				
Liter	Cubic Meter	0.0001				
Pounds	Kilograms	0.45359				

To Convert Pressure (at 32°F.)						
From	То	Multiply By				
Inches of Water	Pounds per Sq. Inch	0.03612				
Pounds per Sq. Inch	Inches of Water	27.866				
Feet of Water	Pounds of Sq. Inch	0.4334				
Pounds per Sq. Inch	Feet of Water	2.307				
Inches of Mercury	Pounds per Sq. Inch	0.4912				
Pounds per Sq. Inch	Inches of Mercury	2.036				
Atmospheres	Pounds per Sq. Inch	14.696				
Pounds per Sq. Inch	Atmosphere	0.06804				

To Convert Pressure (at 32°F.)						
From	То	Multiply By				
Inches of Water	Newton/Sq. Meter	249.082				
Pounds per Sq. Inch	Newton/Sq. Meter	6894.8				
Feet of Water	Newton/Sq. Meter	2988.98				
Pounds per Sq. Inch	Kilograms/Sq. Cent.	0.07031				
Inches of Mercury	Newton/Sq. Meter	3386.4				
Pounds per Sq. Inch	Dyne/Sq. Cent.	68948				
Atmospheres	Newton/Sq. Meter	101325				
Pascal	Newton/Sq. Meter	1				

To Convert Power						
From	То	Multiply By				
Horsepower	Metric Horsepower	1.014				
Horsepower	Ft./Pounds per Min.	33000				
Horsepower	Kilowatts	0.746				
Kilowatts	Horsepower	1.3404				
British Thermal Units	Foot/Pounds	778.177				
Foot/Pounds	British Thermal Units	0.001285				
British Thermal Units	Horsepower Hours	0.0003927				
Horsepower Hours	British Thermal Units	2544.1				
British Thermal Units	Kilowatt Hours	0.0002928				
Kilowatt	British Thermal Units	3415				
Watt Hour	British Thermal Units	3.415				

To Convert Power						
From	То	Multiply By				
Horsepower	Watt	745.7				
British Thermal Units	Joule	1054.35				
Foot – Pounds	Joule	1.3558				
British Thermal Units	Calorie	252.0				
British Thermal Units	Watt Second	1054.35				
Watt – Second	Joule	1				
Calorie	Joule	4.184				
Watt Hours	Joule	3600				
Kilocalorie/Minute	Watt	69.73				
Ton (Refrigerated)	Watt	3516.8				
BTU/Hour	Watt	0.29288				
BTU/In/Hr. Ft. <sup>2</sup> °F.	Watt/Meter °K.	0.14413				
BTU/Hr. at 10°F. T.D.	Kcal/Hr. at 6°C. T.D.	0.252				
BTU/Hr. at 15°F. T.D.	Kcal/Hr. at 8°C. T.D.	0.252				
	•					

Volume – Weight Conversions	Wt. lbs.
1 Cubic Foot of Water	62.4*
1 Cubic Inch of Water	0.0361*
1 Gallon of Water	8.33*
1 Cubic Foot of Air	0.075†
1 Cubic inch of Steel	0.284
1 Cubic Foot of Brick (Building)	112-120
1 Cubic Foot of Concrete	120-140
1 Cubic Foot of Earth	70-120
* at 32°F.	
† at 70°F. and 29.92" Hg.	

Volume – Weight Conversions	Wt. Kilograms
1 Cubic Foot of Water	28.3*
1 Cubic Inch of Water	0.0164*
1 Gallon of Water	3.788*
1 Cubic Foot of Air	0.034†
1 Cubic inch of Steel	0.1288
1 Cubic Foot of Brick (Building)	51-54
1 Cubic Foot of Concrete	54-64
1 Cubic Foot of Earth	32-54
* at 32°F.	
† at 70°F. and 29.92" Hg.	

## Use of the Psychrometric Chart

From two known properties of air, its condition can be located on the Psychrometric chart and all remaining properties can then be found by reading the appropriate scale.

Figure 1 Illustrates a condition plotted at the intersection of its dry bulb and wet bulb temperatures. The dry bulb temperature is represented on the chart by the vertical lines with its scale across the bottom. The wet bulb temperature is read along the saturation line and is represented on the chart by the solid diagonal lines. Enthalpy at a saturation, for a given wet bulb temperature is read from the diagonal scale at the left using the diagonal lines extending from the saturation line.

Figure 2 Illustrates a condition plotted at the intersection of its dry bulb temperature and relative humidity. Relative humidity is represented on the chart by the curved lines which are marked in percent relative humidity.

Figure 3 Illustrates a condition plotted at the intersection of its dry bulb and dew point temperatures. The dew point temperature is read along the saturation line at the intersection of the Horizontal Humidity line. The value of the specific humidity is read from the scales at the right in either pounds or grains of moisture per pound of dry air by selecting the appropriate scale.

Figure 4 Illustrates the determination of specific volume from the chart. Specific volume is represented by the broken diagonal lines marked in cubic feet per pound of dry air. Intermediate points are read by interpolation between the lines.

Figure 5 Illustrates the use of sensible heat factor to determine the air conditions required to satisfy a specified space temperature and load conditions. The sensible heat factor is the ratio of internal sensible heat to internal total heat load of the space being conditioned. A straight line from the sensible heat factor scale through the circled point of the chart to the slope line from the space condition point to the saturation line. Air supplied to the space at any temperature condition located on the ratio line (and in the proper volume) will satisfy the room load.

Example — Using the point which is circled on the Psychrometric Chart, the following values are obtained:

,	
Dry Bulb Temperature	80.0°F.
Wet Bulb Temperature	67.0°F.
Dew Point Temperature	60.3°F.
Relative Humidity	51.1%
Specific Humidity	70.1
A) 0.01115 lbs./lb. dry air	$= \frac{78.1}{7000} SR/lb dry air$
B) 78.1 grains/lb. dry air	7000
Enthalpy at saturation	31.62 BTU/lb. dry air
Specific Volume	13.83 Cu. Ft./lb. dry air

Figure 6 ... \*Air Conditioned Process

- Cooling and Dehumidification A decrease in both dry bulb and specific humidity represented by a line sloping downward and to the left. Total heat content (both sensible and latent heat) is decreased.
- Sensible Cooling A decrease in dry bulb and sensible heat content represented by a horizontal line directed to the loft

- along the constant specific humidity line. Specific humidity and dew point remain constant.
- Evaporating Cooling (Air passed through spray water or wetted surface at wet bulb temperature) – A decrease in dry bulb (reduced sensible heat content) and an increase in dew point and specific humidity (increased latent heat content) represented by a line sloping upward and to the left following a constant wet bulb line – no change in total heat content.
- Humidification An increase in the specific humidity as a result of moisture added, represented by a line directed upward.
- Heating and Humidification An increase in both sensible heat and specific humidity, represented by a line sloping upward and to the right.
- Sensible Heating An increase in dry bulb and sensible heat content, represented by a horizontal line directed to the right along the constant specific humidity line, Specific humidity and dew point remain constant.
- Chemical Drying (Air passed through a chemical drying agent) – A decrease in dew point and specific humidity, represented by a line sloping downward and to the right.
- Dehumidification a decrease in the specific humidity as a result of removing moisture, represented by a line directed downward.

### **Definitions**

Dry Bulb Temperature — The temperature indicated by a thermometer, not affected by the water vapor content air.

Wet Bulb Temperature — The temperature of air indicated by a wet bulb thermometer; the temperature at which water, by evaporating into air, can bring the air to saturation adiabatically at the same temperature.

Dew Point Temperature — The temperature to which water vapor in air must be reduced to produce condensation of the moisture contained therein.

Relative Humidity — The ratio of actual vapor pressure in the air to the vapor pressure of saturated air at the same dry bulb temperature.

Specific Humidity (Moisture Content of Humidity Ratio) — The weight of water vapor per pound of dry air.

Sensible Heat — Heat which when added or subtracted from the air changes only its temperature with no effect on specific humidity.

Latent Heat — Heat which effects a change of state without affecting temperature, as in evaporating or condensing moisture.

Enthalpy (Total Heat) — The sum of sensible and latent heat. In the chart, enthalpy represents units of total heat content above an arbitrary base in terms of BTU per pound of dry air.

Specific Volume — Volume per unit of weight, the reciprocal of density, in terms of cubic feet per pound of dry air.

Sensible Heat Factor — The ratio of internal sensible heat to internal total heat load.

Ratio Line — The line extending from the space condition to the saturation line at a slope determined by the sensible heat factor.

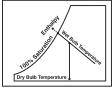


Fig 1 — Dry Bulb and Wet Bulb




Fig 2 — Dry Bulb and Relative Humidity




Fig 3 — Dry Bulb and Dew Point

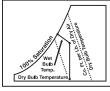


Fig 4 — Specific Volume

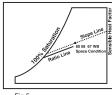


Fig 5 — Sensible Heat Factor

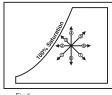
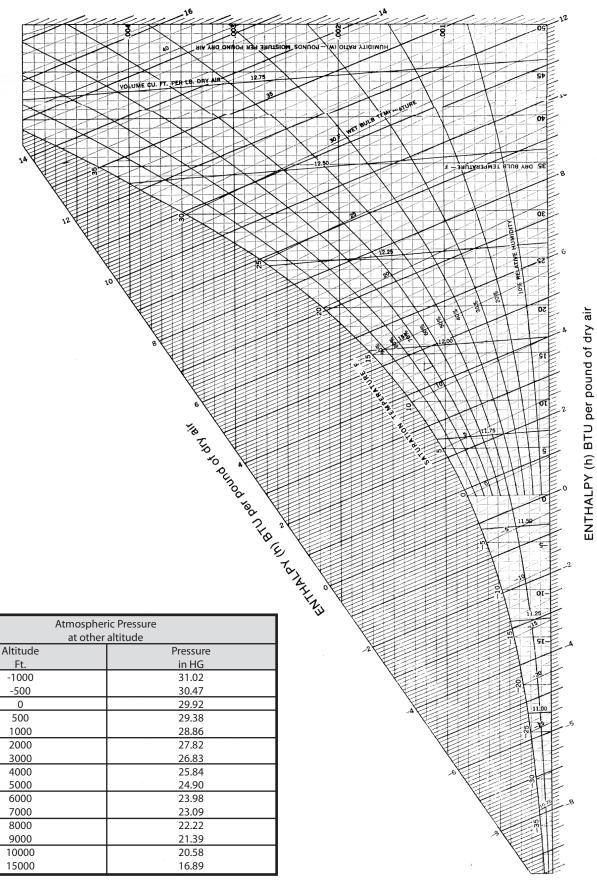
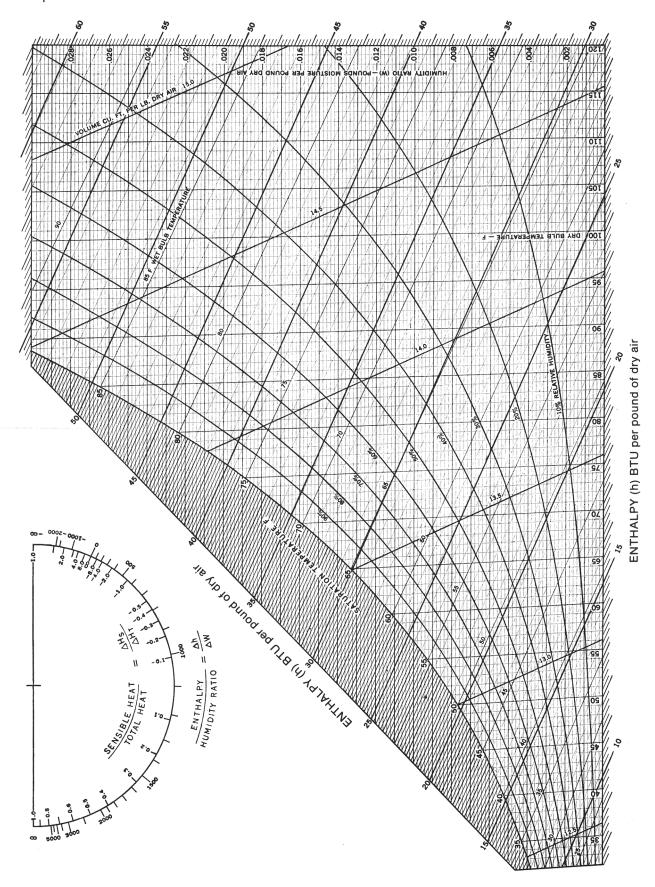


Fig 6 — Air Conditioning Process \* (See Above)



Courtesy of ASHRAE — Reproduced by permission.



## Glossary of Refrigeration Terms

- Accumulator a shell placed in suction line for separating liquid refrigerant entrained in suction gas.
- Air Changes the amount of air leakage is sometimes computed by assuming a certain number of air changers per hour for each room, the number of changes assumed being dependent upon the type, use and location of the room.
- Air Cooler, Forced Circulation a factory-made encased assembly of elements by which heat is transferred from air to evaporating refrigerant.
- Ambient Air generally speaking, the air surrounding an object. In a domestic or commercial refrigerating system having an air-cooled condenser, the temperature of the air entering the condenser.
- Back Pressure loose terminology for suction pressure of refrigeration vapor in a system.
- British Thermal Unit (BTU) heat required to produce a temperature rise of 1 degree Fahrenheit in 1 lb. of water. The mean BTU is 1/180 of the energy required to heat water from 32°F. to 212°F.
- Change of Air introduction of new, cleansed or recirculated air to conditioned space, measured by the number of complete changes per unit time.
- Chill to apply refrigeration moderately, as to meats, without freezing.
- Chilling Room room where animal carcasses are cooled after dressing prior to cold storage.
- 10. Comfort Air Conditioning the simultaneous control of all, or at least the first three, of the following factors affecting the physical and chemical conditions of the atmosphere within a structure for the purpose of human comfort; temperature, humidity, motion, distribution, dust, bacteria, odors, toxic gasses and ionization, most of which affect in greater or lesser degree human health or comfort.
- 11. Comfort Cooling refrigeration for comfort as opposed to refrigeration for storage or manufacture.
- 12. Defrosting Cycle a refrigeration cycle which permits cooling unit to defrost during off period.
- 13. Dehumidification the conservation of water vapor from air by cooling below the dew point or removal of water vapor from air by chemical or physical methods.
- 14. Dehydration the removal of water vapor from air by the use of absorbing materials. (2) The removal of water from stored goods.
- 15. Dew Point temperature at which condensation starts if moist air is cooled at constant pressure with no loss or gain of moisture during the cooling process.
- 16. Differential (of a control) the difference between cut-in and cut-out temperature or pressure.
- 17. Dry Bulb Temperature temperature measured by ordinary thermometer (term used only to distinguish from wet-bulb temperature).
- 18. Duct a conduit or tube used for conveying air or other gas.
- Évaporator the part of a system in which refrigerant liquid is vaporizing to produce refrigerant.
- 20. External Equalizer in a thermostatic expansion valve, a tube connection from the chamber containing the evaporation pressure-actuated element of the valve to the outlet or the evaporator coil. A device to compensate for excessive pressure drop throughout the coil.
- 21. Flash Gas the gas resulting from the instantaneous evaporation
  - of refrigerant in a pressure-reducing device to cool the refrigerant to the evaporations temperature obtained at the reduces pressure.

- 22. Flooded System system in which only part of the refrigerant passing over the heat transfer surface is evaporated, and the portion not evaporated is separated from the vapor and recirculated. In commercial systems, one controlled by a float valve.
- 23. Frost Back the flooding of liquid from an evaporator into the suction line accompanied by frost formation in suction line in most cases.
- Head Pressure operating pressure measured in the discharge line at the outlet from the compressor.
- 25. Heat Exchanger apparatus in which heat is exchanged from one fluid to another through a partition.
- 26. Heat, Latent heat characterized by change of state of the substance concerned, for a given pressure and always at a constant temperature for a pure substance, i.e., heat of vaporization or fusion.
- High Side parts of refrigerating system under condenser pressure.
- 28. infiltration air flowing inward as through a wall, leak, etc.
- 29. Liquid Line the tube or pipe carrying the refrigerant liquid from the condenser or receiver of a refrigerating system to a pressure-reducing device.
- Low Side parts of a refrigerating system under evaporator pressure.
- 31. Pressure Drop loss in pressure, as from one end of a refrigerant line to the other, due to friction, etc.
- 32. Refrigerating System a combination of inter-connected refrigerant-containing parts in which a refrigerant is circulated for the purpose of extracting heat.
- 33. Respiration production of CO2 and the heat by ripening of perishables in storage.
- 34. Return Air air returned from conditioned or refrigerated space.
- 35. Sensible Heat heat which is associated with a change in temperature; specific heat x change of temperature; in contrast to a heat interchange in which a change of state (latent heat) occurs.
- 36. Specific Heat energy per unit of mass required to produce one degree rise in temperature, usually BTU per lb. degree F. numerically equal to cal. per gram degree C.
- 37. Standard Air air weighing 0.075 lb. per cu. ft. which is closely air at 68°F. dry bulb and 50% relative humidity at barometric pressure of 29.92 in. of mercury of approximately dry air at 70°F. at the same pressure.
- 38. Suction line the tube or pipe which carries the refrigerant vapor from the evaporator to the compressor inlet.
- 39. Superheat temperature of vapor above its saturation temperature at that pressure.
- Temperature, Wet-Bulb equilibrium temperature of water evaporating into air when the latent heat of vaporization is supplied by the sensible heat of air.
- 41. Thermal Valve a valve controlled by a thermally responsive element, for example, a thermostatic expansion valve which is usually responsive to suction or evaporator temperature.
- Throw the distance air will carry, measured along the axis of an air stream from the supply opening to the position, is the stream at which air motion reduces to 50 fpm.
- 43. Ton of Refrigeration a rate of heat interchange of 12,000 BTU per hour; 200 BTU per min.
- 44. Unit Cooler adapted from unit heater to cover any cooling element of condensed physical proportions and large surface generally equipped with fan.

## **Quick Selection Guide**

BTUH Load											
+35 Room +30 Room 0 Room -10 room -20 Roo						om					
	Floor	Usag	ge	Usag	Usage		Usage Usage		je	e Usage	
Dimension	Sq. Ft.	Avg.	Heavy	Avg.	Heavy	Avg.	Heavy	Avg.	Heavy	Avg.	Hea
6x6x8	36	4750	6389	4488	6037	4583	6505	4929	7041	5274	757
6x8x8	48	5417	7274	5119	6974	5225	7407	5630	8028	6034	864
6x10x8	60	6055	8100	5722	7655	5806	8213	6265	8911	6725	96
8x8x8	64	6188	8291	5848	7835	5934	8410	6405	9127	6876	98
8x10x8	80	6954	9269	6572	8759	6631	9363	7165	10169	7699	109
8x12x8	96	7669	10174	7247	9614	7273	10234	7867	11123	8461	120
8x14x8	112	8366	11045	7905	10437	7922	11092	8575	12059	9227	130
8x16x8	128	9051	11888	8553	11234	8528	11890	9237	12933	9946	139
8x18x8	144	9748	12732	9212	12032	9169	12732	9936	13852	10702	149
8x20x8	160	10419	13548	9846	12803	9755	13490	10576	14682	11397	158
8x22x8	176	11540	14807	10905	13992	10817	14715	11692	15977	12567	172
8x24x8	192	12224	15622	11522	14763	11386	15439	12314	16769	13242	180
8x26x8	208	12874	16398	12166	15496	11976	16176	12955	17573	13935	189
8x28x8	224	13519	17163	12775	16219	12530	16873	13562	18336	14594	197
8x30x8	240	14187	17103	13407	16960	13108	17587	14191	19115	15274	206
8x32x8	256	14824	18694	14009	17666	13653	18264	14786	19855	15920	214
10x10x8	100	7789	10339	7361	9770	7386	10401	7990	11304	8594	122
10x12x8	120	8626	11385	8152	10759	8138	11405	8809	12401	9481	133
10x14x8	140	9439	12384	8920	11703	8887	12405	9626	13493	10365	145
10x16x8	160	10250	13379	9686	12643	9577	13311	10379	14484	11182	156
10x18x8	180	11049	14349	10441	13560	10279	14216	11144	15472	12009	167
10x20x8	200	11838	15299	11187	14458	10279	15070	11868	16405	12794	177
10x24x8	240	13391	17180	12654	16207	12751	17231	13796	18721	14842	202
10x24x8	280	14891	18922	14072	17881	14043	18844	15205	20482	16367	202
12x12x8	144	10038	13021	9486	12305	8991	12553	9739	13655	10486	147
12x14x8	168	10038	14155	10353	13376	10235	14052	11055	15251	11875	164
12x16x8	192	11886	15284	11232	14443	110233	15082	11919	16375	12810	176
12x18x8	216	12775	16359	12072	15459	11807	16080	12767	17464	13726	188
12x20x8	240	13681	17440	12072	16481	12573	17052	13599	18524	14626	199
12x22x8	264	14549	18474	13749	17458	13299	17032	14392	19541		210
14x14x8	196	11993	15423	11333	14575	11126	15216	12024	16521	15485 12923	178
				1				I			
14x16x8	224	13013	16656	12297	15740	11995	16338	12971	17745	13946	191
14x20x8	280	15011	19042	14185	17795	13687	18487	14811	20088	15935	216
14x24x8	336	16969	21347	16036	21073	15330	20539	16598	22324	17866	241
16x16x8	256	14148	18019	13370	17028	12939	17550	13998	19067	15056	205
16x20x8	320	16349	20631	15450	19496	14777	19873	15996	21598	17215	233
16x24x8	374	18506	23157	17488	21883	16563	22093	17938	24017	19313	259
18x18x8	324	16476	20782	15570	19639	14864	19989	16090	21724	17317	234
18x20x8	360	18128	22644	17131	21398	16305	21678	17617	23523	18930	253
18x24x8	432	20484	25389	19357	23993	18260	24090	19739	26149	21219	282
20x20x8	400	19470	24145	18340	22817	17386	23019	18790	24982	20194	169
20x24x8	480	21988	27132	20779	25640	19453	25566	21036	27755	22619	299
20x28x8	560	24963	30480	23590	28804	21963	28514	23721	30922	25479	333
20x32x8	640	27480	33340	25969	31506	23954	30909	25884	33529	27813	361
20x36x8	720	29946	36127	28299	34140	25919	33251	28017	36077	30115	389
20x40x8	800	32420	38904	30637	36764	27888	35575	30153	38603	32518	416
24x40x8	960	38694	45735	36565	46878	34681	43023	37368	46538	39939	499
28x40x8	1120	43183	50733	40808	48970	38123	47062	41095	50921	43950	546
32x40x8	1280	48550	56318	45880	55056	42894	51900	46146	56580	49282	606
36x40x8	1440	54344	62804	51355	61626	46254	56259	49872	60781	53194	651
40x40x8	1600	58738	67611	55507	66608	49583	60073	53385	64916	57070	696

<sup>\*</sup>Heavy usage is defined as two times the average air change. Average air changes determined by ASHRAE based on box size for 24 hour period.

## Tips for Quick Selection Guide

### Walk- In Cooler Box Load Parameter

- 1. 95°F. ambient air temperature surrounding box.
- 2. 4" Styrene (R=16.7, K=0.24) walls/ceilling, 6" concrete slab floor.
- 3. Average product load with 5°F. pull down in 24 hours.
- 4. BTUH load based on 16-18 hour compressor run time for 35°F. box (timer recommended) +20 hours for 30°F. box.
- 5. See Table C for adjustment to box load for glass doors.
- 6. For 80°F. ambient temp. surrounding box, deduct 12%.
- 7. For 4" Urethane walls+ceiling, 6" concrete slab floor deduct 12%.
- 8. For 10' ceiling height add 10%.
- 9. For additional BTUH load for product cooling see Table A.

### Walk-In Freezer Box Load Parameters

- 1. 95°F. ambient air temperature surrounding box.
- 2. 4" Urethane (R=25, K=0.16) walls, ceiling + floor.
- 3. Average product load with 10 degree pull down in 24 hours.
- 4. BTUH load based on 18 hour compressor run time.
- 5. See Table C for adjustment to box load for glass doors.6. For 80°F. ambient air temp. surrounding box, deduct 12%.
- 7. For 20 hour compressor run time (light frost load) in lieu of 18 hour run time, deduct 11%
- 8. For 10' ceiling height add 10%
- 9. For additional BTUH load for product freezing, refer to Table D

# Table A Product Cooling Loads for Walk-In Coolers

(24 hour pull down/18 hour compressor operation) 24% safety factor added to loads to allow for service.

Product	Specific Heat Above Freezing	10 Degree Pull down BTUH Load for Indicated Ibs of Product per 24 Hours 500   1000   1500   2000   3000   5000					5000
	rieezing	300	1000	1300	2000	3000	3000
Beef	0.72	240	480	720	960	1440	2400
Pork	0.53	177	353	530	706	1060	1767
Veal & Lamb	0.76	253	506	760	1012	1520	2533
Poultry	0.79	263	526	790	1053	1580	2633
Seafood	0.80	267	533	800	1066	1600	2667
Vegetables	0.92	307	613	920	1226	1840	3067
Bakery Food	0.74	247	494	740	988	1480	2467
Beer	1	333	666	1000	1333	2000	3333

For product pull down greater than 10 degrees, divide pull down temperature by 10. Multiply this number by the BTUH shown on Table A, then add to Box Load

Table B
Meat Cutting/Prep Room Load

(BTU/HR/SQ FT of floor area)

Floor SO FT	Approx. 65% R.H. Room Temp.		
SQFI	55°F.	50°F.	Room Loads based on continuous
100	93	105	operation and includes allowance
200	88	99	for average number of personnel,
300	85	95	processing equipment, etc., with
400	81	90	glass panel in one wall and walls
500	78	87	and ceiling insulated with 3" of
600	75	85	styrene with box located in air
700	72	81	conditioned area. Evaporator
800	69	78	should be low outlet velocity type
900	67	75	to avoid drafts and should be
1000	65	73	selected for continuous operation
1200	62	69	and not less than 30°F. evap. temp.

Table C Glass Door Loads

Box	BTU per		
Temperature	Door		
+35	1060		
+30	960		
0	1730		
-10	1730		
-20	1730		

<sup>\*</sup> Adjusted for 16-18 hour run time. Multiply number of doors times door load above and add to box load.

Table D
Product Freezing Loads for Walk-In Freezers

Product	Spec. I BTU/lb/[	Heat Deg. F.Heat	Latent Temp.	Freezer -10°F. Free	zer Temperature BTUH for Indicated lbs. Prod/Day					
	32 +	32 -	BTU/lb.	(F)	100	300	750	1000	1500	3000
Beef	0.72	0.40	95	29	790	2370	5925	7900	11850	23700
Pork	0.53	0.32	60	28	523	1571	3926	5235	7853	15710
Veal & Lamb	0.76	0.45	100	28	841	2524	6311	8414	12621	25240
Poultry	0.79	0.42	106	27	878	2636	6590	8787	13181	26360
Seafood	0.80	0.43	110	28	906	2719	6797	9063	13595	27190
Vegetables	0.92	0.47	130	30	1053	3159	7898	10530	15795	31590
Bakery Foods	0.74	0.34	53	20	520	1560	3900	5200	7800	15600

Freezing loads based on product entering at 40°F. maximum. For a specific pull down time, the product load BTU/hr. may be adjusted by multiplying the above loads by 24 and dividing by

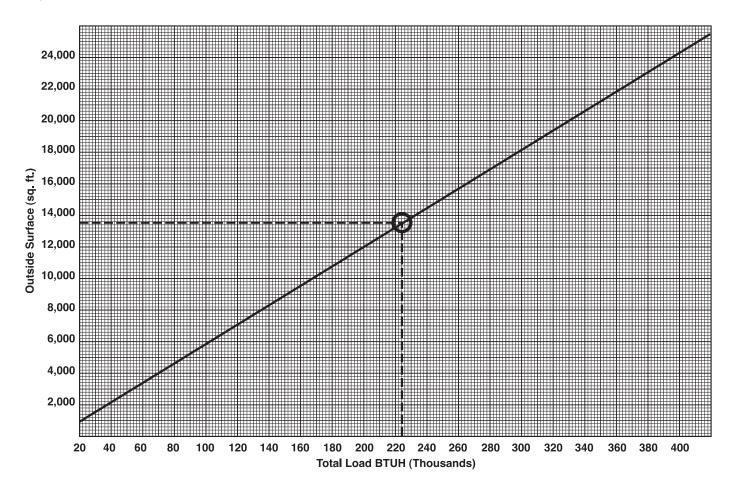
the specific pull down time in hours. To adjust for 0°F. freezer temperature, multiply the above loads by 0.97, and for -20°F. freezer, multiply by 1.04.

## Rapid Load Calculator for Large Coolers and Freezers

Design Conditions: 95°F. ambient; heavy service; 16-hr. compressor running time; average number of lights, motors, and people; product load figured according to accompanying table; product traffic calculated at 30 degree temperature reduction for coolers, 10 degree temperature reduction for freezers.

Note: This calculator will work equally well for coolers and freezers, providing the room is insulated as indicated below:

35°F. cooler-3" polystyrene or equivalent 30°F. cooler-4" polystyrene or equivalent 0°F. cooler-5" polystyrene or equivalent -10°F. cooler-5 1/2" polystyrene or equivalent -20°F. cooler-6" polystyrene or equivalent Example: 100 x 40 x 20' zero °F. freezer. Outside surface totals 13,600 sq. ft. Find 13,600 sq. ft. outside surface line at left of graph. Follow it across to the straight line curve. Then drop down to total load line at bottom of graph. Total load for this example is 224,000 BTUH. Select equipment accordingly.




Material originated by Hugo Smith, consulting editor, Air Conditioning and Refrigeration Business. Reprinted by permission from the April 1968 issue of Air Conditioning and Refrigeration Business. Copyright by Industrial Publishing Co., Division of Pittway Corporation.

Volume- Cu. Ft.	Average Daily Product Loads (lbs.) for Coolers	Average Daily Product Loads (lbs.) for Freezers		
500 - 3,000 3,000 - 4,600 4,600 - 8,100 8,100 - 12,800 12,800 - 16,000 16,000 - 20,000 20,000 - 28,000 28,000 - 40,000 40,000 - 60,000 60,000 - 80,000 80,000 - up	6,200 - 8,000 8,000 - 11,000 11,000 - 17,000 17,000 - 26,000 26,000 - 33,000 33,000 - 40,000 40,000 - 56,000 56,000 - 66,000 66,000 - 110,000 110,000 - up	1,600 - 2,000 2,000 - 2,500 2,500 - 4,000 4,000 - 6,200 6,200 - 7,500 7,500 - 9,500 9,500 - 13,000 13,000 - 17,000 17,000 - 25,000 25,000 - 34,000 34,000 - up		

Since product improvement is a continuing effort, we reserve the right to make changes in specifications without notice.

## Heatcraft Refrigeration Products LLC

2175 West Park Place Blvd • Stone Mountain, GA 30087 Phone: 800.321.1881 • Fax: 770.465.5990 • www.heatcraftrpd.com













Free Manuals Download Website

http://myh66.com

http://usermanuals.us

http://www.somanuals.com

http://www.4manuals.cc

http://www.manual-lib.com

http://www.404manual.com

http://www.luxmanual.com

http://aubethermostatmanual.com

Golf course search by state

http://golfingnear.com

Email search by domain

http://emailbydomain.com

Auto manuals search

http://auto.somanuals.com

TV manuals search

http://tv.somanuals.com