Housings for STT 3000 Series STT250

SMART TEMPERATURE TRANSMITTER

EN0I-6032 01/98

Housing Specifications and Dimensional Drawings

OVERVIEW

Honeywell's STT250 range of Temperature Transmitters can be supplied with a wide variety of enclosures for direct sensor head, 2" pipe or wall mounting. Available materials include Aluminium, Plastic, Cast Iron and 316 Stainless Steel.

Select the most suitable housing for lowest installed cost, lightweight, corrosive environments or for safety approvals - whichever is most important to match your requirements.



- All the housings for direct sensor head mounting include the facilities for spring loading of the STT250 transmitter module at a 33mm pitch (DIN 43729).
- When integral meter is required, choose the pipe or wall (field) mount housing.

For Flame-Proof EEx d applications, choose the Cast Iron housing and ensure that the sensor connection is sealed with an approved flametrap by ordering the sensor assembly with the transmitter and housing.

- For FM or CSA Explosion-Proof applications, choose the Aluminium or 316 SS field mount housing.
- The housings can be supplied with the STT250 transmitter installed by specifying from the STT250 Model Selection Guide included in Sales Specification Sheet EN0I-6031.
- If the temperature transmitter is pipe or wall mounted, a housing can be supplied with a sensor and a terminal block installed for connection to the remote mounted transmitter.
- Order sensor and thermowells for this direct sensor head mounting by referring to Specification ENOI-6033 (non-North America) and 34-44-29-01 (North America).

Housing Specifications (in mm)

Aluminium Direct Head Mount Housing

Suitable for general purpose or Intrinsically Safe applications. Dimensions shown in Fig. 1. Housing entry length = 41 mm

Material: LM24 Aluminium die casting.

Sensor entry: 1/2"NPT

Cable / conduit entry: 1/2"NPT or

M20x1.5.

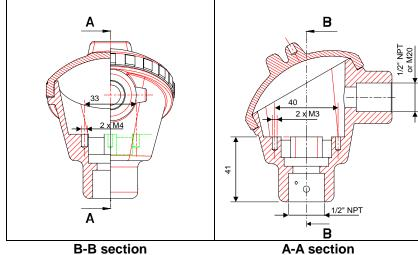
Weight: 0.3kg (0.7 lb)

Paint cover: beige polyester/ epoxy

hybrid.

Enclosure classification: IP65

Order as STT250 Table II selection A _ _.



B-B section

Plastic Direct Head Mount Housing

Suitable for lightweight installation in salt air environments and for general purpose or Intrinsically Safe installations.

Maximum temperature = 70° C (158° F) Dimensions shown in Fig. 2.

Housing entry length = 26,5 mm Material: ABS

Sensor entry: 1/2"BSP (equivalent to

1/2"NPT)

Cable/ conduit entry: M20x1.5

Colour: light beige Weight: 0.1kg (0.2 lb) Enclosure classification: IP67

Order as STT250 Table II selection P _ _.

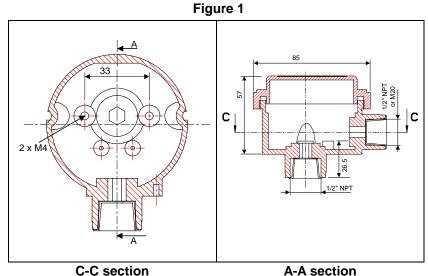


Figure 2

Cast Iron Direct Head Mount Housing

Suitable for Flame-Proof EEx d applications when sensor with flame trap is included in total assembly.

Dimensions shown in Fig. 3. Housing entry length = 41 mm

Material: Cast Iron Sensor entry: 1/2"NPT Cable/ conduit entry: M20x1.5 paint cover : light beige Weight: 2.5kg (5.5 lb) Enclosure classification: IP68 Conforms to the applicable requirements

of NEMA 7 and 9.

Order as STT250 Table II selection B _ _.

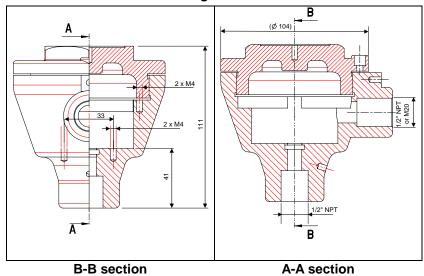


Figure 3

2 EN0I-6032

316 Stainless Steel Direct Head Mount Housing

Suitable for corrosive/ salt spray environments and for general purpose or Intrinsically Safe applications.

Dimensions shown in Fig. 4. Housing entry length = 40 mm

Material: 316SS Sensor entry: 1/2"NPT

Cable/ conduit entry: 1/2"NPT or

M20x1.5

Paint cover : none. Weight : 1.6kg (3.5 lb) Enclosure classification IP65

Order as STT250 Table II selection S _ _.

Flame-Proof version available.

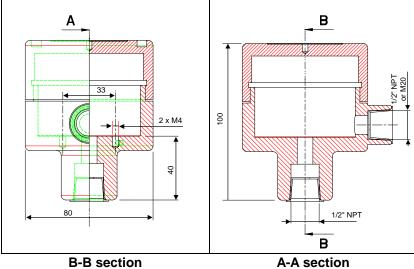


Figure 4

Meters

Honeywell's Series STT250 Temperature Transmitters can be supplied with local or remote indication. An Analogue or Smart meter can be mounted integral to the transmitter inside the field mount housing. Order an integral meter as part of the model number; Table II _ _ M and _ _ S, respectively. Order a remote meter as model RMA300.

The analogue meter is a 4-20mA moving coil type and displays the temperature in 0 to 100% span.

The Smart meter accepts 4-20mA or DE protocol and displays temperature on a LCD in engineering units or 0 to 100% span. The Smart meter displays temperature in 0 to 100% span with the STT25H HART unit. Refer to 34-ST-25-08D for more details.

The remote digital meter reads DE protocol and displays temperature on a LCD in 0 to 100% span. Refer to 34-ST-25-07A for details.

STT250 Dimensions

Aluminium Pipe or Wall (Field) Mount Housing

Suitable for pipe or wall mounting remote from the temperature sensor, for direct sensor head mounting (in North America), for local indication and for Explosion-Proof (FM/ CSA and Cenelec), Intrinsically Safe or general purpose applications.

Dimensions shown in Fig. 5 and 6. Material: Low copper Aluminium alloy Cable/ Conduit entries: 1/2"NPT.

Paint cover: Beige polyester/ epoxy hybrid or beige epoxy painted.

Weight: 1.1kg (2.4 lb)

Enclosure classification: IP65. Conforms to the applicable requirements of NEMA 7 and 9 for FM/ CSA Explosion-Proof

applications.

Order as STT250 Table II selection E ___ or X __, respectively.

316 Stainless Steel Pipe or Wall (Field) Mount Housing

Suitable for corrosive/ salt spray environments and for pipe or wall mounting remote from the temperature sensor, for direct sensor head mounting (in North America), for local indication and for Explosion-Proof (FM/ CSA and Cenelec), Intrinsically Safe or general purpose applications.

Dimensions shown in Fig. 5 and 6.

Material: 316SS

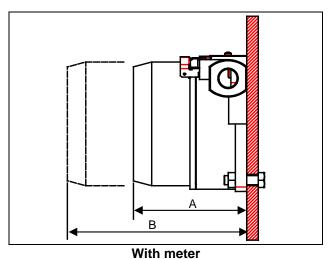
Cable/ Conduit entries: 1/2"NPT. 3/4" NPT or M20 available via an adaptor.

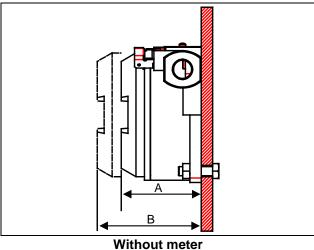
Paint cover : none. Weight : 3.2 kg (6.9 lb) Enclosure classification : IP65

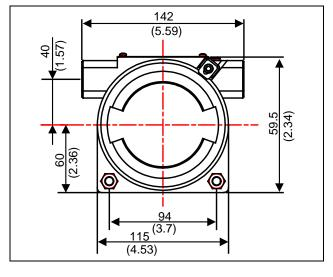
Order as STT250 Table II selection T _ _.

EN0I-6032 3

Dimensions in	Aluminium Field Mount Housing		316 Stainless Steel Field Mount Housing	
Figures 5 and 6	Α	В	Α	В
Without integral meter	70 mm	120.8 mm	95.5 mm	146.3 mm
	2.76 inch	4.76 inch	3.76 inch	5.76 inch
With integral meter	127 mm	210.8 mm	127 mm	210.8 mm
_	5.00 inch	8.30 inch	5.00 inch	8.30 inch







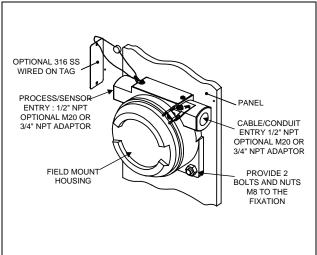
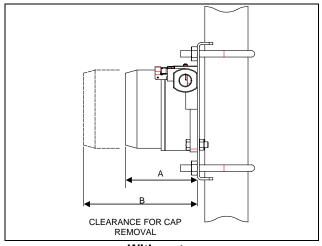
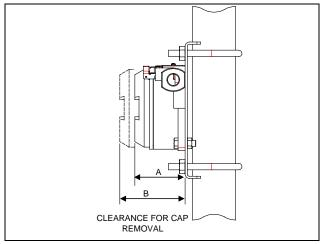


Figure 5 - STT250 Wall Mounting Dimensions

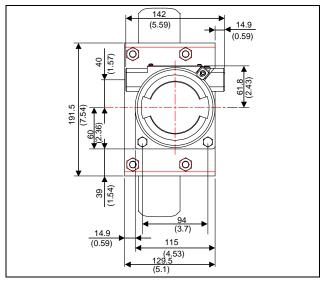
4 EN0I-6032





With meter

Without meter



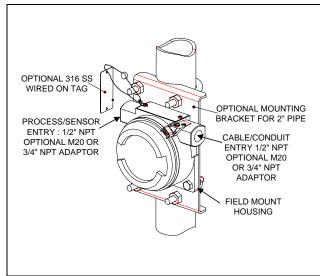
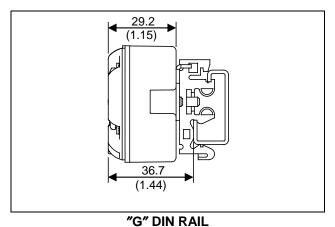
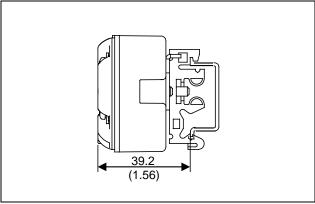


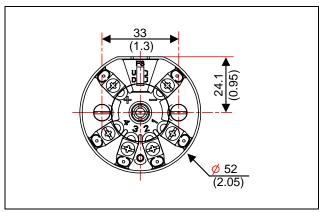
Figure 6 - STT250 Pipe Mounting Dimensions

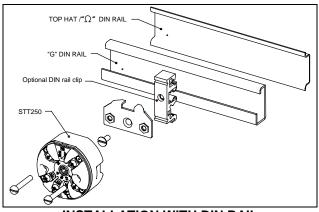




TOP HAT / "Ω" DIN RAIL

EN0I-6032 5






STT250 MODULE

INSTALLATION WITH DIN RAIL

Figure 7 - STT250DIN Rail Mounting Dimensions



Honeywell

Industrial Automation and Control

Helping You Control Your World

Honeywell Inc.

In the U.S.A.: Honeywell Industrial Automation and Control, 16404 North Black Canyon Hwy., Phoenix, AZ 85023, (602) 313-5000

In Europe: Honeywell Pace, 1 Avenue du Bourget, B-1140 Brussels, Belgium, (32-2) 728-211

Honeywell S.A., Zone Industrielle de Longpré, F-80084 Amiens Cédex 2, France, (33-3) 22-54-56-56
In Asia: Honeywell Asia Pacific Inc., N° 19, Toa Payoh, Lorong 8 #06-00, Singapore 1231, 354-6768
In the Mediterranean: Africa & Middle East Region, Honeywell SpA, Via Vittor Pisani 13, 20124 Milano, Italy, (39-2) 67731

The Honeywell Centre, 155 Gordon Baker Rd., North York, Ontario M2H 3N7, 1-800-461-0013 In Latin America: Honeywell Inc., 14505 Commerce Way, Suite 500, Miami Lakes, Florida 33016-1556, (305) 3642300

6 EN0I-6032

Free Manuals Download Website

http://myh66.com

http://usermanuals.us

http://www.somanuals.com

http://www.4manuals.cc

http://www.manual-lib.com

http://www.404manual.com

http://www.luxmanual.com

http://aubethermostatmanual.com

Golf course search by state

http://golfingnear.com

Email search by domain

http://emailbydomain.com

Auto manuals search

http://auto.somanuals.com

TV manuals search

http://tv.somanuals.com